

PIPE TOOLS & VISES SINCE 1896 www.reedmfgco.com















# REED COMPANY CULTURE

The company culture at Reed Manufacturing is built on shared core values – Decent Human Beings with Energy, Determination, Solutions Focus and Service Orientation. Decent Human Beings (DHB) bring integrity, dedication and a positive attitude to REED and the community. Energy and Determination shine through people invested and interested in their work and a high-quality outcome. Solutions focused persons propel REED forward in resolving issues and removing obstacles. Service oriented associates put others ahead of themselves for the collective good.

REED uses these principles to guide all decision-making and action within our organization. We review, reward and recognize REED Associates based on these core values.

# **OUR PURPOSE**

Creating solutions that deliver the essentials of civilization

### **OUR NICHE**

Pipe tool solutions for the professional trades

# **CORE VALUES**



### DECENT HUMAN BEING

Top of the list for REED are DHB people.
Decent Human Beings are honest, ethical, kind, approachable and humbly confident.
They project a positive attitude with integrity, while being dedicated, reliable, trustworthy and respectful.



### **ENERGY**

REED staff have spark and vitality for building an industrious, enterprising and engaging atmosphere, all channeled toward achieving the REED Purpose.



### **DETERMINATION**

REED is busy, and hard-working REED people get things done through grit, tenacity and drive, with thoughtfulness toward others, while achieving high-quality results.



### **SOLUTIONS FOCUS**

REED thrives with creative, inventive team players who are proactive, innovative and discerning to solve problems and reach goals.



# SERVICE ORIENTATION

REED takes care of our whole community, fostering beneficial relationships with associates, customers, vendors and beyond. REED people exhibit courtesy and responsiveness along with a helpful, customer-focused outlook toward all.



# SPECIAL FEATURES

Throughout the catalog, various symbols are used to help the reader identify key points:



**REED Exclusive Tool:** The tool is unique, available only from REED, offers operational cost savings or safety features, and at least one advantage to buying REED.



Why REED: These statements explain why a REED tool is superior to others on the market, and can be used to compare REED products with the competition.



**REED Exclusive Features:** The tool has special features available only from REED. These meaningful features are advantages to buying REED.



**New Tool:** Indicated by the "New" symbol. REED introduced the tool within the last 12 months.



**REED Exclusive Sizes:** The tool is available in certain capacities only from REED. These unique capacities are advantages to buying REED.



**REED Extra Value:** The tool offers extra cost savings over the previous REED version – or the competitions'.



**REED Best Ever:** The tool has been improved over all previous versions. These continuous improvements are advantages to buying REED.



**Truck Freight Required:** These tools require truck freight due to large size or weight.

Note: Some products will be marked **GROSS WEIGHT**, which includes all components plus packaging.



**REED Metric Sizes:** The tool has metric-only sizing. However, REED offers a wide variety of other tools to fit metric pipe since most tools suit a range of sizes.



**REED Video Training:** Numerous tools offer training videos through the REED website or YouTube. Scan the code to view the video on your mobile device.

# FIND A DISTRIBUTOR

Alternatively, contact REED Sales or a REED Regional Manager

To find the nearest REED Distributor, visit WHERE TO BUY on www.reedmfgco.com. Click on FIND A DISTRIBUTOR, enter your zip/postal code and search to identify nearby distributors, or click on SHOP ONLINE DISTRIBUTORS for a list of vetted, stocking distributors that also run online stores.

or Manufacturer's Representative to find a distributor.





PIPE TOOLS & VISES SINCE 1896 **Phone:** 800.666.3691 (US/Canada) or +1 814.452.3691

7:30 am-5:30 pm Eastern Time

**Fax:** +1 814.455.1697

Shipping: 1425 West 8th Street Erie, Pennsylvania 16502 USA

Mailing: P.O. Box 1321 Erie, Pennsylvania 16512 USA

Email: reedsales@reedmfgco.com

Website: www.reedmfgco.com

# REED WARRANTY



REED will repair or replace tools with any defects due to faulty materials or workmanship for one (1) year or five (5) years from the date of purchase, as applicable. This warranty does not cover part failure due to tool abuse, misuse, or damage caused where repairs or modifications have been made or attempted by non REED authorized repair technicians. This warranty applies only to REED tools and does not apply to accessories. This warranty applies exclusively to the original purchaser.

One (1) year warranty: Power units for pneumatic, electric, hydraulic and battery-powered tools have a one year warranty. This includes, but is not limited to REED pumps, universal pipe cutter motors, power drives, power bevel tools, threading machines, cordless batteries and chargers.

Five (5) year warranty: Any REED tool not specified under the one (1) year warranty above is warrantied under the REED five (5) year warranty.

NO PARTY IS AUTHORIZED TO EXTEND ANY OTHER WARRANTY. NO WARRANTY FOR MERCHANTABILITY OR FITNESS FOR A PARTICULAR PURPOSE SHALL APPLY.

No warranty claims will be allowed unless the product in question is received freight prepaid at the REED factory. All warranty claims are limited to repair or replacement, at the option of REED, at no charge to the customer. REED is not liable for any damage of any sort, including incidental and consequential damages. This warranty gives you specific legal rights, and you may also have other rights which vary by state, province or country.

Warranty Effective December 1, 2018

# **CONTENTS**

1 CUTTERS & CUTTER WHEEL	LS	2 PLASTIC PIPE TOOLS				
Quick Release <sup>TM</sup> Tubing Cutters for Metal	9	PEX Crimpers	34			
Tubing Cutters	9	PE Pipe Peeler	34			
Tubing Cutters for Stainless Steel	10	True Peel® PE Prep Tools	35			
Telescoping Tubing Cutters	10	Static Grounding Devices	35			
Mini Tubing Cutters		PE Squeeze Tools - Manual	3			
C Cutters	11	Double Squeeze™ PE Squeeze Tools - Manual	37			
Repair Kits for Tubing Cutters	11	PE Squeeze Tools - Hydraulic, Mid-Duty	3			
2" Pipe Cutters	11	Bear Hug™ PE Squeeze Tool - Hydraulic, Heavy-Duty	38			
2" Pipe Cutters with Guides	12	Guillotine Pipe Cutters	39			
Deburring Tools - Inner/Outer	12	Universal Pipe Cutters for PE				
Deburring Tools	12	PLAS In-Line Rotary Pipe Cutters				
Soil Pipe Cutters	13	PLAS Hand-Over-Hand Rotary Pipe Cutters	40			
Universal Pipe Cutters	14	Plastic Pipe Joiners for Solvent Cement Connections				
Universal Pipe Cutter Blades	15	Plastic Pipe Joiners for Gasketed Pipe				
Filter-Regulator-Lubricator	15	·				
Saw It® Pneumatic Reciprocating Saw	16	3 WATER SERVICES TOOLS				
Power Hack Saw Blades		Feed Tap™ Drilling Machine	43			
Hinged Pipe Cutters	17	Drilling Machines				
Hinged Pipe Cutters with Helper Handles	17	Direct Tapping Machine				
Low Clearance Rotary Pipe Cutters		Combination Drilling/Tapping Machines				
Rotary Pipe Cutters		PVC/PE Drilling Machines				
Pipe Descalers	19	Power Units for Tapping/Drilling				
Pipe Reamer	19	Manhole Hooks				
Cutter Wheels	20-23	Fiberglass Probe Rod	48			
		Cordless Power Drive for Tapping & Valve Exercising				
2 PLASTIC PIPE TOOLS		Valve Operator				
Quick Release™ Tubing Cutters for Plastic	27	Utility Clutch	50			
Scissor Shears	27	Valve & Curb Keys	5			
Ratchet Shears	28	Ratcheting Valve Keys	5			
Plastic Pipe Saws	28	Meter Box & Curb Box Lid Keys				
Internal Pipe Cutters	29	Corporation Stop Key Sockets				
Plastic Pipe Joint Kits	29	Torpedo Level for Waterworks				
DEB4 Deburr/Chamfer Tool	30	Flare Tools for PE Water Service Lines				
Cone Chamfer Tool - Drill Powered/Manual		PE Water Service Shut-off Tool				
Cone Deburring Tool		Standing Shut-off Tool	5			
DEB1 Series Deburring Tools	31	Hammer Flaring Tools for Copper Tubing	54			
DEB1 Series Deburring Tools - Drill Powered		Rerounding Tools				
Clean Ream Extreme® Plastic Pipe Fitting Reamers		Brass Hammer				
Clean Ream Plus® Plastic Pipe Fitting Reamers		Copper Shut-off Tools				
Bevel Boss® Cordless Pipe Bevelers		Round It® Straightener/Rerounder				
Pipe Bevelers		Pump Stick® Cordless Water Transfer Pump				
Chamfer Tools - Drill Powered		Meter Pit Pump				
		т				

### 4 THREADERS & DIES R12+ Dropheads.......58 R12+ Segmental Dies......58 R12+ Threader Sets......58 Enclosed Ratchet Threader Sets......60 Threadguard Cutting Oil ......61 Power Drive GFI......63 5 TEST PUMPS & GROOVERS Drill Powered Hydrostatic Test Pumps ......65 Hydrostatic Test Pump ......65 6 VISES Field Pipe Vise.....71 Yoke Pipe Vises......71 Utility Workshop Vises ......71 Brass Vise Jaw Caps......72

### WRENCHES & SOCKETS

Pipe Wrenches - Heavy-Duty	74
Chain Wrenches - Heavy-Duty	74
Aluminum Pipe Wrenches - Heavy-Duty	75
Strap Wrenches	75
Adjustable Wrenches	76
Comfort Grip - Adjustable Wrenches	76
Torque Wrenches for Cast Iron Soil Pipe	77
Square Drive Ratchet Wrenches	77
Thru-Bolt™ Utility Socket Sets	78
Extended Sockets	79
Thru-Bolt™ 4-in-1 Ratchet Wrenches	79
Thru-Bolt™ 2-in-1 Adjustable Ratchet Wrenches	80
Thru-Bolt™ 2-in-1 Dual Socket Wrenches	80
Basin Wrench	81
One Hand Wrenches	81
Comfort Grip - One Hand Wrench	81
Operator's Wrench	82
Valve Packing Wrenches	82
Valve Wheel Wrenches	82
Smooth Jaw Wrenches	83
Hydrant Wrenches	83
Ratcheting Hydrant Wrench	83

### 8 GENERAL PIPE WORKING TOOLS

Pump Stick® Cordless Water Transfer Pump	86
Mechanical Hot Tapping Machines	87
Tubing Benders	87
Stud Punch	8
Multi-Purpose Pipe Joiner	88
Torpedo Levels	8
Hack Saw & Blades	89
Water Pump Pliers	89
Positive Grip Pliers	89
Threaded Rod Cutters	90





# Quick Release<sup>™</sup> Tubing Cutters for Metal

### **FEATURES**

- Quick Release<sup>TM</sup> is a REED invention and still the industry standard for metal tubing cutters.
- Features include Quick Release<sup>TM</sup>, quick advance, and manual advance, along with the ball detent wheel pin.
- Cuts aluminum, brass, copper, and steel tubing with standard wheel.
- Quick Release<sup>TM</sup> knob on sliding bar allows fast tool placement or removal.
- Simple cutter wheel change permits cutter use on a wide variety of pipe/tubing types.
- Built-in reamer in the knob on TC1Q, TC1.6Q, TC2Q.

Catalog	Item	Capac	Cutter	We	ight	
No.	Code	in-nom. actual O.D. mm		Wheel	lbs	kg
TC1Q	03410	1/8 - 1 <sup>5</sup> /16	3 - 33	0	0.6	0.3
TC1.6Q	03416	1/4 - 1 5/8	6 - 42	0	0.95	0.4
TC2Q	03420	<sup>1</sup> / <sub>4</sub> - 2 <sup>5</sup> / <sub>8</sub>	6 - 67	0	1.95	0.9
TC3Q	03430	3/8 - 3 1/2	10 - 90	30-40	2.5	1.1
TC3Q2558	03439	3/8 - 3 1/2	10 - 90	R2558	2.5	1.1
TC4Q	03440	1 <sup>7</sup> /8 - 4 <sup>1</sup> /2	48 - 114	30-40	2.8	1.3
TC5Q2558	03459	2 1/2 - 5	63 - 125	R2558	3.0	1.4
TC6Q	03460	4 - 6 <sup>5</sup> /8	102 - 168	30-40	3.9	1.8
TC6Q2558	03469	4 - 6 <sup>5</sup> /8	102 - 168	R2558	3.9	1.8
TC8Q	04158	6 <sup>1</sup> /4 - 10	159 - 254	30-40	8.0	3.6

Quick Release™ Tubing Cutters for Plastic - p. 27





# **Tubing Cutters**

### **FEATURES**

- Large grip knob for hand comfort during use.
- Internal reamer in T10 and T15 grip knob for operator convenience.
- For lighter weight, T20 features aluminum construction.


Catalog	Item	Pipe C	apacity	Cutter	We	ight
No.	Code	in-nom.	actual O.D. mm	Wheel	lbs	kg
T10	03483	1/8 - 1	3 - 25	0*	0.9	0.4
T15	03485	<sup>3</sup> / <sub>16</sub> - 1 <sup>1</sup> / <sub>4</sub>	4 - 32	0*	1.3	0.6
T20 * *	03487	5/8 - 2 1/8	15 - 54	0*	1.3	0.6

\*Ships with "O" wheel for copper. To cut plastic pipe, check the cutter wheel chart.

\*\*Approved for use at AWWA Tapping Contest









# **Tubing Cutters for Stainless Steel**

#### **FEATURES**

- Specialized steel cutter wheels are designed for toughness and heat dissipation.
- Ergonomic grip knob on T10SS, T15SS and T20SS cutters.
- Long cutter wheel life as cutter wheels are built for stainless steel.
- Telescoping TC 11 SS is a great choice for tight spaces.

Catalog Item		Pipe Cap	Cutter	We	ight	
No.	Code	in-nom.	actual O.D. mm	Wheel	lbs	kg
TIOSS	03476	1/8 - 1	3 - 25	OSS	0.9	0.4
T15SS	03477	3/ <sub>16</sub> - 1 <sup>1</sup> / <sub>4</sub>	4 - 32	OSS	1.4	0.6
T20SS	03479	5/8 - 2 1/8	15 - 54	OSS	1.5	0.7
TC11SS *	03481	1/8 - 1 1/8	3 - 28	75046	0.7	0.3

<sup>\*</sup>Includes spare cutter wheel.



Only REED offers such a wide variety of professional-quality cutters with wheels for stainless installed. No more extra cost and hassle of early replacement of the first wheel!

# **Telescoping Tubing Cutters**

### **FEATURES**

Spare Cutter Wheel

Storage

Fold-Out Reamer Cutter Wheel Storage

TC11

- Easy action, fold-out reamer, grooved rollers, and spare cutting wheel.
- Telescoping cutter design is a great choice for tight spaces.
- Enclosed feed screw keeps cutter at a consistent size throughout the cut.

Catalog	Item	Pipe Ca	apacity	Cutter	We	ight
No.	Code	actual O.D in.	actual O.D. mm	Wheel**	lbs	kg
TC14	03475	1/4 - 1 3/8	6 - 35	73505	1.1	0.5
TC11	03480	1/8 - 1 1/8	3 - 28	75015	0.7	0.3

<sup>\*\*</sup>Standard wheel listed. Order heavy-duty wheel separately per the cutter wheel chart.

# **Mini Tubing Cutters**

### **FEATURES**

- For use in extremely tight places.
- Smooth, rounded body contour for comfortable grip.

Catalog No.	Item	Pipe Capacity		Cutter	Cutter	Weight		
	Code	actual O.D in.	actual O.D. mm	Wheel	Swing	lbs	kg	
△ MC1	03470	1/8 - 5/8	3 - 15	32633	1 <sup>1</sup> /4"	0.2	0.1	
<sup>∆</sup> MC2	03490	<sup>1</sup> /8 - <sup>15</sup> /16	3 - 24	345T	1 <sup>11</sup> /16"	0.3	0.1	
<sup>△</sup> MC2GRIP	03493	<sup>1</sup> /8 - <sup>15</sup> /16	3 - 24	345T	1 <sup>11</sup> /16"	0.4	0.2	
△ MC3	03495	1/8 - 1 1/8	3 - 28	73505	17/8"	0.4	0.2	



Large, high-torque knobs on the MC2GRIP and MC3 provide easy feeding. MC1 needs only 1 1/4" radial clearance, featuring the smallest cutting diameter in the industry.





MC2GRIP

MC3

TC14 Grooved Roller

Reamer Out

### **C** Cutters

### **FEATURES**

- Compact c-shape means no handle swing space is required.
- Easy-to-grip cutter easily snaps on to copper tubing for a quick, clean cut.
- Spring-loaded cutter self-feeds on K, L and M copper and CTS CPVC.
- Consistent pressure is maintained as the tool is turned manually around the tubing.

Catalog	Item	Pipe	Capacity	8 P 4	Weight		
No.	Code	in-nom.	actual O.D. mm	Application	lbs	kg	
TCK3SL	03402	1/2, 3/4, 1	15.9, 22.2, 28.6	Copper, CPVC	1.9	0.9	
TC5075SLR	03403	1/2 - 3/4	15 - 22	Copper, CPVC	0.35	0.16	
TCK50SLR	03412	1/2	15.9	Copper, CPVC	0.4	0.17	
TCK75SLR	03413	3/4	22.2	Copper, CPVC	0.5	0.22	
TCK1SLR	03414	1	28.6	Copper, CPVC	0.42	0.19	







# **Repair Kits for Tubing Cutters**

### **FEATURES**

- · Great choice for distributor repair counters or contractor maintenance departments.
- Get contractors back to work with these common spare parts for tubing cutters and shears.

Catalog	Item	We	ight
No.	Code	lbs	kg
1-2 PARTS	03009	0.13	0.1
3-4-6 PARTS	03010	0.21	0.1
RPRKIT	03011	5.5	2.5
T10-T15-T20 PARTS	03014	0.19	0.1







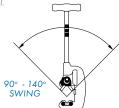
# 2" Pipe Cutters

### **FEATURES**

- · Cutters with thin profile, sharp REED cutter wheels allow shorter handles for work in smaller spaces.
- Wide rollers help create square cuts.
- · Leaves no burr, which is great for threading jobs.

Catalog Item Cap		acity	Cutter	Le	ngth	We	ight	
No.	Code	in-nom.	actual O.D. mm	Wheel	in	mm	lbs	kg
2-1*	03320	1/8 - 2	10 - 63	2RBS	15.8	400	6.9	3.1
2-3 *	03305	1/8 - 2	10 - 63	2RBS	15.8	400	6.8	3.1
2-4*	03335	1/2 - 2	21 - 63	2RBS	14.3	362	6.8	3.1

\*Ships with 2RBS wheel for steel/stainless steel. 2RBHD heavy-duty wheels available for steel and stainless steel.





REED's wheel pin design is unique. Quick wheel or roller change as the ring on the top of the wheel pin makes it convenient to find, center and fully insert the pin.





Diameter

Deburring

End

DEB200

DEB3

Internal

Diameter

Deburring

End

**DEBO** 

# 2" Pipe Cutters with Guides

### **FEATURES**

- Spring-tensioned guide bars square the cutter to the pipe.
- Guides also help remove scale and grit from the pipe.
- Four cutter wheels yield quick cuts.
- Designed for a square cut since the bars hold the cutter square to the pipe during the cutting process.
- Cutters work on steel, stainless steel, galvanized steel or cast iron pipe, depending on the installed cutter wheels.

Catalog No.	ltem	Сар	acity	Cutter	Ler	ıgth	We	ight
	Code	in-nom.	actual O.D. mm	Wheel	in	mm	lbs	kg
2-4WG*	03338	1/2 - 2	21 - 63	2RBS	14.3	362	7.2	3.3

<sup>\*</sup>Ships with 2RBS wheel for steel/stainless steel.

2RBHD heavy-duty wheels available for steel and stainless steel.

CUTTER WHEELS p. 20 - 23

# **Deburring Tools - Inner/Outer**

### **FEATURES**

- Deburr inner and outer diameters with one tool.
- Knurled hand grip keeps tool secure in operator's hand.
- Used for water service lines, copper pipe installations, plumbing lines, radiant heating and gas lines.

Catalog No.	Item	Capacit	Weight		
	Code	in-nom.	actual O.D. mm	lbs	kg
DEB200	04431	<sup>3</sup> / <sub>8</sub> - 2 CTS I.D./O.D. <sup>3</sup> / <sub>8</sub> - 1 <sup>1</sup> / <sub>2</sub> IPS I.D./O.D.	10 - 54 I.D./O.D.	1.1	0.5





DEB200 internal use

DEB200 external use

# **Deburring Tools**

- Long-lasting, hardened tool steel deburring blade.
- Pocket-sized models are easy to carry.
- Tools deburr aluminum, copper and steel tubing.

Catalog	Item	Item Pipe Capacity		ight
No.	Code	in-nom.	lbs	kg
DEB0	04434	unlimited	0.1	0.05
DEB3*	04437	unlimited	0.1	0.05
1 -				

<sup>\*</sup>Reamer replacement blade #94437 fits DEB3, TC1.6Q and TC14 cutters.



# **Soil Pipe Cutters**

### **FEATURES**

- Great for gray water applications.
- Soil Pipe Cutters apply chain pressure to snap the pipe.
- REED innovations have improved upon the original design.
- Captured screw in SC49 assures proper alignment.

### **RATCHETING**

Catalog	Item	_	Capacity		Length		Weight	
No.	Code	Туре	in-nom.	actual O.D. mm	in	mm	lbs	kg
<sup>△</sup> SC49-6 *	08049	Ratchet	1 <sup>1</sup> /2 - 6	38 - 160	26	660	17.6	8.0
△ SC49-8 *	08050	Ratchet	1 <sup>1</sup> / <sub>2</sub> - 8	38 - 212	26	660	19.4	8.8
<sup>∆</sup> SC49-10 *	08051	Ratchet	1 1/2 - 10	38 - 268	26	660	21.2	9.6
△ SC49-12 *	08052	Ratchet	11/2 - 12	38 - 317	26	660	23.0	10.5
△ SC49-15 *	08053	Ratchet	1 <sup>1</sup> / <sub>2</sub> - 15	38 - 403	26	660	24.8	11.3

<sup>\*1/2&</sup>quot; Male Ratchet Wrench (#40208) included with SC49 cutters

### **SINGLE STROKE**

Catalog	Item	Item Type Code	Capacity		Length		Weight	
No.			in-nom.	actual O.D. mm	in	mm	lbs	kg
△ SC59-6	08059	Single Stroke	1 <sup>1</sup> /2 - 6	38 - 160	43	1,092	23.8	10.8
△ SC59-8	08060	Single Stroke	1 <sup>1</sup> /2 - 8	38 - 212	43	1,092	25.6	11.6
△ SC59-10	08061	Single Stroke	1 <sup>1</sup> /2 - 10	38 - 268	43	1,092	27.4	12.5
△ SC59-12	08062	Single Stroke	1 1/2 - 12	38 - 317	43	1,092	29.2	13.3
△ SC59-15	08063	Single Stroke	1 <sup>1</sup> /2 - 15	38 - 403	43	1,092	31.0	14.1

Maximum Pipe Capacities (determined by maximum pressure applied):
Extra heavy cast iron soil pipe 2 - 4" (62 - 125 mm)
Service weight cast iron soil pipe 2 - 8" (62 - 212 mm)
Concrete pipe
No-Hub® cast iron soil pipe11/2 - 8" (38 - 212 mm)
Clay pipe 2 - 15" (62 - 403 mm)

Extension chains available to increase capacity of smaller cutters.

### **ACCESSORIES**

Catalog No.	Item Code	Description	
SCEXT	40336	10" Chain Extension with 8 Pitches at 1.25" per	Pitch
TW516	02298	5/16" Torque Wrench	
TW38	02300	3/8" Torque Wrench	THE STATE OF THE S
SCFR	40208	<sup>1</sup> /2" Male Square Drive Wrench	The same






1/2" Ratchet Wrench ships with all SC49 Cutters.

SCFR Wrench

Captured









# **Universal Pipe Cutters**

### **FEATURES**

- Able to cut 6" 48" nominal diameter (150-1300 mm actual O.D.) ductile iron, cast iron, clay, concrete, steel, PVC or PE pipe.
- Cut large diameter pipe in a controlled way, with pneumatic power.
- Basic unit can be adapted to a variety of uses, depending on blade selected.

Catalog	Item	Pipe C	apacity	Gross W	eight**
No.	Code	in-nom.	actual O.D. mm	lbs	kg
△ UPC636A*	07510	6 - 36	150 - 1000	131	59.5
△ UPC648A*	07511	6 - 48	150 - 1300	138	62.7
<sup>△</sup> UPC616A*	07512	6 - 16	150 - 450	89	40.5
△ UPC836APE *	07517 **	8 - 36	200 - 1000	101	45.9
△ UPC848APE*	07518 **	8 - 48	200 - 1300	106	48.2



\*Model ships freight.

\*\*UPC836APE, UPC848APE come with two blades. Full details on p. 39 Pipe Descalers p. 19

### MUST ORDER REQUIRED BLADES SEPARATELY.

Universal Pipe Cutter Motor Specifications:					
Air Flow Required	50 cu. ft./min (1.4 cu. m/min.)				
Pressure	90 PSI Maximum (6 BAR)				
Horsepower Generated	1.7 HP				
Maximum RPM	3675				
Shut-Off	<sup>3</sup> /4" Ball Valve				
Air Supply Fittings	<sup>3</sup> /4" Dixon "Air King" Coupling				

### **ACCESSORIES**

Catalog No.	Item Code	Description
UPHKS	40156	Hex Key Set
UPNUT	97543	Arbor Locknut
UPRELPN	97545	Release Pins
UPHOOK	97546	Chain Hooks
UPCLA	97561	Long Arbor
UPHOSE	97581	Water Tank Hose System
△ UPOIL	UPOIL 97583 Air Line Oil, 16 oz. bottle	
<b>UPFGRSGUN</b>	97587	Grease Gun
UPGREASE	97588	Gear Grease, 2 oz.
UPWEDGE	97589	Wedges
UPWRENCH	97590	Arbor Wrench
UPDRESS	97595	Diamond Blade Sharpening Stone
AFRK	47506	Air Filter Rebuild Kit
△ UPWTRTK	40159	Water Tank with Cart, 6 gallon
UPCBG	07509	Blade Guard Assembly - up to 8" Diameter Blade
UPCBGA	97559	Blade Guard Assembly - up to 7.25" Diameter Blade

### **SERVICE**

UPC motor reconditioning/refurbishing is available. Complete UPC cutters can also be reconditioned/refurbished. BEFÖRE shipping items, contact REED.



REED UPC is lightweight; cuts fast; requires only 12" (300 mm) clearance around the pipe; provides a square cut virtually every time; and can be operated underwater. It is by far the safest, easiest and fastest power cutter to setup, operate and maintain, which nets a low operating cost.





# **Universal Pipe Cutter Blades**

#### **FEATURES**

• Choose the best blade for the application.

Catalog	Item	Description	Pipe	Diameter	Application	
No.	Code	Description	in	mm	Application	
UPCARB4	97510	4" Blade cuts up to <sup>23</sup> / <sub>32</sub> " (18.3 mm) wall thickness	6	150	PVC	
△ UPCBPVC	97511	PVC Bevel Cutter Accessory	6 - 48	150 - 1300	PVC	
UPCARB6	97514	6" Blade cuts up to 1 <sup>23</sup> /32" (43.7 mm) wall thickness	8 - 48	200 - 1300	PVC	
△ UPCSTEEL4	97519	Carbide-tipped 4" Blade cuts up to <sup>1</sup> /2" (12.7 mm) STEEL wall thickness	6 - 8	150 - 200	Steel	
- OFCSTELL4	77317	Carbide-tipped 4" Blade cuts up to 23/32" (18.3 mm) PE wall thickness	6 - 8	150 - 200	PE	
△ UPCSTEEL6	97520	Carbide-tipped 6" Blade cuts up to <sup>1</sup> /2" (12.7 mm) STEEL wall thickness	8 - 48	200 - 1300	Steel	
		Carbide-tipped 6" Blade cuts up to 1 23/32" (43.7 mm) PE wall thickness	8 - 48	200 - 1300	PE	
△ UPCPE8	97521	8" Blade cuts up to 2 <sup>23</sup> / <sub>32</sub> " (69 mm) wall thickness.	26 - 48	660 - 1300	PE	
UPCDIA4	97529	4" UPC Blade, Diamond Grit Edge, cuts up to <sup>23</sup> / <sub>32</sub> " (18.3 mm) wall thickness	6 - 8	150 - 200	Cast Iron, Pit Cast, Ductile, Iron, Clay, Concrete	
UPCDIA6	97525	6" UPC Blade, Diamond Grit Edge, cuts up to 1 <sup>23</sup> / <sub>32</sub> " (43.7 mm) wall thickness	8 - 48	200 - 1300	Cast Iron, Pit Cast, Ductile, Iron, Clay, Concrete	



**UPCSTEEL6** 

CAUTION: When cutting steel, ductile iron or cast iron, the UPC can produce sparks. When cutting steel pipe with the steel "DIA" blades, sparks are expected. Because of the sparks, the UPC cannot be used for cold cuts. When cutting PE, the UPC may cause a build-up of static electricity. Do not use the UPC saw in-line on potentially explosive or otherwise dangerous situations. The line must be verified as completely purged of any flammable vapor or liquid.





# **Filter-Regulator-Lubricator**

### **FEATURES**

- Maximize tool efficiency by using clean air.
- Protect pneumatic motors from contamination by using an FRL.
- Failure to use an FRL may result in premature motor failure and will negate warranty.

Catalog	Item	Wei	ght
Catalog No.	Code	lbs	kg
FRL	97591	12.5	5.7



# REED REGISTERED & TRADEMARKED

Bear Hug™ Bevel Boss® Clean Cut® Clean Ream Extreme® Clean Ream Plus® Cutter Wheel Headquarters™ Double Deep™ Double Squeeze™

Feed Tap™ Pump Stick® Quality First® Quick Release™ Round It® Saw It® Thru-Bolt™ True Peel®



SAWITSD2

07620

# **Saw It® Pneumatic Reciprocating Saw**

#### **FEATURES**

- Saw It® pneumatic reciprocating saw is a good choice for cutting plastic and steel pipe in hard-to-reach places.
- Safety deadman switch for instant off when throttle is released.
- Pneumatic (air) motor eliminates electric shock hazard.
- No fumes like gas powered cut-off saws.
- Site preparation requires less excavation than other tools.
- · Continues to function underwater, in severe in-ditch environments, unlike electric or gas powered tools.
- Saw It® Vise and Saw It® Blade Guides should be added for extra stability.
- Power Hack Saw Blades sold separately.

Pipe Diameter		Maximum	Air	Wei	eight	
in-nom.	actual O.D. mm	Power	Consumption	lbs	kg	
up to 24" max.	up to 610 max.	2.0 HP, 1.5 kW	40 cfm @ 90 psi (18.9 l/s @ 6.2 BAR)	21.5	9.8	

### **SAW IT® BLADE GUIDES**

Catalog No.	Item Code	Fits	Capacity
SAWITBG21	04602	21" Long Blades	Up to 12" Pipe
SAWITBG30	04603	30" Long Blades	Up to 20" Pipe

### **SAW IT® VISE**

Catalog	Item	Ca	pacity*	Wei	ght
No.	Code	ode in-nom. actua		lbs	kg
SAWITVISE	04600	4 - 12	102 - 305	14.0	6.4

<sup>\*</sup>Capacity is dependent on blade and chain extensions.

### **SAW IT® VISE CHAIN EXTENSIONS**

Catalog	Item	Description	Len	gth
No.	No. Code Description	in	mm	
CHEXT6	40628	Adds 6" diameter increment	19.375	492
CHEXT12	40629	Adds 12" diameter increment	42	1067

# **Power Hack Saw Blades**

### **FEATURES**

- Cut copper, steel, stainless steel, aluminum, and harder plastics like PVC and ABS.
- Blades from 8" 30" long available.
- Wavy set teeth provide clearance for the blade to pass through the cut.

Catalog	Item	Length/Widt	h/Thickness	Teeth
No.	Code	in-nom.	mm	Per Inch
Z814	04478	8 x 1 <sup>3</sup> /8 x 0.062	200 x 35 x 1.6	14
Z1014	04479	10 x 1 <sup>3</sup> / <sub>8</sub> x 0.062	250 x 35 x 1.6	14
Z1214	04494	12 x 1 <sup>3</sup> /8 x 0.062	300 x 35 x 1.6	14
Z1614	04495	16 x 1 <sup>3</sup> /8 x 0.062	400 x 35 x 1.6	14
Z2114	04496	21 x 1 <sup>3</sup> / <sub>8</sub> x 0.062	533 x 35 x 1.6	14
Z2414	04497	24 x 1 <sup>3</sup> /8 x 0.062	600 x 35 x 1.6	14
Z3014	04498	30 x 1 <sup>3</sup> /8 x 0.062	760 x 35 x 1.6	14
Z1608	04499	16 x 1 <sup>3</sup> /8 x 0.062	400 x 35 x 1.6	8
Z2108	04597	21 x 1 <sup>3</sup> /8 x 0.062	533 x 35 x 1.6	8

# WHY REED?

**SAWITVISE** 

WHY REED? This saw is safer and cuts straighter than a gas-powered chop saw. The Saw It<sup>®</sup> Vise allows the saw to

pivot straight into the pipe, giving the operator better control over the cut. Used together, this saw is EASY

Z1614

to handle.

Great for tight clearance work on process piping

Extra blade depth (1 <sup>3</sup>/8") and the Matrix HSS cutting edge guarantee superior performance. The bimetal construction reduces the tendency of solid HSS blades to shatter.



Z1214

NOTE: Blade length should be at least 6" more than the O.D. of the pipe 14 TPI (teeth per inch) work best on at least 1/8" wall thickness. 8 TPI work best on walls at least 3/16" thick. Choose 8 teeth per inch for softer materials like plastic.

# **Hinged Pipe Cutters**

### **FEATURES**

- · Pipe cutter with hinge is a REED invention that needs only 4" (102 mm) of clearance around pipe.
- Efficient handle swing of only 90° to 110°.
- Opens with hinge to place 4-wheel cutter around the pipe.
- Can be used anywhere in the ditch, underwater, overhead, in racks of pipe!

Catalog	Item	Pipe Ca	pacity	Length		We	ight
No.	Code	in-nom.	actual O.D. mm	in	mm	lbs	kg
H21/2S*	03110	1 - 2 <sup>1</sup> / <sub>2</sub>	32 - 76	17	419	7.2	3.3
H21/2I*	03112	1 - 2 1/2	32 - 76	17	419	7.2	3.3
H21/2X*	03114	1 - 2 <sup>1</sup> /2	32 - 76	17	419	7.2	3.3
△ H4S	03120	2 - 4	60 - 125	22	559	12.8	5.8
∆ H4I	03122	2 - 4	60 - 125	22	559	12.8	5.8
△ H4X	03124	2 - 4	60 - 125	22	559	12.8	5.8
△ H6S * *	03130	4 - 6	114 - 182	28	<i>7</i> 11	19.4	8.8
△ H6I	03132	4 - 6	114 - 182	28	711	19.4	8.8
△ H6X	03134	4 - 6	114 - 182	28	<i>7</i> 11	19.4	8.8
△ H8S**	03140	6 - 8	168 - 240	32	813	24.4	11.1
∆ H8I	03142	6 - 8	168 - 240	32	813	24.4	11.1
△ H8X	03144	6 - 8	168 - 240	32	813	24.4	11.1
△ H8XX	03146	6 - 8	168 - 240	32	813	24.4	11.1
△ H12S	03150	8 - 12	219 - 356	34	864	34.9	15.9
△ H12I	03152	8 - 12	219 - 356	34	864	34.9	15.9
△ H12X	03154	8 - 12	219 - 356	34	864	34.9	15.9
△ H12XX	03156	8 - 12	219 - 356	34	864	34.9	15.9

### \*EXCLUSIVE SIZE

S Models for steel/stainless steel / I Models for cast/ductile iron X Models for Sch. 80 steel / XX Models for Sch. 100 steel



# **Hinged Pipe Cutters** with Helper Handles

### **FEATURES**

- Manual cutter, with hinge opening, fits around pipe securely and uses four cutter wheels.
- "Helper handle" allows two people to make a team effort for bigger, tougher cuts.
- Efficient handle swing of only 90° to 110°.

Catalog	Item	Pipe Capacity		Assembl	ed Length	Weight		
No.	Code	in-nom.	actual O.D. mm	in	mm	lbs	kg	
△ H6SHH	03138	4 - 6	114 - 182	51	1295	21.8	9.9	
△ H8SHH	03148	6 - 8	168 - 240	58	1473	23.6	10.7	
△ H12SHH	03158	8 - 12	219 - 356	63	1600	36.5	16.6	
△ H6XHH	03139	4 - 6	114 - 182	51	1295	21.8	9.9	
△ H8XHH	03147	6 - 8	168 - 240	58	1473	23.6	10.7	
△ H12XHH	03157	8 - 12	219 - 356	63	1600	36.5	16.6	
△ H8XXHH	03149	6 - 8	168 - 240	58	1473	23.6	10.7	
△ H12XXHH	03159	8 - 12	219 - 356	63	1600	36.5	16.6	

S Models for steel/stainless steel / X Models for Sch. 80 steel / XX Models for Sch. 100 steel















H6S with HS6 cutter wheel can be used to cut 4" - 6" copper, Type K & L. H8S with HS8-12 cutter wheel can be used to cut 6" - 8" copper, Type K & L.



# **Low Clearance Rotary Pipe Cutters**

### **FEATURES**

- Low profile design requires only 5 inch (127 mm) clearance.
- Four cutter wheel design is excellent for cold cuts.
- Pipe snaps off squarely once the operator completes the cut.

		Leng	Length/Width/Thickness			igth	Weight	
Catalog No.	Item Code	Steel in-nom.	Cast & Ductile Iron in-nom.	actual O.D. mm	in	mm	lbs	kg
LCRC4X	03304	2 - 4	-	60 - 125	19	483	12.3	5.6
LCRC4I	03306	-	2 - 4	60 - 125	19	483	12.3	5.6
LCRC4S	03307	2 - 4	-	60 - 125	19	483	12.3	5.6
△ LCRC8I	03308	-	6 - 8	159 - 246	58	1473	42.6	19.4
△ LCRC8S	03309	6 - 8	-	159 - 246	58	1473	42.6	19.4
△ LCRC8X	03311	6 - 8	-	159 - 246	58	1473	42.6	19.4
△ LCRC12I	03312	-	10 - 12	266 - 358	61	1549	50	22.7
△ LCRC12S	03313	10 - 14	-	266 - 358	61	1549	50	22.7
△ LCRC12X	03314	10 - 14	-	266 - 358	61	1549	50	22.7
△ LCRC16I	03316	-	14 - 16	368 - 462	66	1664	60	27.3
△ LCRC16S	03317	16 - 18	-	368 - 462	66	1664	60	27.3
△ LCRC16X	03318	16 - 18	-	368 - 462	66	1664	60	27.3

S Models for steel/stainless steel I Models for cast/ductile iron X Models for Sch. 80 steel XX Models for Sch. 100 steel





# WHY REED?

45° or 60° between

Rotary Pipe Cutters are a REED invention! Cut pipe safely, easily, quickly and at a low cost. Provide a square cut and can be used in close quarters anywhere – in the ditch, underwater, in noise-free zones, overhead, in racks of pipes, etc. With proper care and new cutter wheels, Rotary Pipe Cutters last for decades.





RC42S in use



# **Rotary Pipe Cutters**

### **FEATURES**

- Pipe snaps off squarely once the operator completes the cut.
- Four-wheel cutters are excellent for cold cuts.
- Designed to cut large diameter pipe.

			th/Width/Thi	ckness Clearanc			Ler	ıgth	Weight	
Catalog No.	Item Code	Steel in-nom.	Cast & Ductile Iron in-nom.	actual O.D. mm	in	mm	in	mm	lbs	kg
RC20S*	03240	20 - 22	-	476 - 572	8	204	106	2680	89	40.5
RC201*	03242	-	18 - 20	476 - 572	8	204	106	2680	89	40.5
RC24S*	03250	24 - 26	-	584 - 660	8	204	111	2807	107	48.6
RC24I*	03252	-	22 - 24	584 - 660	8	204	111	2807	107	48.6
△ RC30S*	03260	28 - 34	-	698 - 864	11.8	300	96	2438	283	128.6
△ RC30I*	03262	-	30	698 - 864	11.8	300	96	2438	283	128.6
△ RC36I*	03263	-	30	813 - 915	11.8	300	96	2438	295	134.1
△ RC36S*	03264	32 - 36	-	813 - 915	11.8	300	96	2438	295	134.1
△ RC42S *	03265	40 - 42	-	1016 - 1067	10.5	267	108	2743	325	147.7
RC20X*	03270	20 - 22	-	476 - 572	8	204	106	2680	89	40.5
RC24X*	03271	24 - 26	-	584 - 660	8	204	111	2807	107	48.6
△ RC30X*	03272	28 - 34	-	698 - 864	11.8	300	96	2438	283	128.6
△ RC36X*	03273	32 - 36	-	813 - 915	11.8	300	96	2438	295	134.1
△ RC42X*	03274	40 - 42	-	1016 - 1067	10.5	267	108	2743	325	147.7

S Models for steel/stainless steel I Models for cast and ductile iron

X Models equipped with RCX cutter wheels and special RC8-30XR outboard rollers. Larger blade exposure (0.800" / 20.3 mm) of RCX cutter wheels penetrates thick pipe walls of steel, heavy wall steel and stainless steel.

Wheels for same size cutters are interchangeable. Recommend only REED cutter wheels be used.



\*Model ships freight.





# **Pipe Descalers**

### **FEATURES**

- Faster and more effective than chisels, chains or files.
- Needs only 2" of clearance around the pipe.
- For removing tough dirt and debris quickly, choose the sharp scrapers on the DS12 and DS36 chain descalers.

Catalog	Item		Pipe C	apacity	Le	ngth	We	ight
No.	Code	Туре	in-nom.	actual O.D. mm	in	mm	lbs	kg
DS12	08000	Steel	3 - 12	70 - 300	32	810	5.7	2.6
DS36	08006	Steel	3 - 36	70 - 910	44	1110	8.2	3.7
DS12B	8008	Belt	3 - 12	70 - 300	45	1143	4.2	1.9

### **REPLACEMENT BELT**

Catalog	Item	T	Length		Weight  Ibs kg  3.0 1.4	
No.	Code	Туре	in	mm	lbs	kg
DS12BRB	98008	Belt fits REED DS12B or Wheeler-Rex® 1300	45	1143	3.0	1.4

# **Pipe Reamer**

### **FEATURES**

• Self-feeding, spiral pipe reamer starts easily into pipe.

• Dual pawls for extra tooth engagement.

• Durable, hardened tool steel cone on pipe reamer for maximum cutting life.

Manual tool designed for pipe reaming efficiency.

Catalog	Item	Pipe C	apacity	We	kg 3.0
No.	Code	in-nom.	actual O.D. mm	lbs	kg
2-71	06060	1/8 - 2	3 - 50	6.7	3.0





This REED invention has two pawls for faster action and for work in tight places – requires half the handle swing space of competitive reamers.



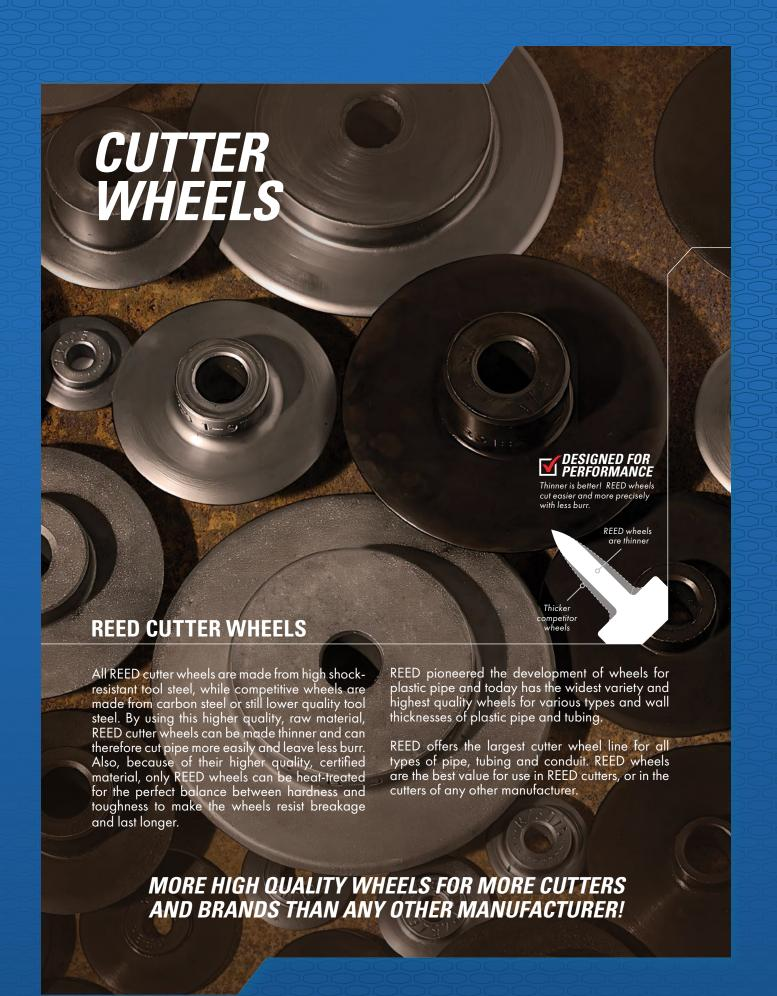




Try the CUTTER FINDER on www.reedmfgco.com. By entering the pipe material and size, tool users can find with ease all the possible REED cutters that fit that pipe. This online search tool is open in all of REED's main website languages: English, Spanish, French, German, Chinese, Russian and Japanese.







# **REED 2-Pack Replacement Cutter Wheels**

Catalog	Item	Standard	DEED Coddon	Blade E	kposure	Auglication
No.	Code	Pack	REED Cutter	in	mm	Application
			FOR TUBING CUTTERS - N	1ETAL		
2PK-TCKCW	63376	1	TC3SL; TC5075SLR; TCK50SLR; TCK75SLR; TCISLR; TC50SL; TC75SL; TC1SL; TC50SLR; TC75SLR; TC1SLR	0.101	2.6	Copper; CTS; CPVC
2PK-OSS	63655	1	TC1Q; TC1.6Q; TC2Q; T10; T15; T20	0.160	4.1	Stainless Steel
2PK-OCSST-2	63659	1	TC1.6Q; TC1.6RGT; TC2Q; TC2QRGT	0.281	7.1	CSST Tubing
2PK-O	63660	1	TCIQ; TC1.6Q; TC2Q; T10; T15; T20; RT15T1; RT15T2; RT15T3; RTC1.1;RTC1.4	0.180	4.6	Copper; Aluminum; Brass; Steel Tubing
2PK-32633	63661	1	MC1	0.127	3.2	Copper; Aluminum; Brass; Steel Tubing
2PK-75015	63662	1	TCI1; TCI7	0.125	3.2	Copper; Aluminum; Brass; Steel Tubing
2PK-75046	63663	1	TCII; TCI7	0.125	3.2	Stainless Steel
2PK-30-40	63665	1	TC3Q; TC4Q; TC5Q; TC6Q; TC8Q	0.250	6.4	Copper; Aluminum; Brass; Steel Tubing
2PK-345T	63666	1	MC2	0.146	3.7	Copper; Aluminum; Brass
2PK-R4546	63668	1	MC2	0.146	3.7	Copper; Aluminum; Brass
2PK-R2558	63670	1	TC3Q; TC4Q; TC5Q; TC6Q; TC8Q	0.188	4.8	Muffler Systems Tubing
2PK-30-40SS	63671	1	TC3Q; TC4Q; TC5Q; TC6Q; TC8Q	0.160	4.1	Stainless Steel
2PK-73505	63690	1	TC14; MC3	0.170	4.3	Copper; Aluminum; Brass; Steel Tubing
2PK-73515	63691	1	TC14	0.170	4.3	Stainless Steel Only
			FOR TUBING CUTTERS - PL	ASTIC		
△ 2PK-TC56QPP-R	64159	1	TCIQ; TC1.6Q; TC2Q, TI0; TI5; T20	0.744	18.9	PP-R including Aquatherm®
2PK-OP2	64180	1	TCIQ; TC1.6Q; TC2Q, TI0; TI5; T20	0.255	6.5	ABS; PE; PEX; PP; PEX/AL/PEX
△ 2PK-1-2PVC	64184	1	TCIQ; TC1.6Q; TC2Q; TI0; TI5; T20	0.255	6.5	ABS; PVC; CPVC; PVDF
△ 2PK-R5272	64186	1	131P; 132P; 151P; 152P; 153P; 205P (RIDGID®)	0.295	7.5	PVC; ABS-Standard Wall
2PK-30-40P	64190	1	TC3Q; TC4Q; TC5Q; TC6Q	0.343	8.7	ABS; PE; PP
△ 2PK-680PVC	64192	1	TC3Q; TC4Q; TC5Q; TC6Q	0.575	14.6	PVC-Standard & Heavy Wall; CPVC
△ 2PK-3-6PVC	64194	1	TC3Q; TC4Q; TC5Q; TC6Q	0.377	9.6	ABS, PVC, CPVC - Standard Wall & 4" Heavy Wo
2PK-6QP	64198	1	TC3Q; TC4Q; TC5Q; TC6Q	0.555	14.0	Thick Wall PE
2PK-80P	64199	1	TC3Q; TC4Q; TC5Q; TC6Q	0.750	19.1	ABS; PE; PP
			FOR PIPE CUTTERS - ME	TAL		
2PK-R1032/S	63532	1	5301PD; 5401TMSO; 1A; 2A; 42A; 202; 300, 360; 820; 364; 732; 300; 535 (RIDGID®)	0.450	11.4	Steel; Stainless Steel up to Schd 80
2PK-2RBS	63612	1	2-1; 2-1Q; 2-4WG; 2-3; 2-3Q; 2-4; 5401TMSO	0.300	7.6	Steel; Stainless Steel
2PK-2RBHD	63613	1	2-1; 2-1Q; 2-4WG; 2-3; 2-3Q; 2-4; 5401TMSO	0.296	7.5	HD for Steel; Stainless Steel
2PK-3RG	63616	1	4-1; 4-3; 4-4; 4-4WG	0.399	10.1	Steel; Stainless Steel
2PK-3RGCI	63617	1	4-1; 4-3; 4-4; 4-4WG	0.285	7.2	Cast Iron; Ductile Iron
2PK-2RBCI	63624	1	4-1; 4-3; 4-4; 4-4WG	0.154	3.9	Cast Iron; Ductile Iron

# **REED Replacement Cutter Wheels**

Catalog			REED Cutter	Blade E	xposure	Application	
No.	Code	Pack	NEED Guillet	in	mm	Аррисации	
			FOR TUBING CUTTERS - N	<b>IETAL</b>			
TCKCW	03376	12	TC3SL; TC5075SLR; TCK50SLR; TCK75SLR; TCISLR; TC50SL; TC75SL; TC1SL; TC50SLR; TC75SLR; TC1SLR	0.101	2.6	Copper; CTS; CPVC	
OSS	03655	12	TC1Q; TC1.6Q; TC2Q; T10; T15; T20	0.160	4.1	Stainless Steel	
OCSST-2	03659	12	TC1.6Q; TC1.6RGT; TC2Q; TC2QRGT	0.281	7.1	CSST Tubing	
0	03660	12	TClQ; TCl.6Q; TC2Q; T10; T15; T20; RT15T1; RT15T2; RT15T3; RTCl.1;RTCl.4	0.180	4.6	Copper; Aluminum; Brass; Steel Tubing	
32633	03661	12	MC1	0.127	3.2	Copper; Aluminum; Brass; Steel Tubing	
75015	03662	12	TC11; TC17	0.125	3.2	Copper; Aluminum; Brass; Steel Tubing	
75046	03663	12	TC11; TC17	0.125	3.2	Stainless Steel	
30-40	03665	12	TC3Q; TC4Q; TC5Q; TC6Q; TC8Q	0.250	6.4	Copper; Aluminum; Brass; Steel Tubing	
345T	03666	12	MC2	0.146	3.7	Copper; Aluminum; Brass	
R4546	03668	12	MC2	0.161	4.1	Steel; Stainless Steel	
R2558	03670	12	TC3Q; TC4Q; TC5Q; TC6Q; TC8Q	0.188	4.8	Muffler Systems Tubing	
30-40SS	03671	12	TC3Q; TC4Q; TC5Q; TC6Q; TC8Q	0.250	6.4	Stainless Steel Tubing	
73505	03690	12	TC14; TC166; MC3	0.170	4.3	Copper; Aluminum; Brass; Steel Tubing	
73515	03691	12	TC14; TC166	0.170	4.3	Stainless Steel Only	

# **REED Replacement Cutter Wheels**

Catalog	Item	Standard	REED Cutter	Blade E	xposure	Application
No.	Code	Pack	NEED CUITER	in	mm	Аррисации
			FOR TUBING CUTTERS - PL	ASTIC		
△ TC56QPP-R	04159	12	TC5Q; TC6Q; TC8Q	0.744	18.9	PP-R including Aquatherm®
OP2	04180	12	TC1Q; TC1.6Q; TC2Q, T10; T15; T20	0.255	6.5	ABS; PE; PEX; PP; PEX/AL/PEX
△ 1-2PVC	04184	12	TC1Q; TC1.6Q; TC2Q, T10; T15; T20	0.255	6.5	ABS; PVC; CPVC; PVDF
30-40P	04190	12	TC3Q; TC4Q; TC5Q; TC6Q	0.343	8.7	ABS; PE; PP
△ 680PVC	04192	12	TC6Q; TC8Q	0.575	14.6	PVC-Standard & Heavy Wall; CPVC
△ 3-6PVC	04194	12	TC3Q; TC4Q; TC5Q; TC6Q	0.377	9.6	ABS, PVC, CPVC - Standard Wall & 4" Heavy Wo
6QP	04198	12	TC4Q; TC5Q; TC6Q; TC8Q	0.550	14.0	Thick Wall PE
80P	04199	12	TC6Q; TC8Q	0.750	19.1	ABS; PE; PP
			FOR PIPE CUTTERS			
R1032/S	03532	12	5301PD; 5401TMSO	0.450	11.4	Steel; Stainless Steel to Schd 80
2RBS	03612	12	2-1; 2-4WG; 2-3; 2-4; 5301PD; 5401TMSO	0.300	7.6	Steel; Stainless Steel
2RBHD	03613	12	2-1; 2-4WG; 2-3; 2-4; 5301PD; 5401TMSO	0.296	7.5	HD for Steel; Stainless Steel
2RBCI	03624	12	2-1; 2-4WG; 2-3; 2-4	0.154	3.9	Cast Iron
3RG	03616	4	4-1; 4-3; 4-4; 4-4WG	0.399	10.1	Steel: Stainless Steel
3RGCI	03617	4	4-1; 4-3; 4-4; 4-4WG	0.285	7.2	Cast Iron; Ductile Iron
			FOR HINGED PIPE CUTT	ERS		,
HS21/2	03502	4	H21/2	0.312	7.9	Steel; Stainless Steel; Copper
HS4	03504	4	H4	0.320	8.1	Steel; Stainless Steel
HSI4	03505	4	H4	0.275	7.0	Steel; Stainless Steel; Cast Iron; Ductile Iron
HS6	03506	4	H6	0.390	9.9	Steel; Stainless Steel; Copper
HSI6-8	03507	4	H6; H8	0.350	8.9	Steel; Stainless Steel; Cast Iron; Ductile Iron
HS8-12	03508	4	H8; H12	0.450	11.4	Steel: Stainless Steel
HX21/2	03510	4	H21/2	0.383	9.7	Steel; Stainless Steel; Schd 80
HX4	03512	4	H4	0.383	9.7	Steel; Stainless Steel; Schd 80
HX6	03514	4	H6	0.476	12.1	Steel; Stainless Steel; Schd 80
HX8	03516	4	H8; H12	0.567	14.4	Steel; Stainless Steel; Schd 80
HXX8	03518	4	H8; H12	0.682	17.3	Steel; Stainless Steel; Schd 100
HI4	03522	4	H4	0.258	6.6	Cast Iron; Ductile Iron
HI6	03524	4	H6; H8; H12	0.410	10.4	Cast Iron; Ductile Iron
H6PSE5	03525	4	H6; H8; H12	0.400	10.2	Steel; Cast Iron; Ductile Iron
2RBCI	03624	12	H21/2	0.154	3.9	Cast Iron
	,,,,,		FOR ROTARY PIPE CUTT		5.7	
RCS8-36	03530	4	LCRC8; LCRC12; LCRC16; RC20; RC24; RC30; RC36	0.635	16.1	Steel; Stainless Steel
			LCRC8; LCRC12; LCRC16; RC20; RC24; RC30; RC36	0.500	12.7	Cast Iron; Ductile Iron (manual)
RCI8-30	03535	4	1 ( K( X · I ( K( I / · I ( K( IO · K( / / / ) · K( / / / · K( X / ) · K( X / )			Cast Iton: Diletile Iton (manifal)

<sup>\*</sup>Requires: one set (8) of RC8-30XR rollers (93222) when using RCX wheels.

# **REED Replacement Cutter Wheels by Manufacturer**

Manufacturer Cutter No.	Mfr.	REED	REED Item	Std.	Blade Ex	cposure	Application				
Manufacturer Gutter No.	Wheel	Catalog No.	Code	Pack	in	mm	Application				
		GASTITE®	)								
RT15T1; RT15T3; RT15T2; T15T1; T15T2		0	03660	12	0.180	4.6	Copper; Aluminum; Brass; Steel Tubing; CSST				
IMPERIAL EASTMAN®											
127-F/FA/FB; TC1050; 227-FA	S32633	32633	03661	12	0.127	3.2	Copper; Aluminum; Brass				
TC1000; TC1020; 374; 312-FC/FB; 274-FC/FB; 174-F	S75015	75015	03662	12	0.125	3.2	Copper; Aluminum; Brass; Steel Tubing				
TC1000; TC1020; 374; 312-FC/FB; 274-FC/FB; 174-F	S75046	75046	03663	12	0.125	3.2	Stainless Steel				
		<b>LENOX</b> ®									
21010-TC11/8; 21011-TC13/8; 21012-TC13/4	21017-TCW158C	0	03660	12	0.180	4.6	Copper; Aluminum; Brass; Steel Tubing				
21010-TC11/8; 21012-TC13/4; 21011-TC13/8; 21013-TC25/8	21015-TCW158SS	OSS	03655	12	0.160	4.1	Brass; Stainless Steel				
21013-TC25/8	21016-TCW158P	1-2PVC	04184	12	0.255	6.5	PVC; Plastic				
	SWAGELOK®										
MS-TC-308	MS-TCW-308	OSS	03655	12	0.160	4.1	Stainless Steel				

# **REED Replacement Cutter Wheels by Manufacturer**

Manufacturer Cutter No.	Mfr.	REED Catalog	REED Item	Std.	Blade Ex	cposure	Application
	Wheel	No.	Code	Pack	in	mm	
			RIDGID®	3			
50	M-50	R2558	03670	12	0.188	4.8	Muffler Systems Tubing
0; 15; 20	E-1240	OSS	03655	12	0.160	4.1	Stainless Steel
0; 15; 20	E-1240	0	03660	12	0.180	4.6	Steel
0; 15; 20	F-158	0	03660	12	0.180	4.6	Copper; Aluminum
01; 103; 104; 105; 118; 150; 150L; 131; 132; 151; 152; 153; 205 Brass	E-3469	345T	03666	12	0.146	3.7	Copper; Aluminum;
05; 150; 150L; 131; 132; 151; 152; 153; 205	E-4546	R4546	03668	12	0.161	4.1	Steel; Stainless Steel
31P; 132P; 151P; 152P; 153P; 205P	E-5272	R5272	04186	12	0.295	7.5	PVC; ABS-Standard Wall
34P; 136P; 154P; 156P	E-702	680PVC	04192	12	0.575	14.6	PVC- Standard & Heavy Wall; CPVC
34P; 136P; 154P; 156P	E-2157	6QP	04198	12	0.550	14.0	Thick Wall PE
36P; 156P	E-2880	80P	04199	12	0.750	19.1	ABS; PE; PP
A; 2A; 42A; 202; 300; 360; 820; 364; 732; 300; 535	E-1032S	R1032/S	03532	12	0.450	11.4	Steel; Stainless Steel up to Schd 80
A; 2A; 42A; 202; 360; 820; 364; 732	F-514	2RBS	03612	12	0.300	7.6	Steel; Stainless Steel: Galvanized Steel
A; 2A; 42A; 202; 360; 820; 364; 732	F-3	2RBHD	03613	12	0.296	7.5	HD for Steel; Stainless Steel: Galvanized Stee
A; 2A; 42A; 202; 360; 820; 364; 733	F-3S	2RBHD	03613	12	0.296	7.5	HD for Steel; Stainless Steel: Galvanized Stee
A; 2A; 42A; 206; 360; 820; 364; 732	F-119	2RBCI	03624	12	0.154	3.9	Cast Iron
30; 40; 106; 108; 109; 133; 134; 136; 154; 156	E-2191	30-40	03665	12	0.250	6.4	Copper; Aluminum; Brass; Steel Tubing
10; 40; 106; 108; 109; 133; 134; 136; 154; 156	E-2558	30-40	03665	12	0.250	6.4	Copper; Aluminum; Brass; Steel Tubing
30; 40; 106; 108; 109; 133; 134; 154; 136; 156	E-2558	R2558	03670	12	0.188	4.8	Muffler Systems Tubing
10P; 40P; 106; 108; 109P; 133P; 134P; 136P; 154P; 156P	E-5299	3-6PVC	04194	12	0.377	9.6	ABS, PVC, CPVC - Standard & 4" Heavy Wal
30P; 40P; 106; 108; 109P; 133P; 134P; 154P; 136P; 156P	E-5299	30-40P	04190	12	0.343	8.7	ABS; PE; PP
10P; 40P; 133P; 134P; 136P; 154P; 156P	E-2156	30-40P	04190	12	0.343	8.7	ABS; PE; PP
S; 4S; 44S; 466S; 466C; 466HWS; 468C; 468S; 68HWS; 472C; 472S; 472HWS; 764 Steel	F-229	3RG	03616	12	0.399	10.1	Steel; Stainless
S; 4S; 44S; 466S; 466C; 466HWS; 468C; 468S; 68HWS; 472C; 472S; 472HWS; 764 Steel	F-229S	3RG	03616	12	0.399	10.1	Steel; Stainless
S; 4S; 44S; 466S; 466C; 466HWS; 468C; 468S; 68HWS; 472C; 472S; 472HWS; 764	F-515	3RG	03616	12	0.399	10.1	Steel; Stainless Steel
2A; 202; 360; 820; 364; 732	E-1032	R1032/S	03532	12	0.450	11.4	Steel; Stainless Steel up to Schd 80
166; 468; 472; 1224	E-1962	3RGCI	03617	12	0.285	7.2	Cast Iron; Ductile Iron
166C; 466S; 466HWS; 468C; 468S; 468HWS; 172C; 472S; 472HWS	E-3186	R3186	03526	4	0.680	17.3	Steel; Ductile Iron Heavy Wall
7/20, 4/20, 4/211990		AR	MSTROI	NG®			
T; 2T; 2TA		2RBS	03612	12	0.300	7.6	Steel; Stainless Steel: Galvanized Steel
T; 2T; 2TA		2RBHD	03613	12	0.296	7.5	HD for Steel; Stainless Steel; Galvanized Stee
iA		3RG	03616	12	0.399	10.1	Steel; Stainless Steel
IA		3RGCI	03617	12	0.285	7.2	Cast Iron; Ductile Iron
			IEELER-F	REX®			,
5041	8050	HS4	03504	4	0.320	8.1	Steel; Stainless Steel
5041							
	8078	HS4	03504	4	0.320	8.1	Steel; Stainless Steel
25061 25081, 05131	8052	HS6	03506	4	0.390	9.9	Steel; Stainless Steel
P5081; 95121	8054	HS8-12	03508	4	0.450	11.4	Steel; Stainless Steel
050.41	8002	HX21/2	03510	4	0.383	9.7	Steel; Stainless Steel; Schd 80
5041	8051	HI4	03522	4	0.258	6.6	Cast Iron; Ductile Iron
25061; 95081; 95121	8053	HI6	03524	4	0.410	10.4	Cast Iron; Ductile Iron
25061; 95081; 95121	8076	H6PSE5	03525	4	0.400	10.2	Steel; Cast Iron; Ductile Iron
	8839	RCS8-36	03530	4	0.635	16.1	Steel; Stainless Steel
	8838	RCI8-30	03535	4	0.500	12.7	Cast Iron; Ductile Iron
2590	8001	2RBHD	03613	12	0.296	7.5	HD for Steel; Stainless Steel: Galvanized Ste
690; 4690	8004	3RG	03616	12	0.399	10.1	Steel; Stainless Steel
290; 9291	8012	OSS	03655	12	0.160	4.1	Stainless Steel
290; 9291	8015	0	03660	12	0.180	4.6	Copper; Aluminum; Brass; Steel Tubing
	8021	30-40	03665	12	0.250	6.4	Copper; Aluminum; Brass; Steel Tubing
490	8025	30-40	03665	12	0.250	6.4	Copper; Aluminum; Brass; Steel Tubing
	8034	345T	03666	12	0.146	3.7	Copper; Aluminum; Brass
	8045	R4546	03668	12	0.161	4.1	Steel; Stainless Steel
0735; 90728; 90750	8071	73505	03690	12	0.170	4.3	Copper; Aluminum; Brass; Steel Tubing
	8065	OP2	04180	12	0.255	6.5	ABS; PE; PEX; PP; PEX/AL/PEX
	8036	30-40P	04190	12	0.343	8.7	ABS; PE; PP
	8037	3-6PVC	04194	12	0.377	9.6	ABS, PVC, CPVC - Standard Wall & 4" Heavy Wal

LARGE DIAMETER PIPE TOOLS

REED tools meet and exceed the demands of the toughest projects — and are made to last for years. These tools provide unique solutions and save the contractor money on the job. Maximum capacities are shown here. For more detailed information on any of these heavy-duty, specialized tools, turn to the catalog page numbers listed.



### Guillotine **Pipe Cutters**

12" (350 mm) p. 39

# **Pipe Descalers**

36" (910 mm) p. 19

Quick Release™ **Tubing Cutters** 

10" (254 mm) p. 9 & 27



# **PE Pipe Peeler**

p. 34



### Chain **Wrenches**

18" (457 mm) p. 74

12" (324 mm)



Saw It® 24" (610 mm)

p. 16



### **PLAS In-Line Rotary Pipe Cutters**

28" (800 mm) p. 40



# Thru-Bolt<sup>™</sup> Larger Ratchet Wrench & Sockets

17" (432 mm) Handle & 1 <sup>5</sup>/8" Socket p. 78



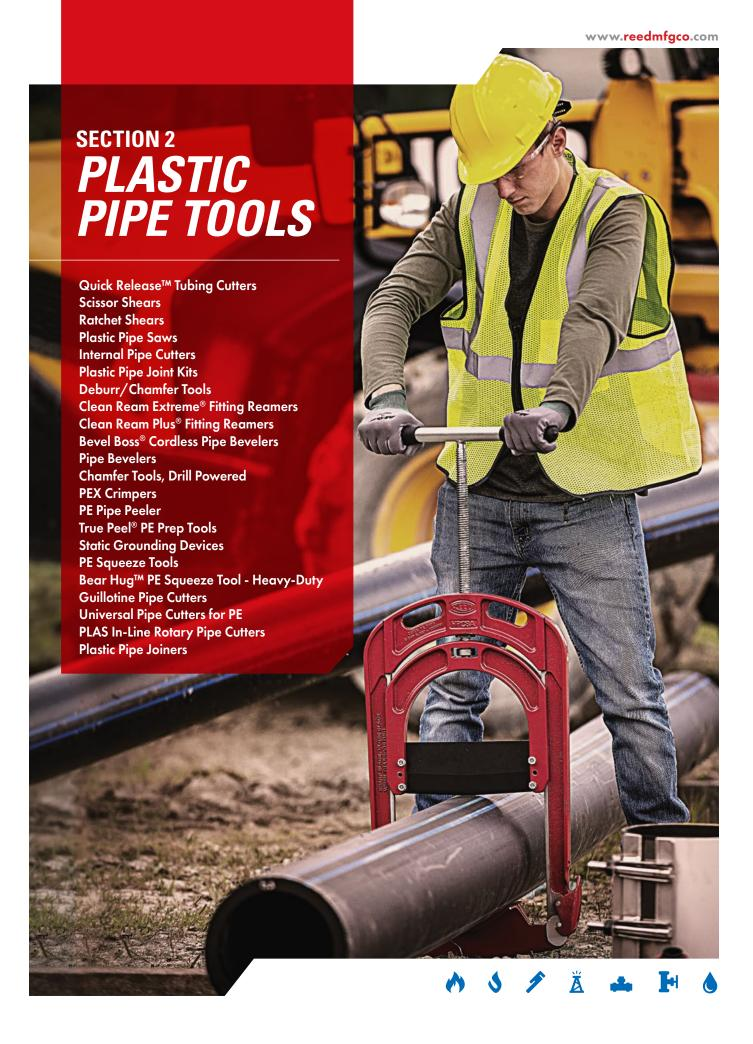
18" (457 mm) p. 75



### **Soil Pipe Cutters**

15" (403 mm) p. 13





# **Quick Release™ Tubing Cutters for Plastic**

#### **FEATURES**

- Features include Quick Release™, quick advance, and manual advance, along with the ball detent wheel pin.
- Quick Release™ trigger on sliding bar zips open for quick cutter removal.
- With a simple wheel change, Quick Release™ cutters can be used for a variety of plastic pipe including PVC, CPVC, PE, PP and ABS.
- Cutter design yields best tracking and smooth operation.

Catalog	Item	Pipe Cap	acity	Cutter		Lei	ıgth	Weight	
No.	Code	in-nom.	actual O.D. mm	Wheel	Application	in	mm	lbs	kg
TC1QP	04110	<sup>1</sup> /8 - 1 <sup>5</sup> /16	3 - 33	OP2	ABS, PE, PEX, PP, HDPE	6	152	0.6	0.3
△ TC1QPVC	04114	<sup>1</sup> /8 - 1 <sup>5</sup> /16	3 - 33	1-2 PVC	ABS, CPVC, PVC Sch. 40	6	152	0.6	0.3
TC1.6QP	04116	1/4 - 1 5/8	6 - 42	OP2	ABS, PE, PEX, PP, HDPE	6.5	165	0.95	0.4
△ TC1.6QPVC	04118	<sup>1</sup> /4 - 1 <sup>5</sup> /8	6 - 42	1-2 PVC	ABS, CPVC, PVC Sch. 40	6.5	165	0.95	0.4
TC2QP	04120	<sup>1</sup> /4 - 2 <sup>5</sup> /8	6 - 67	OP2	ABS, PE, PEX, PP, HDPE	8	203	1.95	0.9
△ TC2QPVC	04124	1/4 - 2 5/8	6 - 67	1-2 PVC	ABS, CPVC, PVC Sch. 40	8	203	1.95	0.9
TC3QP	04130	3/8 - 3 1/2	10 - 90	30-40P	ABS, PE, PP, HDPE	11	279	2.5	1.1
△ TC3QPVC	04134	3/8 - 3 1/2	10 - 90	3-6 PVC	ABS, CPVC, PVC Sch. 40	11	279	2.5	1.1
TC3Q6QP	04138	3/8 - 3 1/2	10 - 90	6QP	PE 0.55 Thick (14 mm), HDPE	11	279	2.5	1.1
TC4QP	04140	1 <sup>7</sup> /8 - 4 <sup>1</sup> /2	48 - 114	30-40P	ABS, PE, PP, HDPE	12	305	2.8	1.3
△ TC4QPVC	04144	1 <sup>7</sup> /8 - 4 <sup>1</sup> /2	48 - 114	3-6 PVC	ABS, CPVC, PVC Sch. 40	12	305	2.8	1.3
TC4Q6QP	04148	17/8 - 41/2	48 - 114	6QP	PE 0.55 Thick (14 mm), HDPE	12	305	2.8	1.3
TC5QP	04150	2 <sup>1</sup> /2 - 5	63 - 125	30-40P	ABS, PE, PP, HDPE	13	330	3.0	1.4
△ TC5QPPR	04153	2 <sup>1</sup> /2 - 5	63 - 125	TC56QPP-R	PP-R	13	330	3.0	1.4
TC5Q6QP	04152	2 <sup>1</sup> /2 - 5	63 - 125	6QP	PE 0.55 Thick (14 mm)	13	330	3.0	1.4
△ TC5QPVC	04154	2 <sup>1</sup> /2 - 5	63 - 125	3-6 PVC	PVC C900 & C905	13	330	3.0	1.4
TC6QP	04160	4 - 6 <sup>5</sup> /8	102 - 168	30-40P	ABS, PE, PP, HDPE	15	381	3.9	1.8
△ TC6QPVC	04164	4 - 6 <sup>5</sup> /8	102 - 168	3-6 PVC	ABS, PVC Sch. 40	15	381	3.9	1.8
△ TC6Q680PVC	04125	4 - 6 <sup>5</sup> /8	102 - 168	680PVC	PVC Heavy Wall, PVC Sch. 80, PP	15	381	3.9	1.8
TC6Q6QP	04168	4 - 6 <sup>5</sup> /8	102 - 168	6QP	PE 0.55 Thick (14 mm), HDPE	15	381	3.9	1.8
TC6Q80P	04123	4 - 6 <sup>5</sup> /8	102 - 168	80P	ABS; HDPE; PE up to 0.75" Thick (19 mm)	15	381	3.9	1.8
△ TC6QPPR	04149	4 - 6 <sup>5</sup> /8	102 - 168	TC56QPP-R	PP-R	15	381	3.9	1.8
TC8QP*	04170	6 <sup>1</sup> /4 - 10	159 - 254	80P	ABS, HDPE, PE 0.75 Thick (19 mm)	26	660	8.0	3.6
TC8QPL	04171	6 <sup>1</sup> /4 - 10	159 - 254	80P	ABS, PE 0.75 Thick (19 mm), HDPE	26	660	8.0	3.6



The parting blade can cut to a depth of 1.5 inches on any plastic pipe material (PE, PVC, ABS, etc.).

Quick Release™ Tubing Cutters for Metal - p. 9





Quick Release™ tubing cutters were invented by REED and cover capacities up to 10" (254 mm). First used by REED, the ball detent wheel pin makes cutter wheel change easy. REED has the best cutter wheels specifically designed for all plastic applications.









### **Scissor Shears**

### **FEATURES**


- · Ideal for cutting thin wall and small diameter plastic pipe or tubing, along with rubber or nylon tubing.
- Feature a handle grip design for more secure hold.
- Includes an industrial-grade, non-stick blade.
- For safety and ease of operation, use Scissor Shears with blade on bottom.

Catalog No.	Item	Сар	acity	Lei	ngth	Weight		
	Code	in-nom.	actual O.D. mm	in	mm	lbs	kg	
△ SC1	04174	1.3	32	8.25	210	0.3	0.1	
△ SC125	04178	1.7	42	8.5	216	0.3	0.1	

### REPLACEMENT BLADES

Catalog No.	Item Code	Description
△ SC125B	94169	Non-stick Blade fits SC125, SC125SL
△ SC1B	94170	Non-stick Blade fits SC1, SC1SS, SC1SL

Scissor Shears are NOT recommended to cut PVC or CPVC for solvent cement weld connections





### **Ratchet Shears**

#### **FEATURES**

- · Ideal for cutting PE, PEX, PP and ABS pipe, plus PVC irrigation lines.
- Smoothest ratchet action for easiest cuts.
- Replace or resharpen blades for longer tool life and faster cuts.

Catalog	Item	Capacity	Len	gth	Weight		
No. Code		in-nom.	actual O.D. mm	in	mm	lbs	kg
△ RS1PLT*	04175	1 <sup>1</sup> /4" nom. IPS (1.66" actual O.D.)	42	8.3	210	0.8	0.4
RS1	04176	1 <sup>1</sup> /4" nom. IPS (1.66" actual O.D.)	42	8.3	210	0.8	0.4
△ RS2	04177	2" nom. IPS (2.4" actual O.D.)	63	17.0	440	2.8	1.3
△ RS7290	04182	2" nom. IPS (2.4" actual O.D.)	63	13.25	337	2.4	1.1
△ RSP1	04276	1 <sup>1</sup> /4" nom. IPS (1.66" actual O.D.)	42	8.75	222	0.9	0.4
△ RSP2	04277	2" nom. IPS (2.5" actual O.D.)	63	11.5	292	1.56	0.7

<sup>\*</sup>EXCLUSIVE FEATURE: Plated blade

### REPLACEMENT BLADES

	Catalog No.	Item Code	Description
	RS1B	94175	RS1 Blade, RS1C Blade
	△ RS2B	94176	RS2 Blade, RS2C Blade
	△ RS1BPLT	94180	RS1PLT Plated Blade
	△ RSP1B	94276	RSP1 Blade
	▶ RS7290B	94555	Blade fits REED RS7290 and Wheeler-Rex® 7290
_	△ RSP2B	94277	RSP2 Blade

Ratchet Shears are NOT RECOMMENDED to cut PVC or CPVC for high pressure lines or high efficiency vent lines. Instead use REED Quick Release™ Tubing Cutters on p. 27.



### **FEATURES**

- Cuts ABS, CPVC, and PVC including C900.
- PPS20 and PPS24 feature 11 teeth per inch and a unique pattern create a bite that does not chatter on plastic or wood in the push or pull of the saw blade.
- Ergonomic-designed handle on PPS20 and PPS24 with large radius contours for hand comfort.
- Die cast design of handle on PPS 12 and PPS 18 makes blade change fast and easy.

Catalog No.	Item Code	Capacity		Cutting E	Len	igth	Weight		
		in- nom.	actual O.D. mm	in	mm	in	mm	lbs	kg
PPS12	04512	3	75	11	279	17	432	0.6	0.3
PPS18	04510	4	100	16.25	413	22	559	0.7	0.3
PPS20	04720	6	150	19.5	495	23	584	1	0.5
PPS24	04724	8	200	23	584	27	686	1.1	0.5

### REPLACEMENT BLADES

Catalog No.	Item	B	Cutting Ed	lge Length	Blade Length		
	Code	Description	in	mm	in	mm	
PPS12B	94512	PPS12 Blade	11	279	13	330	
PPS18B	94510	PPS18 Blade	16.25	413	18	457	
PPS20B	94720	PPS20 Blade	19.5	495	20	508	
PPS24B	94724	PPS24 Blade	23	584	24	610	



PPS18

PPS20

PPS24

PPS12

# **Internal Pipe Cutters**

### **FEATURES**

- Conveniently cut from the inside using a standard 3/8" drill.
- Used to cut off pipes below floor level or in the ceiling in new construction, around pools, and for replacement of closet flanges.
- Exclusive, adjustable guide on IC1SL and IC3/4SL doubles as a depth gauge.
- Abrasive or saw toothed blade option.

Catalog No.	Item Code	Blade Type	Blade Diameter		Blade Cut	ting Depth	Shaft	Weight		
			in	mm	in	mm	Size	lbs	kg	
IC1A	04500	Abrasive	1.53	38.8	0.5	13	4"	0.2	0.1	
IC1S	04501	Saw Tooth	1.26	32	0.38	9.6	4"	0.2	0.1	
IC1SL*	04505	Saw Tooth	1.26	32	0.38	9.6	7"	0.7	0.3	
IC3/4SL*	04507	Saw Tooth	0.75	19	0.13	3.18	6"	0.4	0.2	

<sup>\*</sup>EXCLUSIVE FEATURE: Adjustable guide, depth gauge

### **REPLACEMENT BLADES**

Catalog	Item	Blade	Cutting Edge Length		Len	gth	Standard
No.	Code	Туре	in	mm	in	mm	Pack
IC1RA	04502	Abrasive	1.53	38.8	0.5	13	5
IC1RS	04503	Saw Tooth	1.26	32	0.38	9.6	2
IC3/4RS	04508	Saw Tooth	0.75	19	0.13	3.18	2
IC7/8RS	04509	Saw Tooth	0.875	22.2	0.19	4.83	2





SL models offer exclusive, adjustable guide and depth gauge making it easier to cut from inside pipe where other tools won't go.



Credit: @flushincplumbing

# **Plastic Pipe Joint Kits**

- All the tools needed for installing a perfect joint, every time.
- Cutter, deburring tool and internal cutter together in a carrying case.
- These tools work on plastic pipe such as PVC, CPVC, ABS and 636.
- Quick Release<sup>TM</sup> Tubing Cutter produces a square cut so the pipe bottoms out in the fitting for best connection.

Catalog	Item	B i d	We	ight
No.	Code	Description		kg
△ TC2PPDEB1-2SK	04142	TC2QPVC, DEB1IPS & DEB1-2IPS in a plastic case 5		2.5
△ TC3-636SK	04155	TC3QPVC, DEB4 & IC1SL in a plastic case		3.1
△ TC4-636SK	04156	TC4QPVC, DEB4 & IC1SL in a plastic case	<i>7</i> .1	3.2
△ TC2PPSK	04157	TC2QPVC, DEB4 & DEB1IPS in a plastic case		2.5
△ TC-AQRSK	04162	TC2QPVC, TC4QPVC, DEB4 & DEB1IPS in a plastic case		3.8











# **DEB4 Deburr/Chamfer Tool**

### **FEATURES**

- Snap onto plastic pipe and rotate to cut an external chamfer.
- Suitable for PVC, CPVC, ABS and PP.
- Deburr and chamfer in the same rotation using DEB4.
- One tool fits six nominal pipe sizes up through 4" diameter.

1	Catalog	Item	Bio o Goodalia	Amaliandan	Wei	ight
1	No.	Code	Pipe Capacity	Application	lbs	kg
	¹ DEB4	04430	1 <sup>1</sup> / <sub>4</sub> ", 1 <sup>1</sup> / <sub>2</sub> ", 2", 2 <sup>1</sup> / <sub>2</sub> ", 3", 4" nom. 42, 50, 63, 75, 90, 114 mm O.D. actual <sup>3</sup> / <sub>32</sub> " 15° chamfer	PVC, CPVC, ABS, PP*	0.7	0.32

<sup>\*</sup>NOT RECOMMENDED for thin wall pipe.

# **Cone Chamfer Tool Drill Powered or Manual**

### **FEATURES**

- Efficiently chamfers the inside or outside diameter of multiple pipe sizes, including metric pipe sizes, with one tool.
- Chamfer pipe and have it ready for glue in seconds.
- Cone shape chamfers full range of plastic pipes.
- Power or manual operation possible due to removable shaft.

Catalog	Item	Pipe Capacity				Weight		
No.	Code	in-nom. O.D.	actual O.D. mm	in-nom. I.D.	actual I.D. mm	lbs	kg	
PDEB250*	04438	3/4 - 2 1/2	25 - 76	1 - 2 1/2	25 - 83	0.2	0.1	

<sup>\*</sup>Not for sale in Canada.







# **Cone Deburring Tool**

- Suitable for PVC, CPVC, ABS, PE and PP.
- For deburring inside and outside of PE, use DEB2.
- Versatile DEB2 shape suits all plastic pipe sizes up through 2" (60 mm) pipe.

Catalog	Item	Pipe Capacity	Auuliassiau	We	ight
No.	Code	nom.	Application	lbs	kg
△ DEB2	04436	up to 2" (60 mm)	2" (60 mm) PVC, CPVC, ABS, PP, PE		0.09



# **DEB1 Series Deburring Tools**

### **FEATURES**

- DEB1 offers knurled grip for slip-resistance and durable aluminum body for longevity.
- Deburr and chamfer in the same rotation.
- Suitable for PVC, CPVC, PE, ABS and PP.
- Three sizes of pipe accommodated per DEB1 tool.

Catalog	Item	D' 0 ''	A con Providence	Pine/	We	ight
No.	Code	Pipe Capacity nom.	Application	Pipe/ Tubing	lbs	kg
DEB1IPS	04650	<sup>1</sup> /2", <sup>3</sup> /4", 1" O.D.	PVC, CPVC, PE, ABS	IPS	0.4	0.2
DEB1CTS	04652	<sup>1</sup> /2", <sup>3</sup> /4", 1" O.D.	PE, PP	CTS	0.4	0.2
DEB1-2IPS	04654	1 <sup>1</sup> /4", 1 <sup>1</sup> /2", 2" O.D.	PVC, CPVC, PE, ABS	IPS	0.9	0.4
DEB1M	04655	20, 25, 32 mm O.D.	PVC, CPVC, PE, ABS, PP	Metric	0.4	0.2
DEB1-2CTS	04656	1 <sup>1</sup> / <sub>4</sub> ", 1 <sup>1</sup> / <sub>2</sub> ", 2" O.D.	PE, PP	CTS	0.9	0.4
DEB1IPS-INT	04670	<sup>1</sup> /2", <sup>3</sup> /4", 1" I.D./O.D.	PVC, CPVC, PE, ABS	IPS	0.6	0.3











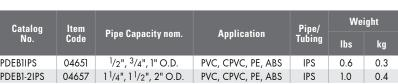
PDEB1-2IPS

### **DEB1 Series Deburring Tools -Drill Powered**

- Integrated shaft for drill power operation.
- Knurled grip for slip-resistance and durable aluminum body for
- Deburr and chamfer in the same rotation.
- · Suitable for PVC, CPVC, ABS and PE pipe.
- Three sizes of pipe accommodated per tool.

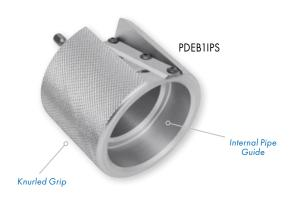
	PATENTED	
Y	<b>DESIGN</b>	

Catalog	Item	Dina Canasity nam	Application	Pipe/	We	ight
No.	Code	Pipe Capacity nom.	Application	Tubing	lbs	kg
PDEB1IPS	04651	<sup>1</sup> /2", <sup>3</sup> /4", 1" O.D.	PVC, CPVC, PE, ABS	IPS	0.6	0.3
PDEB1-2IPS	04657	1 <sup>1</sup> / <sub>4</sub> ", 1 <sup>1</sup> / <sub>2</sub> ", 2" O.D.	PVC, CPVC, PE, ABS	IPS	1.0	0.4











# Clean Ream Extreme® **Plastic Pipe Fitting Reamers**

### **FEATURES**

- Clean leftover pipe and solvent cement residue from PVC, CPVC or ABS fittings.
- Reduce labor time and materials costs by reusing the fittings.
- Pilot diameter aids in cutting on center and stops tool at the proper cutting depth.
- Use high torque, low RPM setting on standard 1/2 inch drill to reduce heat caused by friction, to provide the cleanest ream.

Catalog	Item		Shaft	We	ight
No.	Code	Description	Size	lbs	kg
△ PPR75	04521	Reams <sup>3</sup> /4" Sch. 40 PVC, CPVC & ABS Fittings	1/4" hex	0.12	0.05
△ PPR100	04522	Reams 1" Sch. 40 PVC, CPVC & ABS Fittings	1/4" hex	0.14	0.06
△ PPR125	04523	Reams 1 <sup>1</sup> /4" Sch. 40 PVC, CPVC & ABS Fittings	<sup>3</sup> /8" hex	0.3	0.13
△ PPR150	04524	Reams 1 <sup>1</sup> /2" Sch. 40 PVC, CPVC & ABS Fittings	3/8" hex	0.4	0.18
△ PPR200	04525	Reams 2" Sch. 40 PVC, CPVC & ABS Fittings	3/8" hex	0.6	0.27
△ PPR250	04532	Reams 2 <sup>1</sup> / <sub>2</sub> " Sch. 40 PVC, CPVC & ABS Fittings	<sup>3</sup> /8" hex	0.7	0.32
△ PPR300	04526	Reams 3" Sch. 40 PVC, CPVC & ABS Fittings	3/8" hex	1.2	0.52
△ PPR400	04527	Reams 4" Sch. 40 PVC, CPVC & ABS Fittings	3/8" hex	2.0	0.89
△ PPRK4	04528	Kit with PPR150, PPR200, PPR300, PPR400 in a hard plastic case	See Chart	7.6	3.5

### **TOILET CLOSET FLANGE REAMER**

Catalog	Item			We	ight
No.		Size	lbs	kg	
△ TFR400	04564	Removes 4" Internal Toilet Flange from 4" Sch. 40 PVC	<sup>3</sup> /8" hex	1.4	0.6

### **ACCESSORIES**

Catalog	Item	Tuna	Shaft	We	ight
No.	Code	Type Size	lbs	kg	
PPRLS11	94528	11.5" Extension Shaft	<sup>3</sup> /8" hex	0.38	0.17

NOTE: REED plastic pipe reamers (Clean Ream Extreme® and Clean Ream Plus®) work with North America pipe diameters as they fit specific ID/OD for reaming work.

Clean Ream Extreme® and Plus® Plastic Pipe Fitting Reamers are NOT recommended for high pressure supply systems or for vent side of gas burning appliance piping systems.

# Clean Ream Plus® **Plastic Pipe Fitting Reamers**

- Reliable Clean Ream Plus is engineered for 250 or more reams far more than the competition.
- Mid-priced model gives exceptional service which means less
- Save time and materials by eliminating the need to replace entire sections of pipe.
- Designed to ream-out Schedule 40 PVC, CPVC & ABS fittings.
- Heat-treated for long life, the cutting disc may be sharpened and/or replaced.

Catalog	Item	Item Description		We	ight
No.	Code	Description	Size	lbs	kg
CRP150	04517	Reams 1 <sup>1</sup> / <sub>2</sub> " Sch. 40 PVC, CPVC & ABS Fittings	3/8" Hex	0.3	0.1
CRP200	04518	Reams 2" Sch. 40 PVC, CPVC & ABS Fittings	3/8" Hex	0.4	0.18





# **Bevel Boss® Cordless Pipe Bevelers**

#### **FEATURES**

- Portable unit uses battery power to bevel plastic pipe quickly and safely.
- · Adjustable beveler creates external bevel on 2" and larger diameter plastic pipe.
- Ideal for large diameter pipe due to portability on jobsite.
- Operator safety is important and the REED system provides a secure way to cut a consistent bevel.
- Adjust bevel length on pipe by choosing the right Router Bit.
- Pipe beveler adapter heads convert popular die grinders (Bosch®, DeWalt®, Milwaukee®) to serve as plastic pipe bevelers.

Catalog Item			Capacity		Weight	
No.	Code	Description	in. nom	mm	lbs	kg
△CPBDBT	04658	Base Tool with Beveler Adapter and DeWalt® Die Grinder	2 & up	50	3.95	1.8
△CPBDK*	04659	Kit with Beveler Adapter, RBITI Router Bit, DeWalt® Die Grinder, Battery and Charger	2 & up	50	9.3	4.2
△ CPBDKE	04666	Kit with Beveler Adapter, RBITI Router Bit, DeWalt® Die Grinder - EXPORT ONLY	2 & up	50	5.5	2.5

<sup>\*</sup>Sold only in US and Canada, due to battery and charger.

### BEVEL BOSS® PIPE BEVELER ADAPTER HEADS\*\*

Catalog Item		Description		Weight		
No.	No. Code Description		lbs	kg		
CPBBADP	04646	Adapter Head Only, Fits Bosch® Die Grinder	1.25	0.57		
CPBDADP	04648	Adapter Head Only, Fits DeWalt® Die Grinder	1.33	0.60		
CPBMADP	04649	Adapter Head Only, Fits Milwaukee® Die Grinder	1.38	0.63		

<sup>\*\*</sup>Router bit sold separately.

### **ROUTER BITS**

Catalog No.	Item Code	Description	Bevel Length
△RBIT1	44644	Carbide Router Bit, 15°, 1/4" Shaft	1/8 - 5/8"
△RBIT2	44648	Carbide Router Bit, 12°, <sup>1</sup> /4" Shaft	<sup>7</sup> /16 - 1"
^RBIT1M	44653	Carbide Router Bit, 15°, 8 mm Shaft	3.2 - 15.9 mm
△RBIT2M	44655	Carbide Router Bit, 12°, 8 mm Shaft	11.1 - 25.4 mm







REED Bevel Boss® allows flexibility by offering a pipe beveling solution compatible with three different die grinder brands.





# **Pipe Bevelers**

- Pipe Beveler only needs a few turns around the pipe to make the 15° smooth bevel.
- Bevels all types of plastic pipe, including gasketed PVC and C900 PVC in about 1 minute.
- Strong, reinforced aluminum frame for durability.
- Adjusts to bevel multiple sizes with one tool.

Catalog	Item	Pipe Ca	Weight		
No.	Code	in-nom.	actual O.D. mm	lbs	kg
BT1	04395	1 <sup>1</sup> /2 - 8	40 - 200	3.0	1.4
BT2	04398	1 <sup>1</sup> /2 - 12	40 - 300	6.1	2.8









### **Chamfer Tools - Drill Powered**

### **FEATURES**

- Quickly chamfers pipe for solvent connections.
- Features strong, aluminum body and <sup>3</sup>/<sub>8</sub> inch hex, steel shaft.
- Uses drill power which eliminates user fatigue when making multiple cuts/chamfers.
- Deburrs inside and outside simultaneously, in just seconds.
- Produces smooth, consistent chamfer on plastic pipe, eliminating leaky glue joints that can be caused by improper chamfer.

Catalog Item No. Code				Pipe Capacity	Weight	
		Description	in- nom.	actual O.D. mm	lbs	kg
PBKIT	04660	Kit with 2", 3" and 4" tools with case	-	-	6.6	3.0
PB2	04662	for 2" plastic pipe	2	52.2 ID / 60.3 OD actual	0.4	0.2
PB3	04663	for 3" plastic pipe	3	77.9 ID / 88.9 OD actual	0.5	0.2
PB4	04664	for 4" plastic pipe	4	102.2 ID / 114.3 OD actual	0.7	0.3

# **PEX Crimpers**

### **FEATURES**

- REED tool crimps rings easily, giving good connections.
- PEX Crimper are the right tools for PEX systems and properly seal the rings without distortion.
- Each REED copper ring crimper includes a go/no-go gauge and an Allen wrench.

Catalog	ltem	Barretota	Weight	
No.	Code	Description	lbs	kg
△ PXCR12S	04900	<sup>1</sup> /2" capacity with 8 <sup>3</sup> /4" handle	3.0	1.4
△PXCR34S	04903	<sup>3</sup> /4" capacity with 9" handle	3.0	1.4
△ PXCR1M	04904	1" capacity with 11 <sup>1</sup> /2" handle	4.0	1.8
△PXCR1234M	04910	<sup>1</sup> /2" - <sup>3</sup> /4" capacity with 11 <sup>1</sup> /2" handle	4.3	1.9
△ PEXOH12	04920	<sup>1</sup> /2" capacity, one hand style	2.5	1.1
△PEXOH34	04925	<sup>3</sup> /4" capacity, one hand style	2.6	1.2

Handle length does not include head.



PEPEEL12

in use

# **PE Pipe Peeler**

### **FEATURES**

- · One tool does a range of pipe.
- Creates a uniformly peeled surface.
- · Works well even on out-of-round pipe.
- Strong thermoplastic rollers and plated sides on chain resist corrosion.

Catalog	Item Code	Pipe Ca	Weight		
No.		in-nom.	actual O.D. mm	lbs	kg
PEPEEL6	04631	1 <sup>1</sup> / <sub>2</sub> - 6 *	48 - 168	3.1	1.4
PEPEEL12	04632	6 - 12	168 - 324	10.9	5.0

\*O.D. must be 1.9" (48.3 mm) or more





PEPEEL6

# True Peel® PE Prep Tools

### **FEATURES**

- Prepares the ends of PE pipe and tapping tees for electrofusion.
- Removes 0.009" 0.12" (0.23 mm 0.3 mm) peel thickness.
- Spring actuated blade gives a complete peel, even on out-of-round pipe.
- Observation window indicates the completion of the peel.
- Close fitting mandrel rounds pipe that may be oval.
- Hardened tool steel cutting blade with two cutting edges for twice the life.
- Includes a protective carrying case.

Catalog	Item	Docariation	Weight		
No.	Code	Description	lbs	kg	
PEP50CTS7	04634	Fits <sup>1</sup> /2" CTS SDR7 0.090 Wall	0.9	0.41	
PEP75IPS11	04635	Fits <sup>3</sup> /4" IPS DR11 0.095 Wall	1.2	0.54	
PEP1IPS7	04624	Fits 1" IPS DR7 0.188 Wall	1.4	0.6	
PEP1CTS7	04627	Fits 1" CTS SDR7 0.161 Wall	1.3	0.6	
PEP1CTS115	04636	Fits 1" CTS SDR11.5 0.099 Wall	1.3	0.6	
PEP1IPS11	04637	Fits 1" IPS DR11 0.120 Wall	1.4	0.6	
PEP125IPS10	04626	Fits 1 <sup>1</sup> /4" IPS DR10 0.166 Wall	1.9	0.9	
PEP125IPS11	04638	Fits 1 <sup>1</sup> /4" IPS DR11 0.151 Wall	1.9	0.9	
PEP125CTS11	04625	Fits 1 <sup>1</sup> /4" CTS SDR11 0.121 Wall	1.5	0.7	
PEP2IPS11	04639	Fits 2" IPS DR11 0.216 Wall	3.1	1.4	

### **TRUE PEEL® METRIC**

Catalog No.	Item Code	Description
PEP32MM	04680	Fits 32mm DR11, 3.0 mm Wall
PEP40MM	04681	Fits 40mm DR11, 3.7 mm Wall
PEP63MM	04683	Fits 63mm DR11, 5.8 mm Wall











### **FEATURES**

- Ground the work area to increase safety for the operator.
- · Static electricity grounding can dissipate the charge and minimize the possibility of ignition.
- 7 foot cable provides convenient working distance from tool to ground.
- · Half inch probe diameter of PEGR7 provides strength and reduces buckling.

Catalog No.	Item	Description	Weight		
	Code	Description	lbs	kg	
PEGR7*	04621	Set screw lugs, 7 ft. cable	1.3	0.6	
PEGRM*	04622	Magnet connection, 7 ft. cable	0.6	0.3	

\*EXCLUSIVE FEATURES: PEGR7 stocky probe diameter, PEGRM magnet connection



Observation Window

PEP75IPS11

PEP1CTS115

PEP40MM

# WHY REED? Automatically provides multiple pipe/SDR stops in one tool. Also, all parts store on the tool, making it self-contained. Bar Handle PES8M

Clamp Assembly

# **PE Squeeze Tools - Manual**

### **FEATURES**

- Easy to use in line because of swing bar and no loose parts.
- Aluminum parts on PES2 and larger tools reduce tool weight for easier handling.
- Positive stops prevent damage caused by over-clamping.
- PES2, PES6, and PES8 also work for metric pipe, with the proper stops.
- REED offers a wide variety of stops for all REED PE Squeeze tools.

Catalog	Item	Capacity		Dina/CDD Ctan/a)	Height		Weight	
No.	Code	in-nom.	Actual O.D.	Pipe/SDR Stop(s)	in	mm	lbs	kg
PES1IPS/CTS	04290	1/2 - 1	0.63" - 1.32"	94279	11	280	6.4	2.9
△ PES2IPS	04302	1/2 - 2	0.84" - 2.38"	98079	12	305	11.6	5.3
△ PES2CTS	04304	1/2 - 2	0.63" - 2.13"	98078	12	305	11.6	5.3
△ PES8M*	04308	3 - 8	89 - 219 mm	98319 & 98320 pair of each	28	711	130	59.1
PES6M*	04313	3 - 6	89 - 168 mm	98356 & 98320 pair of each	28	711	116	52.7
△ PES2-2IPS	04322	1/2 - 2	0.84" - 2.38"	98079	12	305	11.6	5.3
△ PES2-2CTS	04324	1/2 - 2	0.63" - 2.13"	98078	12	305	11.6	5.3
△ PES2METRIC	04703	-	20 - 63 mm	98124	12	305	11.6	5.3
PES6METRIC*	04706	-	63 - 160 mm	98355, 98360 & 98319SO pair of each	28	711	116	52.7
△ PES8MMETRIC *	04708	-	63 - 200 mm	98355, 98360 & 98319SO pair of each	28	711	130	59.1



NOTE: It is strongly recommended to use a static grounding device with PE Squeeze Tools. Use grounding device #04621 on p. 35 as a precaution against static build-up, dissipate charge and minimize the possibility of ignition.

### **ACCESSORIES**

Catalog No.	Item Code	Description
CTS	98078	Stops to Convert PES2IPS to PES2CTS
IPS	98079	Stops to Convert PES2CTS to PES2IPS
PES6-8S	98329	Webbed Lifting Strap















PES6-8S





# **Double Squeeze**<sup>™</sup> **PE Squeeze Tools - Manual**

#### **FEATURES**

- Optimized double bar design best manages flow control.
- Ball bearing design reduces manual operator squeeze effort by approximately 30%.
- · Hand placement area machined into bottom bar allows for easy lifting.
- Materials changes yield a 10% weight reduction over prior PES4 models.
- ASTM squeeze and release rates posted on tool body.

	Catalog	Catalog Item No. Code	Capacity		Division (CDD Complete)	Height		Weight	
			in-nom.	Actual O.D.	Pipe/SDR Stop(s)	in	mm	lbs	kg
*	PES4DB	04336	2 - 4	2.38" - 4.50"	98094	20	508	35.5	16.1
*	PES4DBM	04337	-	75 - 110 mm	98121	20	508	35.5	16.1
*	PES2IPSDB	04332	1/2 - 2	0.84" - 2.38"	98079		Comin	g Soon	
*	PES2CTSDB	04333	1/2 - 2	0.63" - 2.13"	98078		Comin	g Soon	
*	PES2DBM	04334	-	20 - 63 mm	98124		Comin	g Soon	<b>E</b>

PE Squeeze Tools conform to ASTM F1041 and F1563.

NOTE: It is strongly recommended to use a static grounding device with PE Squeeze Tools. Use grounding device #04621 on p. 35 as a precaution against static build-up, dissipate charge and minimize the possibility of ignition.

#### **ACCESSORIES**

Catalog No.	Item Code	Description
PES4CCST	98381	Color-Coded Stops with 4" SDR9
PES4CASE	98299	Tool Case
PES4STOP	98094	Standard Stops - Imperial
PES4MM	98121	Standard Stops - Metric



New design removes operator pain points with its reduced weight and durable construction, plus the specially designed, hand placement areas for lifting. To reduce user frustration, the ASTM squeeze and release rates are also adhered to the tool body, eliminating the need to find the manual.





Control Valve



PES4DB

# PE Squeeze Tools - Hydraulic, Mid-Duty

#### **FEATURES**

- Mid-duty 8" Hydraulic PE Squeeze Tool.
- Exerts 50,000 lb. (222,400 N) of force onto the pipe.
- PES8H comes standard with a single acting manual hydraulic pump.
- Positive stops prevent pipe damage caused by over-clamping.
- Easy to use in line because bottom bar swings open to fit around pipe.

Catalog	Item	Ca	apacity	P: (0DP 0/ / )	He	ight	We	ight
No.	Code	in-nom.	Actual O.D.	Pipe/SDR Stop(s)	in	mm	lbs	kg
△ PES8H*	04309	3 - 8	89 - 219 mm	98319 & 98320 pair of each	28	<i>7</i> 11	233.0	105.9
△ PES8HMETRIC*	04707	-	63 - 200 mm	98355, 98360 & 98319SO pair of each	28	711	233.0	105.9




METRIC

NOTE: It is strongly recommended to use a static grounding device with PE Squeeze Tools. Use grounding device #04621 on p. 35 as a precaution against static build-up, dissipate charge and minimize the possibility of ignition.

#### **ACCESSORIES**

Catalog No.	Item Code	Description
FCVPES8H	94317	Flow Control Valve for PES8H







# Bear Hug<sup>™</sup> PE Squeeze Tool -Hydraulic, Heavy-Duty

#### **FEATURES**

- Modular PE squeeze tool system allows choice of manual hydraulic or air-over-hydraulic pump operation.
- Double bar design for squeeze confidence.
- Massive 83,400 lb. (371,000 N) squeeze force.
- Weight conscious REED design is almost 100 pounds (45 kg) less than competitive model.
- Includes two sets of color-coded pipe stops for North America Imperial (PES8BT) or metric (PES8BTM) pipe sizes.
- Maximize tool efficiency by using clean air through an FRL such as PESFRLA.

Catalog	Item Code	Capacity	Description	Hei	ight	Weight	
No.	Code	Jupusti	2000	in	mm	lbs	kg
△PES8BT*	04328	3" - 8"	Base Tool for Bear Hug™	33	838	175	79.5
△PES8BTM*	04715	90- 225 mm O.D.	Metric Bear Hug™ Base Tool for Metric Pipe	33	838	175	79.5



\*Model ships freight.

PE Squeeze Tools conform to ASTM F1041 and F1563.

NOTE: It is strongly recommended to use a static grounding device with PE Squeeze Tools. Use grounding device #04621 on p. 35 as a precaution against static build-up, dissipate charge and minimize the possibility of ignition

#### **PUMP - REQUIRED FOR TOOL OPERATION**

Catalog	Item	Description	We	ight
No.	Code		lbs	kg
△ PESMPA	04329	2-stage Hand Pump	35	15.9
△ PESAPA	04330	Air-over-Hydraulic Pump		13.6

#### **ACCESSORY**

Catalog No.	Item Code	Description
PESFRLA	04331	Filter-Regulator-Lubricator
PEGR7	04621	Static Grounding Device
PES8BHLG	98390	Imperial Stops, Large
PES8BHSM	98391	Imperial Stops, Small-Medium
PESBHMM11	98392	Metric Stops - SDR 11
PESBHMM17	98393	Metric Stops - SDR 17



**PESMPA** 







# **Guillotine Pipe Cutters**

#### **FEATURES**

- · Manual, guillotine style cutter slices smoothly through PE, including HDPE.
- All aluminum construction results in greater rigidity and lighter tool with 22%+ weight reduction versus prior HPĆ8 model.
- Greater pipe capacity of HPC8+, up to 9.06" O.D. fits true 8" DIPS and IPS for PE.
- · Aluminum rails and crosshead have a hard anodized finish to reduce wear on sliding surfaces.
- Superior cuts with USA made blade.

	Catalog	Item	Pipe Capaci	ty		Len	gth	We	ight
	No.	Code	in-nom.	actual O.D. mm	Application	in	mm	lbs	kg
1	△ HPC4+	04605	1 <sup>1</sup> / <sub>2</sub> - 4 DIPS & IPS	50 - 125	PE	18.6	472	11	4.99
	△ HPC8+	04609	3 - 8 DIPS & IPS	90 - 230	PE	29.6	752	27.4	12.4
	△ HPC12 *	04612	4 - 12	114 - 350	PE	51	1295	100	45.5

\*Model ships freight.

HPC models cut PE only and will not cut PVC or PP (polypropylene)

NOTE: It is strongly recommended to use a static grounding device with Universal Pipe Cutters. Use grounding device #04621 on p. 35 as a precaution against static build-up, dissipate charge and minimize the possibility of ignition.

#### REPLACEMENT BLADES

Catalog No.	Item Code	Description
△ HPC8B	40027	HPC8 Blade
△ HPC4B	40329	HPC4 Blade
△ HPC12B	94903	HPC12 Blade







# **Universal Pipe Cutters for PE**

#### **FEATURES**

- Special blades and blade guard for cutting PE.
- Includes all the parts for successful PE cuts.

Catalog	Item	Pipe C	apacity	Gross Weight		
No.	Code	in-nom.	actual O.D. mm	lbs	kg	
UPC836APE*	07517	8 - 36	200 - 1000	101	45.9	
UPC848APE*	07518	8 - 48	200 - 1300	106	48.2	



\*Model ships freight.

NOTE: It is strongly recommended to use a static grounding device with Universal Pipe Cutters. Use grounding device #04621 on p. 35 as a precaution against static build-up, dissipate charge and minimize the possibility of ignition Universal Pipe Cutters and Accessories - p. 14

# REPLACEMENT BLADES

Catalog	Item	Description	Pipe I	Diameter						
No.	Code	2000.1511011	in	mm						
UPCSTEEL4	97519	Carbide-tipped 4" Blade cuts up to 23/32" (18.3 mm) PE wall thickness	6 - 8	150-200						
UPCSTEEL6	97520	Carbide-tipped 6" Blade cuts up to 1 <sup>23</sup> / <sub>32</sub> " (43.7 mm) PE wall thickness	8 - 48	200-1300						
UPCPE8	97521	8" Blade cuts up to 2 <sup>23</sup> / <sub>32</sub> " (69 mm) wall thickness	26 - 48	660-1300						



in use



# **PLAS In-Line Rotary Pipe Cutters**

#### **FEATURES**

- Safe to use as it creates no dust and chips fall where they are cut. There is no danger of chips being blown well into pipe.
- Only 6" 8" clearance needed to turn PLAS tool around pipe.
- Cuts out-of-round pipe because of spring loaded nuts.
- With PVC models, simultaneously cut and bevel PVC using cutoff blade and bevel blade.
- Inexpensive tool for contractors to make a cut for a tie-in or pipe break and then get the line back in use. Reduce overall

	Catalog	Item	Pipe Capacity		Sections		Weight	
	No.	Code	in-nom.	actual O.D. mm	Used	Application*	lbs	kg
)	△ PLAS1	04470	6 - 12	160 - 335	А, В, С	PVC SCH. 40, PVC C900 & C905	52	23.6
	△ PLAS1PE	04474	6 - 12	160 - 335	A, B, C	PE, HDPE	52	23.6
7	△ PLAS2	04475	14 - 18	355 - 500	B, C (2), D	PVC SCH. 40, PVC C900 & C905	57	25.9
	△ PLAS2PE	04477	14 - 18	355 - 500	B, C (2), D	PE, HDPE	57	25.9
	△ PLAS3	04480	14 - 24	355 - 630	B, C (3), D	PVC SCH. 40, PVC C900 & C905	62	28.2
	△ PLAS3PE	04483	14 - 24	355 - 630	B, C (3), D	PE, HDPE	62	28.2
	△ PLAS4	04485	14 - 28	355 - 800	B, C (4), D	PVC SCH. 40, PVC C900 & C905	68	30.9
	△ PLAS4PE	04487	14 - 28	355- 800	B, C (4), D	PE, HDPE	68	30.9

# **PLAS Hand-Over-Hand Rotary Pipe Cutters**

#### **FEATURES**

- Excellent for cutting PVC or PE pipe in-trench or above ground.
- Attached handles permit fast hand-turning about half the cutting time of a regular PLAS cutter.
- Leaves a disposable remnant (not dust or chips) that is easy to
- With PVC models, simultaneously cut and bevel PVC using cutoff blade and bevel blade.
- Simple to transport and fast to use on PE and PVC.

Catalog	Pipe Capacity		Sections		Weight		
No.	Code	in-nom.	actual O.D. mm	Used	Application*	lbs	kg
△ PLASOH	04463	4 - 8	106 - 240	E (2)	PVC SCH. 40, PVC C900 & C905	21	9.6
△ PLASOHPE	04464	4 - 8	106 - 240	E (2)	PE, HDPE	21	9.6
△ PLASOH12PE	04468	4 - 12	106 - 335	E (2), B (1)	PE, HDPE	52	23.6
△ PLASOH12	04469	4 - 12	106 - 335	E (2), B (1)	PVC SCH. 40, PVC C900 & C905	52	23.6

PLASOHPE with FPV20 vise

PLASOH using PLASPVCB blade

PLASOH Hand-Over-Hand in use





PLASOH

#### \*Specific Limitations for PE:

EXCLUSIVE

up to 14" pipe (355 mm) - 2" (51 mm) wall thickness up to 18" pipe (500 mm) - 1 \(^1/2\)" (38 mm) wall thickness up to 28" pipe (800 mm) - 1" (25.4 mm) wall thickness Applies to ALL PLAS models







# Plastic Pipe Joiners for Solvent Cement Connections

# FOR BRANCH CONNECTIONS PPJFA IS THE SOLUTION

#### **FEATURES**

- Controlled feed by user prevents over-insertion.
- Efficiently connect 4" 12" (114 324 mm) PVC solvent cement joints using the PVC pipe joining tool and individually sized saddles.
- PPJFA Fitting Attachment is required for solvent cement branch connections.

Catalog Item	A Pared	Pipe	Capacity	Weight		
No.	Catalog Item No. Code	Application	in-nom.	actual O.D. mm	lbs	kg
PPJ	04446	Solvent Cement Connection	4 - 12	114 - 324	44.0	20.0
PPJFA	04439	Fitting Attachment for Solvent Cement Connection	4 - 12	114 - 324	39.0	17.7

#### **SADDLES**

Catalog No.	Item	Pipe C	apacity	Wei	ght
	Code	in-nom.	actual O.D. mm	lbs	kg
PPJ4S	04442	4.5	114	4.0	1.8
PPJ6S	04444	6.6	168	4.5	2.0
PPJ8S	04447	8.8	224	6.0	2.7
PPJ10S	04448	10.8	273	7.0	3.2
PPJ12S	04449	12.8	324	7.0	3.2













NOTE: Fitting attachment (PPJFA) and saddles sold separately from PPJ.



# Plastic Pipe Joiners for Gasketed Pipe

#### **FEATURES**

- Controlled feed by user prevents over-insertion.
- Easily join or separate gasketed 4"-16" (114 434 mm) PVC pipe using the PPJ pipe joiner tool and PPJVS universal saddles.
- Safe, portable solution for joining pipe without damage to gasket or pipe.
- Alignment system allows best control for pipe joining.

Catalog Item			Capacity	Wei	ght	
No.		in-nom.	actual O.D. mm	lbs	kg	
PPJ	04446	Gasketed Pipe	4 - 16	114 - 434	44.0	20.0
PPJVS	04441	Saddles for Gasketed Pipe (one pair)	4 - 16	114 - 434	8.0	3.6



NOTE: PPJVS sold separately from PPJ.









# Feed Tap™ Drilling Machine

#### **FEATURES**

- Match the kit to the application considering size, threads and pipe.
- Preferred tool for PVC taps using independent feed control and shell cutters for PVC and PE.
- Superior performance and life of the heavy-duty Carbide Tipped Shell Cutters.
- Coupon Retaining Pilot Drill Bit with proven technology provides reliable results for holding the coupon.
- All units are shipped in an impact-resistant, compact case.

Catalog	Item					
No.	Code	Description	lbs	kg		
△ FTB	09160	Feed Tap™ Base Machine	27.0	12.3		
△ FT2000CC110	09161	AWWA/110 Compression Feed Tap Kit 3/4" - 2"	36.0	16.4		
△ FT2000	09162	AWWA Feed Tap Kit <sup>3</sup> /4" - 2"	33.0	15.0		
△ FT2000UNIV	09165	Complete Feed Tap Kit <sup>3</sup> /4" - 2"	39.0	17.7		
△ FT2000CCNPT	09166	AWWA/110 Comp <sup>3</sup> /4" - 1" NPT; 1 <sup>1</sup> / <sub>2</sub> " - 2" Feed Tap Kit	34.0	15.5		
△ FT1000CC110	09167	AWWA/110 Comp Feed Tap Kit <sup>3</sup> /4" - 1"	29.0	13.2		
△ FTP2000UNIV	09168	Feed Tap Kit <sup>3</sup> /4" - 2" for Plastic Pipe Only	41.0	18.6		
△ FTBB	09169	Feed Tap™ Main Unit, CRPD25 and TMTC6 – no case	9.0	4.1		

NOTE: Feed  $Tap^{TM}$  is designed to be used with corporation stops and bronze gate valves up to 2". To tap through a 2" iron body gate valve, one 1" NPT female x 2" NPT male bushing is REQUIRED. Feed  $Tap^{TM}$  not to be used on gas lines.

Mechanical Hot Tapping Machine on p. 87 is recommended for steel pipe.

#### **CORPORATION ADAPTERS**

Catalog Item Description		Description	We	ight
No.	Code	Description	lbs	kg
FT75CC110	09170	3/4" AWWA and 110 Comp	0.60	0.27
FT100CC110	09171	1" AWWA and 110 Comp	0.55	0.25
FT150	09172	1 <sup>1</sup> /2" AWWA	1.20	0.55
FT150110	09173	1 <sup>1</sup> /2" 110 Comp	1.35	0.61
FT200	09174	2" AWWA	1.40	0.64
FT200110	09175	2" 110 Comp	1.40	0.64
FT150NPT	99109	1 <sup>1</sup> /2" NPT	0.80	0.36
FT200NPT	99112	2" NPT	0.80	0.36
FT75NPT	99117	<sup>3</sup> /4" NPT	0.45	0.20
FT100NPT	99118	1" NPT	0.45	0.20

#### **HEAVY-DUTY SHELL CUTTERS FOR CAST/DUCTILE IRON**

Catalog	Item	Shell	Corp.	Cutting	We	ight
No.	Code	Size	Stop Size	Depth	lbs	kg
△ FTSC688	99132	11/16"	3/4"	1.875"	0.09	0.04
△ FTSC875	99134	7/8"	1"	1.875"	0.15	0.07
△ FTSC1438	99137	1 7/16"	1 <sup>1</sup> /2"	2"	0.41	0.19
△ FTSC1750	99138	1 3/4"	2"	2"	0.57	0.26

#### **PVC/PE SHELL CUTTERS, PL SERIES**

Catalog	Item	Shell	Shell Corp. Stop Size		We	ight
No.	Code	Size	Gurp. Stup Size	Wall Thickness	lbs	kg
PL688	04385	11/16"	3/4" NPT & AWWA	1 1/8"	0.2	0.1
PL875	04386	7/8"	1" NPT & AWWA	1 1/8"	0.2	0.1
PL1438	04387	1 <sup>7</sup> /16"	1 <sup>1</sup> /2" NPT & AWWA	1 1/8"	0.5	0.2
PL1750	04392	1 3/4"	2" NPT & AWWA	1 1/8"	0.7	0.3

#### **ACCESSORIES**

Catalog No.	Item Code	Description
FTPLAA	04423	Arbor Assembly (adapter) used with 1 <sup>1</sup> /2" & 2" PVC/PE Shell Cutters, PL1438 & PL1750
FTPLSAA	94198	Coupling Nut (adapter) used with 3/4" and 1" PVC/PE Shell Cutters
CRPD25	99129	1/4" diameter Carbide Tipped Coupon Retaining Drill Bit







Manual Feed



PL688 FTPLSAA & PL688 attaching to coupling nut





# DM2100B Smooth Jaw Wrenches Star Feed Handle p. 83

# **Drilling Machines**

#### **FEATURES**

- Drilling Machines have a quick clamp feed mechanism requiring little adjustment.
- These machines are more compact, thus requiring less clearance than other models.

Catalog	Item Size		Gross	Weight
No.	Code	3126	lbs	kg
△ DM2100B	09301	Base Only	49.5	22.5
△ DM1100	09302	3/4" - 1" AWWA	53.0	24.1
△ DM2100BSPT	09308	<sup>3</sup> / <sub>4</sub> " - 2" BSPT	55.5	25.2
△ DM2100	09312	<sup>3</sup> /4" - 2" AWWA	55.5	25.2
△ DM2100NPT*	09315	3/4" - 2" NPT Corp Stops	55.5	25.2
△ DM2100110 *	09317	3/4" - 2" 110 Compression	55.5	25.2
△ DM2100CCNPT	09318	<sup>3</sup> /4" - 1" AWWA, 1 <sup>1</sup> /2" - 2" NPT	55.5	25.2
△ DM2100UNIVERSAL	09321	<sup>3</sup> / <sub>4</sub> " - 2" AWWA & NPT	60.0	27.3

<sup>\*</sup>Extended boring bar (#99390) needed for 2" iron body gate valves.

#### **D SERIES DRILL BITS FOR CAST/DUCTILE IRON**

Catalog	Item	Drill Size	Corp. Stop Size	We	ight
No.	Code	D1111 5126	001 p. 310 p 3126	lbs	kg
D688	04380	11/16"	3/4" NPT & AWWA	0.3	0.1
D875	04381	7/8"	1" NPT	0.5	0.2
D938	04382	<sup>15</sup> /16"	1" AWWA	0.6	0.3

#### **PVC/PE SHELL CUTTERS, PL SERIES**

Catalog Item Shell			Corp. Stop Size	Cut Max. Wall	We	ight
No.	Code	Size	001p. 010p 0120	Thickness	lbs	kg
△ PL688	04385	11/16"	3/4" NPT & AWWA	1 <sup>1</sup> /8"	0.2	0.1
△ PL875	04386	7/8"	1" NPT & AWWA	1 <sup>1</sup> /8"	0.2	0.1
PL1438	04387	1 <sup>7</sup> /16"	1 <sup>1</sup> /2" NPT & AWWA	1 <sup>1</sup> /8"	0.5	0.2
PL1750	04392	1 3/4"	2" NPT & AWWA	1 <sup>1</sup> /8"	0.7	0.3

#### HEAVY-DUTY CARBIDE-TIPPED HOLE CUTTERS FOR CAST/DUCTILE IRON

Catalog	Item	Hole Saw	Corp. Stop Size	We	ight
No.	Code	Size	001 p. 310 p 3126	lbs	kg
△ HDHS1438	04354	1 <sup>7</sup> /16"	1 <sup>1</sup> / <sub>2</sub> " NPT & AWWA	0.4	0.2
△ HDHS1750	04355	1 3/4"	2" NPT	0.5	0.2
△ HDHS1875	04356	17/8"	2" AWWA	0.6	0.3



DM2100B In use on PE



PL Series shell cutters easily bore through even the heaviest wall PVC/PE pipe as they cut through service saddles. They retain the coupon on most cuttings.



Heavy-duty Drilling Machine is compact and lightweight to make up to 2" saddle taps. REED offers many different options to meet individual customer needs.

# **More Drills, Adapters & Cutters**

#### PILOT DRILL

Catalog	Catalog Item Description		We	ight	
No.	Code	Description	lbs	kg	
△ HSPD	04561	<sup>1</sup> /4" Pilot Drill Bit	0.5	0.2	
CRPD25	99129	<sup>1</sup> /4" Carbide-tipped Coupon Retaining Pilot Drill Bit	0.05	0.02	

#### ADAPTERS FOR DRILLS, HOLE CUTTERS & SHELL CUTTERS

Catalog	Item	Fia	We	ight	
No.	Code	Fits	lbs kg		
△ DMHSA	08413	1 <sup>1</sup> /2" & 2" Shell & Hole Cutters	0.4	0.2	
DMAPVC	94150	3/4" & 1" PVC Shell	0.5	0.2	
HSAS	98457	3/4" and 1" Hole Cutter Adapter	0.45	0.2	
DMDA75	98461	<sup>3</sup> /4" for D688	0.4	0.2	
DMDA100	98462	1" for D875 & D938	0.5	0.2	
DMCA75EXT	98481	<sup>3</sup> /4" Extended	0.4	0.2	
DMCA100EXT	98482	1" Extended		0.3	
DMAPVCEXT	98489	3/4" & 1" PVC Extended	0.6	0.27	

#### **DRILLING MACHINES - CORPORATION ADAPTERS**

Catalog	Item	Fits	We	ight	
No.	Code	rits	lbs kg		
DMCA75	08423	3/4" AWWA	2.2	0.1	
DMCA100	08424	1" AWWA	2.2	0.1	
DMCA150	08425	1 <sup>1</sup> /2" AWWA	1.0	0.5	
DMCA200	08426	2" AWWA	1.1	0.5	
DMCA150NPT	08428	1 <sup>1</sup> /2" NPT	0.8	0.4	
DMCA200NPT	08429	2" NPT	0.8	0.4	
DMCA110150	08431	1 <sup>1</sup> /2" Mueller® 110 Comp	1.3	0.6	
DMCA110200	08432	2" Mueller® 110 Comp	1.3	0.6	
DMCA125BSPT	08434	1 <sup>1</sup> /4" BSPT Corp Adapter	2.2	1.0	
DMCA150BSPT	08435	1 <sup>1</sup> /2" BSPT Corp Adapter	0.8	0.4	
DMCA200BSPT	08436	2" BSPT Corp Adapter	0.8	0.4	
DMCA100IPS	98499	1" IPS	0.8	0.4	

#### **BORING BARS**

Catalog No.	Item Code	Fits
DM1100BB	99304	Boring Bar
DM11BBEXT	99390	Boring Bar, Extended for 2" Iron Body Gate Valves

#### **CUTTER/BIT SELECTION CHART**

Select the proper cutter for the proper type of pipe.

Catalog	Item		Water Main Type			
No.	Code	Size	PE/PVC	Cast Iron	Cement-Lined Ductile	
D688	04380	11/16"		X	X	
D875	04381	7/8"		X	X	
D938	04382	<sup>15</sup> /16"		X	X	
PL688	04385	11/16"	Х			
PL875	04386	7/8"	Χ			
PL1438	04387	17/16"	X			
PL1750	04392	1 3/4"	Χ			
HDHS1438	04354	17/16"		X	X	
HDHS1750	04355	1 3/4"		Χ	X	
HDHS1875	04356	17/8"		X	X	





# **Direct Tapping Machine**

#### **FEATURES**

- Drill and tap water mains while they remain under pressure.
- · Lightweight yet strong, corrosion-resistant aluminum frames are easy to carry and set-up.
- Pressure relieving valve allows for a one-step operation making it simple to use.
- Modular design allows fast and simple conversion to drilling machine.

	Catalog	Item	0:	Pipe Di	iameter	Gross	Weight
No.	Code	Size	in-nom.	actual O.D. mm	lbs	kg	
	△ TM1100 *	09300	3/4" - 1"	4 - 48	100 - 1300	101.8	46



\*Model ships freight.

#### **DRILL TAPS**

Catalog	Item Drill Throad Pipe		Weight			
No.	Code	Size	Thread	Material	lbs	kg
DT75	04390	3/4"	CC	Cast/Ductile	1.1	0.5
DT100	04391	1"	CC	Cast/Ductile	1.3	0.6
DT75P	04396	3/4"	CC	C900 PVC	1.0	0.5
DT100P	04397	1"	CC	C900 PVC	1.4	0.6

#### **TAPPING SADDLES**

Catalog No.	Item Code	Description
TS12	98438	12" Saddle
TS6	98439	6" Saddle
TS8	98440	8" Saddle
TS10	98441	10" Saddle
TS4	98442	4" Saddle
TS16	98443	16" Saddle
TS18	98444	18" Saddle
TS20	98445	20" Saddle
TS24	98446	24" Saddle
TS42	98448	42" Saddle
TS48	98449	48" Saddle

#### **TAPPING COMPOUND**

Catalog No.	Item Code	Description
TMTC	98425	16 oz. (.45 kg) resealable can
TMTC6	99140	6 oz. (170 g) squeezable bottle



REED's Tapping Machine is a better value than the competition and is made in the USA. TM1100 ships with all necessary parts, including the corp insertion tools. Plus, by ordering the saddles and drill taps separately, one only needs to purchase the right sizes for the job. Additionally, the Direct Tapping Machine can be converted to a drilling machine for up to 2" saddle taps, thus saving money over the purchase of an additional machine.







Food-grade compound that does not contaminate water, making this compound environmentally friendly.

# **Combination Drilling/Tapping Machines**

#### **FEATURES**

- Modular design allows fast and simple conversion back and forth from tapping to drilling machine.
- · Quick clamp feed mechanism requires little adjustment, saving time for the operator.
- Compact design requires less digging as radius = 32" which is less than competitor models.

Catalog Iten			Pipe Diameter		Gross Weight	
No.	Code	Description	in-nom.	actual O.D. mm	lbs	kg
△ CDTM1100 *	09304	<sup>3</sup> /4" - 1" Tap & Drill	4 - 48	100 - 1200	114.4	52.0
△ CDTM2100 *	09314	<sup>3</sup> /4" - 1" Tap, <sup>3</sup> /4" - 2" Drill	4 - 48	100 - 1200	116.5	53.0
△ CDTM2100110 *	09323	CDTM2100 with 110 Adapters <sup>3</sup> /4" - 1" Tap <sup>3</sup> /4" - 2" Drill	4 - 48	100 - 1200	116.5	53.0



\*Model ships freight.

Taps, Bits and Cutters - p. 44 - 46

#### **CONVERSION KITS**

Catalog No.	Item Code	Description
CDTM1CONVN	09306	TM1100 to CDTM1100
△ CDTM2CONVN	09316	TM1100 to CDTM2100



Why REED? One combination machine assembles as a drilling machine or a direct tapping machine. Offers a cost savings versus the purchase of separate machines.



CDTM2100

# **PVC/PE Drilling Machines**

#### **FEATURES**

- Drill through the pipe wall while the system is under pressure by manual power only.
- Drill travel can handle PVC, C900 and PE wall thicknesses up to  $1 \frac{1}{8}$ ".
- Steel parts are plated or powder epoxy coated for corrosion resistance.

Catalog	Item	Size	Weight		
No.	Code	3126	lbs	kg	
△ DMPVCBASE	04401	3/4"- 1"	3.7	1.7	
△ DMPVC	04402	3/4" - 1"	8.4	3.8	
△ DMPVC COMPLETE	04404	3/4" - 1"	11.0	5.0	
△ DMPVC3/4	04418	<sup>3</sup> / <sub>4</sub> " Drilling Only	4.0	1.8	
△ DMPVC1	04420	1" Drilling only	4.0	1.8	

#### **PVC/PE SHELL CUTTERS, PL SERIES**

Catalog	Item	Shell	Corp. Stop Size	Cuts Max Wall		
No.	Code	Size	001p. 010p 0120	Thickness	lbs	kg
△ PL688	04385	11/16"	3/4" NPT & AWWA	1 <sup>1</sup> /8"	0.2	0.1
△ PL875	04386	7/8"	1" NPT & AWWA	1 1/8"	0.2	0.1

Larger PL1438 and PL1750 do not fit the DMPVC models.

#### **CORPORATION ADAPTERS**

Catalog	Item Code	Fits	Weight		
No.			lbs	kg	
DMCA75PVC	04426	<sup>3</sup> / <sub>4</sub> " AWWA	1.5	0.7	
DMCA100PVC	04427	1" AWWA	1.1	0.5	
DM75CONV	98472	<sup>3</sup> /4" NPT - AWWA Converter	0.4	0.2	
DM100CONV	98473	1" NPT - AWWA Converter	0.6	0.3	









Cordless Power Drives for Tapping and Drilling p. 49

MH30

MH26

# **Power Units for Tapping/Drilling**

#### **FEATURES**

- · Add power to your drilling and tapping, and save hours of hand-cranking.
- Electric models use standard 110V source.

7	Catalog	Catalog Item Pages Internal		Weight		
	No.	Code	Description	lbs	kg	
	601PDTAP	05246	601PD Tapper with <sup>13</sup> /16" Adapter	17.0	7.7	
	△ 700PDTMPDA	05276	700PD and TMPDA Adapter	34.0	15.5	

Power Drives - p. 62 - 63

#### **ACCESSORIES**

Catalog	Item Code	ltem	Weight		
No.		Description	lbs	kg	
PDGFI	05277	Ground Fault Interrupter	0.8	0.4	
TMPDA	08430	<sup>13</sup> /16" Adapter Only	4.0	1.8	

Power Drive GFI - p. 63

700PDTMPDA







#### **FEATURES**

- Open drain covers and manhole covers with ease; choose from three different manhole hook lengths.
- Handle to head hooks offered in same plane or 90-degree rotation, depending on operator preference.
- · Heavy-duty, made in USA manhole cover tool designed to handle stubborn loads.

Catalog	Item	Hook to Handle		Length		Weight	
No.	Code	Relationship	in	mm	lbs	kg	
MH26*	02301	Same plane	26	650	3.3	1.5	
MH30*	02302	Hook 90° to handle	30	760	4.0	1.8	
MH36*	02303	Same plane	36	900	4.3	2.0	

EXCLUSIVE FEATURE: Powder-coated surface

# **Fiberglass Probe Rod**

#### **FEATURES**

in use

- Safely locate pipe or utility lines with non-conductive rod.
- Zinc-plated, steel tip for durability.

Catalog	Item Code	Paradada.	Weight		
No.		Description	lbs	kg	
△ FSPR4	02960	Fiberglass Soil Probe Rod 4 ft.	0.7	0.3	



FSPR4

**TMPDA** 

Heavy-duty construction and made in USA quality result in durable tools.

EXCLUSIVE

# **Cordless Power Drive** for Tapping & Valve Exercising

#### **FEATURES**

- Adapts for tapping/drilling or valve exercising, with a quick drophead change.
- Provides plentiful torque without all the weight just 15 lbs (6.8 kg).
- Safety first! Motor kick-off feature if unit experiences sudden jolt or torque burst.
- Power paddle switch stops almost immediately when released.
- · Convenient carrying handle offers support for valve turning.
- Power source is Bosch® angle grinder. User to provide 18V Bosch® battery, sold separately.

Catalog No.	Item Code	Description	Weight		
		Description	lbs	kg	
CPDWW	05258	Cordless Power Drive for Waterworks Use - bare tool only, no battery	15	6.8	

#### **ACCESSORIES**

	Catalog Item Description		Weight		
	No.	Code	Description	lbs	kg
	△ CPDWWCNT	05295	Digital Counter Assembly for CPDWW	2	0.9
	TMPDA	08430	<sup>13</sup> /16" Adapter only	4	1.8
	VOKUCLUTCH*	05287	Utility Clutch with Over Torque Protection	7.5	3.4
-	CPDWWLVHN	05296	Leverage Handle for CPDWW	3.7	1.7

<sup>\*</sup>See valve key options online



Lightweight unit with a compact shape offers cordless power for tapping and drilling or for valve exercising.







**TAPPING** 



VOKU700PD

# **Valve Operator**

#### **FEATURES**

- Add power to valve exercising and maintenance work with this compact, easy-to-transport system.
- Utility Clutch offers over torque protection and adjustable torque setting feature.
- Individuals working alone can isolate a leak by shutting multiple valves easily with this time-saving tool.
- Accepts Valve Keys with 1" square shafts.

Catalog	Item Code	Description	Gross Weight		
No.		Description	lbs	kg	
△VOKU700PD	05290	Kit includes 700PD Electric Power Drive, VOKUCLUTCH Utility Clutch, 2" Valve Key and Extension	63.8	29	

#### **ACCESSORIES**

Catalog	Item Description	Description	We	ight
No.		Description	lbs	kg
△VOKCNT	05291	Digital Counter	1.6	0.7
VOKCCASE	05294	Case for Digital Counter	1.1	0.5











#### **FEATURES**

VOKCNT

- Used for valve exercising with portable power drive.
- Drive socket accepts 1" square shafts, including REED Valve
- Safety first as utility clutch has over torque protection.
- Factory set torque of 150 lb-ft (203 Nm) with adjustable torque limits of 7 to 204 lb-ft (10-277 Nm).
- Mechanism is permanently lubricated and sealed for continued clutch performance.

Catalog	Item Code	Description	Weight		
No.		Description	lbs	kg	
VOKUCLUTCH	05287	Utility Clutch with Over Torque Protection	7.5	3.4	



VOKUCLUTCH

# Valve & Curb Keys

#### **FEATURES**

- · Compact size fits in crowded utility trucks, behind pickup seats, or in car trunks.
- · Heavy gauge, mechanical steel tubing shafts support a maximum torque of 200 lb-ft.
- Wide choice of attachable tools allows users to customize to their systems.
- Made in USA, REED valve keys feature strong welds at critical points.
- As a safety feature, REED valve keys bend before they break.
- Use manually with included handle or add REED CPDWW or VOKU700PD with utility clutch for power option.

Catalog	Item	Description	Closed	Length	Open Length		Weight	
No.	Code	Description	in	mm	in	mm	lbs	kg
VKA	02340	Valve Key for 2" Operating Nut, Adjustable Length	45	1143	81	2057	14.4	6.5
VKP	02341	Pivoting Valve Key for 2" Operating Nut, Adjustable Length	46.5	1181	82	2083	16	7.3
VKP10	02345	Pivoting Valve Key with 3 ft. Extension for 2" Operating Nut, Adjustable Length	46.5	1181	118	2997	21	9.5
VK2CK1	02346	Main Valve Key + 1" Curb Key	45	1143	81	2057	14.4	6.5
VK2CK2	02347	Main Valve Key + 2" Curb Key	45	1143	81	2057	14.5	6.6
VK3CK1WHL	02353	Main Valve Key + 1" Curb Key + valve wheel 2 prong tool	45	1143	81	2057	15.3	7.0
VK3CK1ROD	02356	Main Valve Key + 1" Curb Key + $\frac{3}{8}$ " slotted tool for curb box rods	45	1143	81	2057	18.7	8.5
VK3CK1CK2	02357	Main Valve Key + 1" Curb Key + 2" Curb Key	45	1143	81	2057	18.4	8.4
VK3CK1EXT	02358	Main Valve Key + 1" Curb Key + Extension shafts for additional 6' reach	45	1143	151.6	3850	25.7	11.7
VK3CK1EXT3	02366	Main Valve Key + 1" Curb Key + 3' Extension Shaft	45	1143	117.8	2991	19.4	8.8
VK6KIT	02368	Kit contains parts to make all VK2 and VK3 variations, using the VK3 uppershaft. VK6KIT contains 32340 (8) and (1) each 92339, 92347, 92342, 92346, 92345, 92349, 92358, 92360	45	1143	151.6	3850	42.5	19.3
VKP3CK1CK2	02369	Pivoting Valve Key + 1" Curb Key + 2" Curb Key	46.5	1181	82	2083	20.1	9.1

#### **ACCESSORIES**

Catalog	Item	Description	Closed Length		Open Length		Weight	
No.	Code		in	mm	in	mm	lbs	kg
VKPLS	92344	Lower Shaft with Pivot Key Head	43.5	1105	-	-	5.8	2.6
VKFHC	92348	Handle with Pentagon Key	26	660	-	-	3.3	1.5
VKEXT3	92351	Valve Key Extension, 3'	39.75	1010	-	-	5.0	2.3
VKEXT	92358	Valve Key Extension, 6'	39.75	1010	73.6	1869	11.3	5.1
VK2LS	92339	Lower Shaft with 2" Valve Key	43.25	1099	-	-	6.0	2.7
VKFHRK	92345	Handle plus Rod Key	40	1016	-	-	3.5	1.6

# **Ratcheting Valve Keys**

#### **FEATURES**

- · Ratchet handle operation reduces back strain and operator fatigue compared with using traditional valve keys.
- Closed size of under 4 foot long means they fit in crowded utility trucks, behind pickup seats, or in car trunks

Catalog No.	Item Code		Closed	Length	Open I	ength.	Weight	
		Description	in	mm	ft/in	mm	lbs	kg
VKRCK1	02349	2" Main Valve Key + 1" Curb Key & Ratchet Handle	45.5	1156	6' 7"	2.01	20.1	9.1
VKREXT	02350	2" Main Valve Key + Extension & Ratchet Handle	45.5	1156	12' 6"	3.81	26.2	11.9
VKR1EXT	02351	1" Square Key + Extension & Ratchet Handle	45.5	1156	12' 6"	3.81	26.8	12.2






**VALVE KEY** MATRIX CHART







# **Meter Box & Curb Box Lid Keys**

#### **FEATURES**

- Keys are plated to resist rust.
- Tough, rust-resistant materials give long life.
- Waterworks lid keys open, lock and lift lids in one single motion.

Catalog	Item Code	tem Danadina		igth	Weight		
No.		Description	in	mm	lbs	kg	
MKF2	02364	Ford® Lg. & Std. Pentagons	5.5	140	0.9	0.4	
MKF324	02367	24" T w/ Std., Slotted Pentagons	24.5	622	2.4	1.1	
MKDT	02375	Ductile T Skeleton	7.0	178	0.8	0.4	
MKH10820	02380	Mueller® 2 Lg. & 1 Std. Pentagon	5.0	127	1.2	0.5	

# **Corporation Stop Key Sockets**

#### **FEATURES**

- Universal slot fits most standard corp stops and meter keys in the field.
- Corporation sockets fo 3/4" 2" corp stops.
- Handy sockets attach to 1/2" drive wrench for quick turns.

Catalog	Item	Burntatu	We	ight
No.	Code	Description	lbs	kg
CSK	02237	Corp Stop Key Socket with Slot Width 0.54"	0.15	0.07
L25	02272	Corp Stop Key Socket with Slot Width 0.48"	0.45	0.20





# **Torpedo Level for Waterworks**

#### **FEATURES**

- Pitch vial for easy and accurate slope measurements.
- V-groove feature for pipes.
- Three, extra strong, rare earth magnets to grab metal surfaces.
- 30° and 45° flat edge tips to measure and transfer angles.
- Thumb screw to lock on conduit and eliminate dog legs.

Catalog	Item	Material	Size	Description	We	ight
No.	Code	Material	3126	Description	lbs	kg
△ LV6WW	06214	Aluminum	0.7" x 1.25" x 6.5"	Waterworks Use	0.3	0.1



# Flare Tools for PE Water Service Lines

#### **FEATURES**

- Flaring tool for medium and high density PE.
- Forms a permanent cold flare on polyethylene tubing.
- · Allows use of standard AWWA flare fittings on CTS PE tubing.
- Hand-operated tool with vise-grip pliers.

Catalog	Item	CTS Tubing	We	ight
No.	Code	in-nom.	lbs	kg
SFPE3/4*	04200	3/4	1.9	0.9
SFPE1*	04202	1	2.2	1.0

\*EXCLUSIVE TOOL

# SFPE3/4

### **PE Water Service Shut-off Tool**

#### **FEATURES**

- "One size fits all" emergency shut-off tool squeezes shut PE water lines.
- Shut-off tool is zinc plated for corrosion resistance.
- Knurled grip catches and holds the pipe.
- Latch at far end holds tool closed until repair is made.

Catalog No.	Item	Pipe Capacity		Length		Weight	
	Code	in-nom.	actual O.D. mm	in	mm	lbs	kg
PESO1	04300	3/4 - 1	19 - 25	18	457	2.7	1.2



# **Standing Shut-off Tool**

#### **FEATURES**

- Stop the flow of water in  $\frac{3}{4}$ " to 1" PE plastic tubes.
- Long, 30 inch handles allow both clamping leverage and reach into pits.
- Perform shut-off from above the ditch.

Catalog No.	Item	Pipe Capacity		Length		Weight	
	Code	in-nom.	actual O.D. mm	in	mm	lbs	kg
△ SSO1C	04281	3/4 - 1	19 - 25	43.5	1105	17.7	8.0

PE Squeeze Tools - p. 36 - 38







# Hammer Flaring Tools for Copper Tubing

#### **FEATURES**

- Make 45-degree flares with these high-quality hammer flaring tools for copper tubing.
- Ideal for use with Type K soft copper tube.
- Hardened and tempered to resist wear.

Catalog	Item	a 71 a	Wei	ght
No.	Code	Copper Tube Size	lbs	kg
HF3/4	06071	3/4"	1.0	0.5
HF1	06072	1"	1.5	0.7
HF1 1/2	06077	1 1/2"	3.2	1.5
HF2	06078	2"	4.9	2.2

#### PRESSURE-RELIEVING HAMMER FLARES

Catalog	oa Item	Item Copper Tube Size	Len	gth	Weight		
No.			in	mm	lbs	kg	
PRHF3/4	06073	3/4"	7.5	191	2.0	0.9	
PRHF1	06074	1"	7.5	191	2.3	1.0	

# **Rerounding Tools**

#### **FEATURES**

- Compression fittings rely on round copper tubing and these tools help restore a round shape to the tubing.
- Steel construction for endurance.
- Rerounds CTS copper tube size.
- For safety, use with a soft-faced, brass hammer.

Catalog	Item Code	Copper Tube Size	Len	gth	Weight		
No.			in	mm	lbs	kg	
RR3/4	06081	3/4"	6	152	0.7	0.3	
RR1	06082	1"	6.5	165	1.3	0.6	
RR1 1/2	06084	11/2"	8	203	2.8	1.3	
RR2	06085	2"	9	229	5.4	2.5	



## **Brass Hammer**

#### **FEATURES**

• Shock-absorbing brass hammer.

Catalog	Item	Weight		
No.	Code	lbs	kg	
HAM3	06088	2.8	1.3	

# **Copper Shut-off Tools**

#### **FEATURES**

- Tools shut-off and reshape soft copper tube service lines.
- · Redesigned with detachable, ratchet drive handle, shut-off tools store compactly in a heavy-duty case.
- Support handle can be positioned in two different, perpendicular angles for job demands.
- CSO1R features steel castings to provide superior tool strength.
- Hard anodized, aluminum castings of CSO2R reduce tool weight and give long service life.

Catalog	Catalog Item Tube Capac		apacity	Weight	
No.	Code	in-nom.	actual O.D. mm	lbs	kg
△ CSO1R	08201	3/4 - 1	19 - 25	10.5	4.8
△ CSO2R	08203	1 <sup>1</sup> / <sub>4</sub> - 2	32 - 51	15.6	7.1







Handle

# Round It® Straightener/Rerounder

#### **FEATURES**

- Take the trouble out of handling copper rolls by using REED Round It® tools for straightening and rerounding.
- Provides the needed leverage to guide tube into position for fit-ups.
- Removes mild kinks, frequently preventing the need to cut out a section and to splice-in a short piece.
- Tools will quickly pay for themselves in material, labor and time savings.

Catalog	Item	0	Len	igth	We	ight
No.	Code	Capacity nom.	in	mm	lbs	kg
△ CSR2	08220	1 1/2" & 2"	38	965	22.0	10.0
△ RCR3/4	08226	3/4"	18	457	4.5	2.0
△ RCR1	08227	1"	18	457	4.5	2.0
△ RCR341	08228	3/4" & 1"	18	457	5.5	2.5



Alternate Handle Spot



# Pump Stick® **Cordless Water Transfer Pump**

#### **FEATURES**

- Battery operated pump transfers water at 15 gallons (57 liter) per minute.
- Compatible with different battery brands by changing the battery adapter plate.
- Rugged, contractor grade, impact-resistant glass filled polycarbonate parts and aluminum body for durability and strength.
- Secure, magnetic hose connection provides fast, reliable link.
- · Quick change motor to lessen downtime.
- Multiple screen/filter options to suit the job.

Catalog Item		Description		Weight	
No.	Code	Description		kg	
△CP15-38B	08140	CP15 Pump with 2 ft. Hose and CP15CRSCRN Coarse Screen, Base Model – add a Battery Adapter Plate to fit Operator's Battery	4.5	2.0	
△CP15-38	08141	CP15 Pump Complete with 2 ft. Hose, 18V 4Ah Bosch* Battery & Charger in Case	12.0	5.5	
△ CP15-38E	08144	CP15 Pump - Export Only	6.3	2.9	

<sup>\*</sup>Sold only in US and Canada, due to battery and charger.

#### **BATTERY ADAPTER PLATES**

Catalog No.	Item Code	Description
△ CPAPDEW	98140	Fits most DeWalt® 18V - 20V slide style batteries
△ CPAPMIL	98141	Fits most Milwaukee® 18V slide style batteries
<sup>△</sup> CPAPMAK	98149	Fits most Makita® 18V slide style batteries
△ CPAPBOSCH	98139	Fits most Bosch® 18V slide style batteries



Allows for battery choice







**Meter Pit Pump** 


#### **FEATURES**

- Lightweight PVC construction.
- Rugged construction is ideal for any standing water.

ı	Catalog It		<b>.</b>	Capacity:	Weight	
ı		Code	Description	Ounces per Stroke	lbs	kg
٨	1P175-6	02327	1 <sup>3</sup> /4" x 36" Manual Pump with 72" Hose	35	2.0	0.9

#### REPLACEMENT HOSE

Catalog	ltem		Weight		
No.	Code	Description	lbs	kg	
HOSE175-6	42326	1 <sup>3</sup> /4" X 6' (1829 mm) Replacement Hose for MP175-6	0.8	0.4	



56





# **R12+ Dropheads**

#### **FEATURES**

- R12+ Dropheads ship with longer lasting, high speed steel dies whereas competitor uses alloy dies.
- Precise, segmental dies inside cut an impressive, true thread.
- Drophead with installed dies thread steel and stainless steel pipe.
- Dropheads can be used manually or with a power drive.

Catalog	Item	Size	Weight		
No.	Code	3126	lbs	kg	
DHR12 1/2NPT	05626	<sup>1</sup> /2" NPT	3.6	1.6	
DHR12 3/4NPT	05628	3/4" NPT	3.6	1.6	
DHR12 1NPT	05630	1" NPT	4.2	1.9	
DHR12 1 1/4NPT	05632	1 <sup>1</sup> /4" NPT	4.7	2.1	
DHR12 1 1/2NPT	05634	1 <sup>1</sup> /2" NPT	5.1	2.3	
DHR12 2NPT	05636	2" NPT	5.4	2.5	

Double  $Deep^{TM}$  Oiler / Oil - p. 61

# **R12+ Segmental Dies**

#### **FEATURES**

- R12+ Segmental Dies are made of high speed steel which lengthens die life.
- Dies are right-hand configuration only and uncoated.
- Precision manufactured by modern CNC machines.

Catalog	Item	Size	Standard	Weight		
No.	Code	3126	Pack	lbs	kg	
R12DN 1/2	05606	<sup>1</sup> /2" NPT	4	0.2	0.1	
R12DN 3/4	05608	3/4" NPT	4	0.2	0.1	
R12DN 1	05610	1" NPT	4	0.3	0.1	
R12DN 11/4	05612	1 <sup>1</sup> /4" NPT	4	0.3	0.1	
R12DN 11/2	05614	1 <sup>1</sup> /2" NPT	4	0.5	0.2	
R12DN 2	05616	2" NPT	4	0.5	0.2	

Double Deep™ Oiler / Oil - p. 61







- Choose the number of dropheads needed for an NPT set.
- Case provides secure position of threader components for transport.

Catalog	Item	Size	Weight		
No.	Code	3128	lbs	kg	
R12NPT-3	05712	<sup>1</sup> /2", <sup>3</sup> /4", 1" NPT	16.4	7.5	
R12NPT-4	05714	<sup>1</sup> /2", <sup>3</sup> /4", 1", 1 <sup>1</sup> /4" NPT	21.1	9.6	
R12NPT-6	05720	<sup>1</sup> /2", <sup>3</sup> /4", 1", 1 <sup>1</sup> /4", 1 <sup>1</sup> /2", 2" NPT	31.6	14.4	
△ R12NPT-6-BOX	05721	<sup>1</sup> /2" - 2" NPT with R12BOX	52.6	23.9	

#### **ACCESSORIES**

Catalog	Item			Weight		
No.	Code	Description	lbs	kg		
R12RRHC	05638	Ratchet Ring & Handle	5.0	2.3		
△ R12BOXRPF	05717	Heavy-Duty Plastic Case with R12+ Drophead Slots	6.5	2.9		

NOTE: Most REED R12+ threader sets DO NOT include the R12 case. Order separately as #05717.

Double Deep™ Oiler / Oil - p. 61



#### **Universal Die Head**

#### **FEATURES**

- R811 die head holds any NPT or BSPT thread or bevel-type REED Universal Dies.
- Works on machines with through head oiling capabilities.

Catalog No.	Item Code	Pipe Capacity		Weight	
		in-nom.	actual O.D. mm	lbs	kg
R811	05380	1/8 - 2	3 - 50	12.5	5.7

Double Deep<sup>TM</sup> Oiler / Oil - p. 61 5031PD Power Drives - p. 62





# S THE PART OF THE

R811

### **Universal Dies**

#### **FEATURES**

- REED Universal Dies give clean threads and long die life as proven by years of field and lab testing.
- HSS universal dies withstand high temperature without losing hardness which means they cut faster than alloy dies at room temperature.

Catalog	Item	C:	Material	Standard	Weight	
No.	Code	Size	Material	Pack	lbs	kg
UHN1/2-3/4	05815	<sup>1</sup> /2" - <sup>3</sup> /4" NPT	HSS	4	1.5	0.7
UHN1-2	05820	1 - 2" NPT	HSS	4	1.3	0.6
UHS1/2-3/4	05825	<sup>1</sup> / <sub>2</sub> " - <sup>3</sup> / <sub>4</sub> " NPT	HSS for Stainless	4	1.5	0.7
UHS1-2	05830	1" - 2" NPT	HSS for Stainless	4	1.3	0.6



# **Enclosed Dropheads**

#### **FEATURES**

- Ready-to-use dropheads have the dies in-line, every time, making them quick to grab and use.
- Low-cost, disposable, compact yet high-quality dies.

Catalog	Item	Barrelot or	We	ight
No.	Code	Description	lbs	kg
R11 1/4NPT	05210	1/4" NPT Drophead	1.2	0.5
R11 3/8NPT	05211	3/8" NPT Drophead	1.2	0.5
R11 1/2NPT	05212	<sup>1</sup> /2" NPT Drophead	1.3	0.6
R11 3/4NPT	05213	3/4" NPT Drophead	1.4	0.6
R11 1NPT	05214	1" NPT Drophead	1.9	0.9
R11 1 1/4NPT	05215	1 <sup>1</sup> /4" NPT Drophead	2.0	0.9
R15 1 1/2NPT	05226	1 <sup>1</sup> /2" NPT Drophead	3.7	1.7
R20 2 NPT	05227	2" NPT Drophead	3.4	1.5

#### **ACCESSORIES**

Catalog	Item	Description	Weight		
No.	Code	Description	lbs	kg	
R11SC	05230	Ratchet Ring and Handle for R11 Dropheads	3.7	1.7	
R20SC	05231	Ratchet Ring and Handle for 2" Drophead	5.4	2.5	
R20 ADAPTER	05234	Adapts R11 Dropheads to R20SC	0.6	0.3	
601PD Power Dri	ive - p. 63				





# **Enclosed Ratchet Threader Sets**

#### **FEATURES**

- Dies are enclosed within each drophead which ensures superior alignment.
- High quality dies and dropheads made on CNC machines.
- Dies are alloy steel, heads are malleable iron.
- Sets are the lightest drophead sets available, size for size.

Catalog	Item		Heads	Weight		
No.	Code	Range	Include	lbs	kg	
DH82-4	05200	1/2" - 1 1/4"	4	12.2	5.5	
DH82-3	05201	3/8" - 1 1/4"	5	13.4	6.1	
DH81-2	05202	<sup>1</sup> /4" - 1"	5	12.7	5.8	
DH81-4	05204	1/2" - 1"	3	10.1	4.6	
DH84-4	05222	1/2" - 2"	6	22.8	10.4	
DH84-5	05223	3/4" - 2"	5	21.5	9.8	
DH84-6	05224	1" - 2"	4	20.0	9.1	
DH84-7	05225	1 <sup>1</sup> /4" - 2"	3	18.2	8.3	

# EXCLUSIVE

# 2S-1 1/2"- 11 1/2 NPT

2SP1 1/2

#### **Block Dies**

#### **FEATURES**

- REED's block dies thread both carbon steel and stainless steel with no die change required.
- Produce the most precise thread of any die.
- The double-threaded throats literally pull the die onto the pipe making it easy to start threading.

Catalog	Item	۵.	Pipe Thursd Block Stock		Stocks that Dies	We	ight	
No.	Code	Size	Material	Thread	Size	Fit	lbs	kg
2SP1/2	05524	1/2"	Steel / Stainless Steel	NPT	4 x 4	S84, SD84, 84	3.0	1.4
2SP3/4	05526	3/4"	Steel / Stainless Steel	NPT	4 x 4	S84, SD84, 84	2.9	1.3
2SP1	05528	1"	Steel / Stainless Steel	NPT	4 x 4	S84, SD84, 84	3.4	1.5
2SP1 1/4	05530	1 <sup>1</sup> /4"	Steel / Stainless Steel	NPT	4 x 4	S84, SD84, 84	3.2	1.5
2SP1 1/2	05532	11/2"	Steel / Stainless Steel	NPT	4 x 4	S84, SD84, 84	3.0	1.4
2SP2	05534	2"	Steel / Stainless Steel	NPT	4 x 4	S84, SD84, 84	2.6	1.2



The REED block die is machined as a unit to ensure perfect threads and to eliminate the danger of inserting a chaser into the wrong slot.

#### **ADJUSTABLE GUIDE THREADER SETS**

Catalog	Item	Danna	Dies	Block	Weight		
No.	Code	Range	Included	Size	lbs	kg	
SD84-4	05151	1/2" - 2"	6	4" x 4"	29.1	13.2	

Double Deep™ Oiler / Oil - p. 61





# **Double Deep™ Oiler System**

#### **FEATURES**

- · Oiler includes oil gun with 60 inch hose, drip pan, bucket, handle and one gallon of thread cutting oil.
- $\bullet$  Deep (8  $1\!\!\!/_2$  inch) steel bucket, steel drip pan/chips tray, and sturdy aluminum oil gun for OLBUCKT1 demonstrate the quality construction.
- Metal splash guard OLGUARD with magnetic feet breaks up liquid motion to keep the oil in the bucket by interrupting centripetal force.
- OLLID locking lid protects oil from weather events and transit messes.

Catalog	Catalog Item		We	ight
No.	Code	Description	lbs	kg
△ OLBUCKTI *	06150	Double Deep™ Oiler	21.0	9.5

<sup>\*</sup>EXCLUSIVE FEATURE: 60 inch hose, steel drip pan

#### **ACCESSORIES**

Catalog No.	Item Code	Description
△ OLHOSE	97370	60" Hose (1524 mm)
OLDRIPPAN	97375	Metal Drip Pan/Chip Tray - 20 Gauge Sheet Steel
OLOILBUCKET	97376	Metal Bucket - 20 Gauge Sheet Steel
OLBUCKTF	97380	Oil Pan Strainer
OLGUN	97395	Oil Gun
OLLID	06153	Protective Lid with Latches
OLGUARD*	06155	Splash Guard with Magnets

\*EXCLUSIVE TOOL



Much stronger and longer-lasting than oilers with plastic drip pans/chip trays. 60" (not 54") hose maximizes user convenience.







# **Threadguard Cutting Oil**

#### **FEATURES**

- Successful hand and machine threading depends on this quality cutting oil.
- Offered in both clear and dark oil.
- Prolongs die life.

Catalog	Item	<b>-</b>	Bottles		We	ight
No.	Code	Туре	Size	to Case	lbs	kg
OGD	06120	Dark Oil	Gallon	6	8.2	3.7
OGC	06112	Clear Oil	Gallon	6	7.9	3.6





#### 5301PD Power Drive

#### **FEATURES**

- Durable units for power drive functions.
- 5301 PD can be combined with REED's RG6S or RGCOMBO2 for power roll grooving.
- 5301 PDCOMP "complete" comes with HSS (High Speed Steel) Universal Dies for best threads.

Catalog	Item		Pipe Ca	Gross Weight		
No.	Code	Description	in-nom.	actual O.D. mm	lbs	kg
△ 5301PD	05301***	Power Drive 38 RPM, 120V with Footswitch only	<sup>1</sup> /8 - 2 Pipe <sup>1</sup> /4 - 2 Bolt **	3 - 50 Pipe 6 - 50 Bolt	93.0	43.0
△ 5301PCOMP*	05303 ***	Power Drive Complete 38 RPM, 120V, NPT Dies	<sup>1</sup> / <sub>8</sub> - 2 Pipe <sup>1</sup> / <sub>4</sub> - 2 Bolt **	3 - 50 Pipe 6 - 50 Bolt	208.0	95.0

\*COMPLETE units contain Power Drive, Footswitch, Tripod, Carriage with Lever, Pipe Cutter, Reamer, R811 Universal Die Head, Transporter, Oiler, 1 gallon Threadguard Cutting Oil and one set each High Speed Steel Universal Dies: 1/2" - 3/4" and 1" - 2" NPT. \*\* Bolt dies not available from REED.



\*\*\*Model ships freight.

#### **ACCESSORIES**

Catalog	Item Description		Weight		
No.	Code	Description	lbs	kg	
5301PDTP	05305	Tripod Only	26.0	11.8	
5301PDTRANSPRTR	05306	Transporter	28.0	12.7	
5301PDCARRIAGE	05307	Carriage with Lever	16.0	7.3	
5301PDREAMER	05308	Reamer	6.8	3.1	
5301PDCUTTER	05309	<sup>1</sup> /8" - 2" Pipe Cutter	8.5	3.9	
5301PDBA-PR	95570	Brush Assembly	0.05	0.02	
PDGFI	05277	Ground Fault Interrupter	0.8	0.4	

Roll Groovers - p. 66 Double Deep™ Oiler / Oil - p. 61 Universal Die Head and Dies - p. 59







#### **FEATURES**

- · Workhorse model, designed for threading pipe and conduit up to 2" (50 mm) in diameter.
- Vinyl-coated handle provides better electrical safety to the user.
- Neoprene sealed switch helps keep dirt out and prolongs switch life.
- Turns at 28 RPM.

Catalog		Item	Item Danielie		Pipe Capacity		
	No.	Code	Description	in-nom.	actual O.D. mm	lbs	kg
	△ 700PD	05270	Power Drive 120V, 60 Hz	1/8 - 2	3 - 50	40.5	18.4
	△ 700PDSET	05272	Power Drive 120V, 60 Hz, six R12+ Dropheads for <sup>1</sup> / <sub>2</sub> " - 2" NPT	1/2 - 2 NPT	12 - 50	67.0	30.5

#### **SAFETY ARM**

Catalog	Item	Barrelota	Pipe C	Weight		
No.	Item Code	Description	in-nom.	actual O.D. mm	lbs	kg
700V	05275	Safety Arm (vise) for 700PD & 700APD Power Drives	1/8 - 2	3 - 50	7.0	3.2

R12+ Dropheads and Dies - p. 58 Power Units for Drilling / Tapping - p. 48 Double Deep™ Oiler / Oil - p. 61 Utility Clutch - p. 50



5301PD

#### **601PD Power Drive**

#### **FEATURES**

- One of the lightest electric power drives on the market.
- Safety arm and carrying case included.
- A great alternative to hand-threading; uses enclosed dropheads.

Catalog Item No. Code		Pipe Ca	pacity	Gross Weight		
	Code	Description	in-nom.	actual O.D. mm	lbs	kg
601PD	05240	Power Drive & Safety Arm, 110- 120 volts, 50/60 Hz, with Case	1/4 - 1 1/4	6 - 32	25.0	11.4

#### **SAFETY ARM**

Catalog Item Description	Pipe Ca	Weight				
	Code	Description	in-nom.	actual O.D. mm	lbs	kg
601V	05242	Replacement Safety Arm for 601PD Power Drive	1/4 - 1 1/4	6 - 32	5.7	2.6

#### **POWER DRIVE UNIT WEIGHT**

A measure of the tool weight the operator must support.

Catalog	Item	We	ight
No.	Code	lbs	kg
601PD	05240	15	6.8
700PD	05270	31	14.3

Enclosed Dropheads - p. 59 Power Units for Drilling / Tapping - p. 48





#### **Power Drive GFI**

#### **FEATURES**

• Stay safe and use a ground fault interrupter with electric power tools.

Catalog Item		Description	We	ight
No.	No. Code	Description	lbs	kg
PDGFI	05277	Ground Fault Interrupter	0.8	0.4



# **OUR MISSION**

REED will develop a growing market position in the pipe tool industry by providing the most innovative and the highest quality tools, the best customer service, the lowest total cost and the greatest value to distributors and tool users.

REED seeks to utilize very effective personnel, the most modern, cost-effective equipment, and total quality management concepts in order to achieve challenging objectives. REED also seeks to provide a great place to work, to be environmentally responsible and to be a good corporate citizen.





**Drill Powered Hydrostatic Test Pumps** 

#### **FEATURES**

- Compatible with any  $\frac{1}{2}$ " electric or 18V cordless drill.
- Keeps the worksite clear as no drop cord is needed when used with a cordless drill.
- Lightweight since the power source is separate.
- Works on commercial and residential water systems.
- Storage case keeps the pump clean and organized.

Catalog No.	Item Code	Power Source	Inlet	Outlet	Ma	Weight				
					gal/min	l/min	psi	bar	lbs	kg
△ DPHTP500	08177	Drill powered (drill not included)	<sup>3</sup> /4" GHT	<sup>1</sup> /2" NPSM	1.3	4.5	500	34	8.5	3.9
△ DPHTP500E	08179	Drill powered (drill not included)	1/2" BSPT*	<sup>1</sup> /2" NPSM	1.3	4.5	500	34	8.8	4.0

<sup>\*</sup>Pump includes inlet adapter from 3/4" GHT (garden hose thread)



DPHTP500

EHTP500





# **Electric Hydrostatic Test Pumps**

#### **FEATURES**

- Smooth running, quiet  $\frac{3}{4}$  HP motor available in 110V or 220V.
- Includes a 15 foot (4.6m) high pressure hose for filling the system.
- Pumps are self-priming and work with pressurized or non-pressurized water supply.
- Available with or without protective cage.

Catalog	Item	Power Source	Inlet	Outlet	Maximum Capacity				Weight	
No.	Code	Fower Source	met	Outlet	gal/min	l/min	psi	bar	lbs	kg
△ EHTP500	08170	110V, single phase 50/60 Hz	<sup>3</sup> /4" GHT	<sup>1</sup> /2" NPSM	2	7	500	34	37.5	17.0
△ EHTP500E	08171	220V, single phase 50/60 Hz	1/2" BSPT	<sup>1</sup> / <sub>2</sub> " NPSM	2	7	500	34	37.5	17.0
△ EHTP500C	08175	110V, single phase 50/60 Hz	<sup>3</sup> /4" GHT	<sup>1</sup> /2" NPSM	2	7	500	34	48.0	21.8
△ EHTP500CE	08176	220V, single phase 50/60 Hz	1/2" BSPT	<sup>1</sup> /2" NPSM	2	7	500	34	48.0	21.8







# **Hydrostatic Test Pump**

#### **FEATURES**

- Economical, reliable pump is designed for pressure tests.
- This manual pump is budget-friendly for occasional testing.
- Pumps are self-priming and work with pressurized or non-pressurized water supply.
- For more frequent system tests, consider REED EHTP500 and DPHTP500 power pumps.

Catalog	Item			ight
No.	Code	Capacity	lbs	kg
△ HTP300	08150	300 psi	8.6	3.9
HTP1000	08160	1000 psi	8.6	3.9



to 1/2" BSPT for easy connection to BSPT fittings.



# **Combo Roll Groovers**

#### **FEATURES**

- Perform both power and manual roll grooves with ease.
- May be used manually on pipe "in air" or on a pipe stand.
- Slide block and groove roll angle ensures tool tracks around the pipe accurately while making a groove.
- Adapts to power grooving with REED 5301PD and other comparable power drives.
- Requires  $10^{-1}/4$  inches of clearance for in air grooving.
- Built to last with reinforced components at key points to yield a longer useful tool life

Catalog No.	Item	Pine	Pipe Ca	Gross Weight		
	Code	Pipe Material	in-nom.	mm	lbs	kg
RGCOMBO2	09200	Schedule 10 and 40 for Steel, Stainless Steel & Aluminum pipe	1 <sup>1</sup> /4" - 6"	32 - 152	31.4	14.3

#### RELIABLE, EFFORTLESS **✓** TRACKING!



#### **WHY REED?**

Combo Roll Groover has compact, lightweight design with built-in handle for improved mounting and transporting. All gears enclosed in the casting minimize debris entering tool. Consistent tracking makes this tool great to use time after time.

# **GROOVER SELECTION CHART**

Select the roll groover for the proper type of pipe

ocicci ilic roli ;	910010111	or me proper	17 00 01	pipo.						
Catalog	Item	Power	Tool Weight		Pipe Capac	ity	Type of Pipe			
No.	No. Code		lb	kg	in-nom.	mm	SS	Steel	AI	PVC
RG6S	08500	Power	22.7	10.3	1 <sup>1</sup> / <sub>4</sub> " - 6" Sch. 5S to 40	32 - 152	Χ	Х	Χ	Χ
RG26S	08510	Manual	19.1	8.7	2" - 6" Sch. 5S to 10S 2" - 3" Sch. 40	51 - 152 51 - 76	Х	Х	Χ	X
RGCOMBO2	09200	Power or Manual	27.5	12.5	1 <sup>1</sup> /4" - 6" Sch. 10 to 40	32 - 152	Х	Х	Χ	





# **Portable Roll Groovers**

#### **FEATURES**

- Finger-adjust depth screw and gauge on RG6S for quick, accurate and repeatable groove depths.
- Angled rollers on RG26S keep the groover on the pipe and in-line.
- RG26S ratchet wrench is easy to use in tight places.

Catalog Item	Item	Pipe	Pipe Capacity	Gross Weight		
No.	Code	Material	in-nom.	mm	lbs	kg
RG6S	08500	Steel, Stainless Steel, Aluminum, PVC	1 <sup>1</sup> /4" - 6" Sch. 5S to 40 4"-6" PVC	32 - 152	26.6	12.1
RG26S	08510	Steel, Stainless Steel, Aluminum, PVC	2" - 6" Sch. 5S to 10S, 2" - 3" Sch. 40	51 - 152, 51 - 76	20	9.1

5031PD Power Drives - p. 62





Angled rollers keep the RG26S groover on the pipe and in-line: will not "walk off" pipe. It uses heavy-duty bearings, hardened and ground shafts, and rollers mounted in a ductile iron housing for durability. Ratchet wrench is convenient to use in tight spaces.











# **Tripod Pipe Vises**

#### **FEATURES**

- Patented, reversible double-sided bowtie jaws.
- Very sturdy due in part to the overlapping hinges on the lower tray and the adjustable tray clamp.
- Handle grip is positioned for best portage of the folded tripod.
- Sides on folding tray keep tools and parts safe from falling or rolling off.

Catalog	Item	Vise	Pipe Capacity		Folde	d Length	We	ight
No.	Code	Style	in-nom.	actual O.D. mm	in	mm	lbs	kg
△ R450+	02306	Chain	1/8 - 6	10 - 178	44	1118	36.3	16.5
△ R40+	02311	Yoke	1/8 - 2 1/2	10 - 75	51	1295	39.1	17.8
△ R450EXPORT	02312	Chain	1/8 - 6	10 - 178	44	1118	36.3	16.5
△ R40EXPORT	02313	Yoke	1/8 - 2 1/2	10 - 75	51	1295	39.1	17.8
△ R450PAL*	04456	Chain with Neoprene Coated Jaws	Plastic: <sup>1</sup> /8 - 6 Conduit: <sup>1</sup> /8 - 2	Plastic: 10 - 178 Conduit: 10 - 51	44	1118	27.4	12.5
△ R450P	04457	Chain with Neoprene Coated Jaws	1/8 - 6	10 - 178	44	1118	36.3	16.5
△ R450C*	04458	Chain	1/8 - 6	10 - 178	44	1118	37.4	17.0
△ R470P	04459	Chain with Neoprene Coated Jaws	1/8 - 6	10 - 178	44	1118	42.0	19.1
△ R470+	09402	Chain	1/8 - 6	10 - 178	44	1118	42.0	19.1
△ R470EXPORT	02314	Chain	1/8 - 6	10 - 178	44	1118	42.0	19.1

Protect Plastic Pipe \*EXCLUSIVE with Neoprene Jaw Side 60% Larger Top Tray than the R450+ R450PAL Crank Handle At 45° Angle R470+ Padded Reversible 6" Pipe Double-Sided **Bowtie Jaws** Now with Adjustable Chain for 6" Tray Clamp Plastic Pipe Strongest Tray on the Raised Lip Keeps **Market** Tools on Tray Overlapping Hinges for Added Strength R40+ Ideal for high torque work **WHY REED?** Tripod Pipe Vises are the sturdiest on the market. Double-sided bowtie jaws give user an extra set of jaws free! They are lightweight and feature a padded handle for carrying ease, making it the most portable and best value Tripod Pipe Vises available. Further, REED has the only Clean Room Tripod: R450C.

# **More About Tripod Pipe Vises**

#### **FEATURES**

- R450+: patented, double-sided, steel bowtie jaws (450J) for up to 6" metal pipe; chain vises are best for holding both standard and irregular shapes
- R470+: patented, double-sided, steel bowtie jaws for up to 6" metal pipe; 60% larger top tray than R450+ and 45 degree crank handle
- R450P & R470P: for plastic pipe up to 6"; jaws made for plastic / soft metal and regular metal use with patented, double-sided neoprene / steel jaws (450PJ)
- R450C: patented stainless steel jaws, with rubber on one side; anodized (not painted) aluminum base for corrosion protection; clear slip tube over chain; food grade lubricant; good for clean room use
- R450PAL: easy carry at 27.4 lbs (12.5 kg) with aluminum legs for weight-critical field uses; up to 6" plastic pipe capacity; patented, double-sided neoprene/steel jaws (450PJ)
- R450EXPORT: unassembled R450+ designed for low cost international shipment
- R40+: two-sided lower jaws for up to 2 1/2" metal pipe; best Tripod for high torque applications like hand or power drive threading
- R40EXPORT: unassembled R40+ designed for low cost international shipment



**DESIGNED FOR CLEAN ROOMS** 



# PIPE TOOLS & VISES SINCE 1896 1" Safety JHV (€ Patented Internal Safety Stop

JFV

Rounded Feet for

Handling Safety

Carrying

# **Pipe Jacks**

#### **FEATURES**

- 1" safety zone created by patented internal safety stop to protect against operator injuries.
- Folding jack, JFV, offers portability and impressive capacity.
- Three head options available to expand utility.

Catalog	Item	B to the	Height Adj.		Weight Capacity		Pipe Capacity		Weight	
No.	Code	Description	in	mm	lbs	kgs	in	mm	lbs	kg
JHV**	06350	V-Head High Jack	28 - 49	711 - 1245	2000	909	1/8 - 36	3 - 914	22.8	10.4
JH2R**	06352	Roller Head High Jack	28 - 49	711 - 1245	2000	909	11/4 - 24	32 - 610	25.0	11.4
△ JFV	06370	Folding V-head Pipe Jack	28 - 49	711 - 1245	2500	1135	1/8 - 24	3 - 610	25.0	11.4

6 or more pieces in any combination must ship by truck freight.

#### **ALTERNATE HEADS**

	Catalog	Item	B 1.0	Weight Capacity		Pipe Capacity		Weight	
No.	Code	Description	lbs	kgs	in	mm	lbs	kg	
JT	A	06351	Ball Transfer Head Attachment (pair)	1000	455	3/8 - 12	10-300	4.6	2.1
V-	HEAD	96371	V-Head	Depends	on Jack	1/8 - 36	3-914	6.4	2.9
RC	OLLER HEAD	96372	Roller Head	Depends on Jack		1 <sup>1</sup> / <sub>4</sub> - 24	32-610	9.9	4.5









JFV in use

#### **Chain Vises**

Adjustment

#### **FEATURES**

- Chain vises grip pipe and irregular shapes well due to the flexibility of the chain sections.
- Three-sided jaws are standard on REED chain vises, allowing jaw face rotation (2x) before replacement.
- Cast hole in vise permits secure mounting to truck or bench.

Catalog	Item	Pipe (	Weight		
No.	Code	in-nom.	actual O.D. mm	lbs	kg
CV2	02510	1/8 - 2 1/2	10 - 75	9.3	4.2
CV4	02520	1/8 - 4	10 - 114	14.6	6.6
CV5	02530	1/8 - 5	10 - 141	15.5	7.0
CV6	02540	1/4 - 6	14 - 168	28.4	12.9
CV8	02550	1/2 - 8	21 - 219	46.3	21.0
CV12*	02560 **	1 - 12	25 - 335	111.0	50.5

\*EXCLUSIVE SIZE





70

# **Field Pipe Vise**

#### **FEATURES**

- Designed for heavy-duty, pre-trench or field work.
- Vise works by tightening the chain of the smooth jaws, clamping the pipe to the stand.
- Perfect for supporting work during cutting operations using REED Hinged Cutters, Rotary Pipe Cutters, and the Universal Pipe Cutter.

Catalog	Item	Pipe C	Weight		
No.	Code	in-nom.	actual O.D. mm	lbs	kg
FPV20*	06027	2 - 20	50 - 500	20.6	9.4

\*To create legs and backbone, use 1 1/2" nominal diameter Sch. 40 steel pipe.

#### **LEGS AND BACKBONE**

Catalog No.	Item	Description	Weight		
	Code	Description	lbs	kg	
FPVBBLS	96014	Legs (40" each) and Backbone (6 ft. long)	50.0	22.7	



# **Yoke Pipe Vises**

#### **FEATURES**

- Best choice for all pipe work because there are four points of contact for the jaws to grip the pipe.
- REED yoke vises are solidly built, and provide the powerful grip required for demanding pipe fitting and threading operations.
- Hardened, high carbon steel jaws for toughness and long life.

Catalog	Item	Pipe Ca	apacity	Weight		
No.	Code	in-nom.	actual O.D. mm	lbs	kg	
RO	02420	1/8 - 2	10 - 60	6.7	3.0	
R1	02430	1/8 - 2 1/2	10 - 75	9.8	4.5	
R2	02440	1/8 - 3 1/2	10 - 102	16.3	7.4	
R3	02450	1/8 - 4 1/2	10 - 127	25.0	11.4	
64	02460	1/4 - 6	14 - 168	49.0	22.3	
65 *	02470 **	1 - 8	32 - 219	80.0	36.4	
66*	02480 **	1 <sup>1</sup> / <sub>2</sub> - 12	48 - 335	168.0	76.4	

\*EXCLUSIVE SIZES





# **Utility Workshop Vises**


#### **FEATURES**

- Standard utility vise features a swivel base for flexibility.
- Rubber washers on the handle reduce finger pinching injuries.
- Strong vise body construction of 30,000 PSI gray cast iron.
- Workbench sized vise for normal, utility use.
- Cast vise with pipe jaws, anvil and horn.

Catalog	Item	Throat Depth*		Jaw Width		Jaws OpenΩ		Weight	
No.	Code	in	mm	in	mm	in	mm	lbs	kg
24 1/2C	01522	2 <sup>1</sup> /2	64	4 1/2	115	4	102	17.4	7.9
25 1/2C	01532	3	76	5 <sup>1</sup> /2	140	5	127	27.0	12.3
26 1/2C	01542	3 3/8	86	6 <sup>1</sup> /2	165	6	152	41.0	18.6
26B	01545	4 3/16	120	6	150	6	152	60.0	27.3

\*See Illustration /  $\Omega$  See Illustration





# Replaceable Jaw Facings Jaws Open 704 \*Throat Depth

#### **Mid-Line Vises**

#### **FEATURES**

- Well-made, durable vise for mid-duty jobs.
- The vise screw and nut are enclosed to keep out dirt, and they are permanently lubricated.
- Rubber washers on the handle reduce finger pinching injuries.
- Always use vise of proper size and capacity to hold work object.



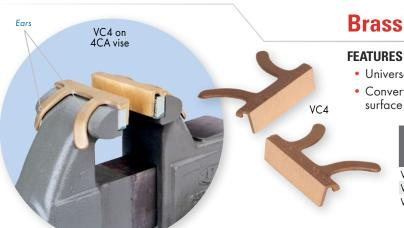
Swivel-base models feature positive-locking base.

Catalog	Item	Throat Depth*		Jaw Width		Jaws OpenΩ		Pipe	Weight	
No.	Code	in	mm	in	mm	in	mm	Capacity in-nom.	lbs	kg
704	01385	3.45	88	4	102	4.5	114	1/2 - 2	36.0	16.4
705	01387	3.75	95	5	127	5.5	140	1/4 - 2 1/2	47.0	21.4
706	01389	4.10	104	6	152	5.7	146	1/4 - 3 1/2	61.0	27.7
708	01390	4.75	120.7	8	203	8.25	209.6	1/4 - 3 1/2	81.8	37.2

 $^*$  See Illustration /  $^\Omega$  See Illustration



Vises have enclosed screw assembly for all-weather protection.



# **Brass Vise Jaw Caps**

- · Universal jaw facings fit simply bending back the "ears."
- Convert any REED vise jaw facing to a smooth surface with proper sized brass caps.

Catalog	Item	Jaw Width	Weight		
No.	Code	Jaw Wiuli	lbs	kg	
VC4	01570	4" / 102mm	1.0	0.5	
VC5	01580	5" / 127mm	1.8	0.8	
VC6	01590	6" / 152mm	2.7	1.2	









# **Pipe Wrenches - Heavy-Duty**

#### **FEATURES**

- Workhorse pipe wrench model delivers on performance and durability.
- Solid steel pin in the heel jaw strengthens REED heavy-duty pipe wrenches.
- High-tensile, ductile iron handle and hardened, alloy steel parts withstand the heaviest demands.
- Offset wrenches provide longer swing and better access to hard-to-reach places.

# **STRAIGHT**

Catalog	Item	Pipe C	apacity	Len	gth	We	ight
No.	Code	in-nom.	actual O.D. mm	in	mm	lbs	kg
RW8	02120	<sup>1</sup> /8 - 1	10 - 33	8	203	1.0	0.5
RW10	02130	1/8 - 1 1/2	10 - 48	10	254	1.9	0.9
RW12	02140	1/8 - 2	10 - 60	12	305	2.9	1.3
RW14	02150	1/4 - 2	14 - 63	14	356	3.6	1.6
RW18	02160	1/4 - 2 1/2	14 - 75	18	457	6.1	2.8
RW24	02170	1/4 - 3	14 - 90	24	610	9.9	4.5
RW36	02180	1/4 - 5	14 - 141	36	914	15.6	7.1
RW48	02190	1 <sup>1</sup> /2 - 6	48 - 168	48	1219	32.7	14.9

#### 45° OFFSET

Catalog	Item	Pipe C	Len	gth	Weight		
No.	Code	in-nom.	actual O.D. mm	in	mm	lbs	kg
RWO10	02220	1/8 - 1 1/2	10 - 48	10	254	1.7	0.8
RWO14	02230	1/4 - 2	14 - 63	14	356	3.5	1.6

REED pipe wrench parts are interchangeable with most major, heavy-duty U.S. brands, including Ridgid®, of straight, 45° offset and end wrenches from 18" - 48". Parts available include hook jaw, heel jaw and pin, coil and flat spring, and nut.

# **Chain Wrenches - Heavy-Duty**

#### **FEATURES**

- Chain wrenches provide safe, reliable and powerful torque.
- Dual, reversible jaws allow ratchet action in both directions without removing the chain wrench from the pipe.
- Useful for all types of pipe fitting, from waterworks to plumbing.
- REED offers more sizes than any competitor with chain wrenches to fit from <sup>1</sup>/<sub>8</sub>" all the way up to 18" diameters.

Catalog	Item	Pipe Cap	acity	Len	gth	Max	0.D.	Chain Tensile	Wei	ight
No.	Code	in-nom.	actual O.D. mm	in	mm	in-nom.	actual O.D. mm	Strength lbs	lbs	kg
WA14	02040	1/8 - 2	10 - 60	14	362	4.6	117	5,500	3.2	1.5
WA18	02050	1/4 - 2 1/2	14 - 75	18	445	5	127	9,150	6.0	2.7
WA24	02060	1/4 - 3	14 - 90	24	610	5.8	147	9,150	8.4	3.8
WA36	02070	1/2 - 4 1/2	21 - 127	33	832	7.1	180	14,350	16.4	7.5
WA48*	02080	1 - 6	33 - 168	44	1118	8.5	216	20,500	29.4	13.4
WA60*	02090	1 <sup>1</sup> /2 - 8	48 - 225	46	1175	11	279	23,700	47.0	21.4
WA72*	02092 **	2 1/2 - 12	73 - 324	46	1175	13	330	29,150	80.0	36.4
WA84*	02094 **	2 <sup>1</sup> / <sub>2</sub> - 18	73 - 457	46	1175	18	457	29,150	90.0	40.9

\*EXCLUSIVE SIZES



EXCLUSIVE

\*\*Model ships freight.

Turning direction can be reversed without unhooking the chain.

**WA14** 

**WHY REED?**REED chain wrenches offer by far the most

sizes and are longer lasting with up to twice as many chain slots as any competitive tool. This spreads the force across more chain slots and provides greater operator safety.

EXCLUSIVE

# **Aluminum Pipe Wrenches -Heavy-Duty**

# **FEATURES**

- · Light and strong pipe wrench design.
- Heat-treated titanium-aluminum alloy handle for max strength.
- REED models offer tight tolerances for a snug wrench.
- Beefy housing yields a strong wrench.
- For overhead pipe work, aluminum pipe wrenches offer a lightweight, reliable solution for operators to get the job done.
- Offset wrenches provide longer swing and better access to hard-to-reach places.

# **STRAIGHT**

Catalog	Item	Pipe C	Len	gth	We	ight	
No.	Code	in-nom.	actual O.D. mm	in	mm	lbs	kg
ARW10	02093	1/8 - 1 1/2	10 - 48	10	254	1.1	0.5
ARW14	02095	1/4 - 2	14 - 63	14	356	2.1	1.0
ARW18	02097	1/4 - 2 1/2	14 - 75	18	457	3.5	1.6
ARW24	02099	1/4 - 3	14 - 90	24	610	5.7	2.6
ARW36	02101	1/4 - 5	14 - 141	36	914	10.9	5.0
ARW48	02102	1 <sup>1</sup> /2 - 6	48 - 168	48	1200	18.5	8.4

#### 90° OFFSET

Catalog	Item	Pipe C	Len	gth	Weight		
No.	Code	in-nom.	actual O.D. mm	in	mm	lbs	kg
ARWO14	02202	2	50	14	350	1.9	0.9
ARWO18	02204	2 1/2	65	18	450	3.2	1.5

REED aluminum pipe wrench parts are interchangeable with most major U.S. brands, including Ridgid®, of straight, 90° offset and end wrenches from 18" - 48". Parts available include hook jaw, heel jaw and pin, coil and flat spring, and nut.



# **Strap Wrenches**

## **FEATURES**

- Gripping power without scratching or deforming plastic or polished metal pipe.
- Ductile iron handle and extremely strong, polyester strap.
- Wrap strap around object and through tool.
- ASW 12A30 offers an extra-long strap for reach around larger pipe diameters and a strong, aluminum handle to reduce overall tool weight for the operator.

# **DUCTILE IRON HANDLE**

Catalog	Item			Tube C	apacity	Han Len		Weight	
No.	Code	in-nom.	actual O.D. mm	actual O.D. in	actual O.D. mm	in	mm	lbs	kg
△ SW12A30	02247	1/8 - 5	10 - 127	7 <sup>1</sup> /2	190	12	305	1.7	0.8
△ SW12A	02248	1/8 - 2	10 - 63	3 1/2	90	12	305	1.6	0.7
△ SW18A	02249	1 - 5	33 - 127	6	150	18	458	2.6	1.2
△ SW24A	02250	2 - 12	60 - 324	14	350	24	610	5.1	2.3
△ SW18A48	02255	1 - 12	33 - 305	12	300	18	458	2.9	1.3
△ SW24A72	02236	2 - 18	60 - 457	20	508	24	610	5.1	2.3

# **ALUMINUM HANDLE**

Catalog Item		Pipe Capacity		Tube Capacity		Handle Length		Weight	
No.	Code	in-nom.	actual O.D. mm	actual O.D. in	actual O.D. mm	in	mm	lbs	kg
△ ASW12A30	02232	1/8 - 5	10 - 127	7 1/2	190	12	305	0.9	0.4





Parallel Jaws



# **Adjustable Wrenches**

#### **FEATURES**

- Design angle allows for close quarter work on hex nuts.
- Precision-ground jaw slides make for the smoothest action.
- Triple-coated, nickel-chrome exterior finish on CW models is corrosion-resistant.
- Blackened finish on CWB models improves grip for work in slippery conditions.
- Standard thumb adjustment for tightening the jaws.

#### **CHROME FINISH**

Catalog	Item	Сар	acity	Ler	igth	Weight		
No.	Code	in-nom.	actual O.D. mm	in	mm	lbs	kg	
CW4	02199	7/16	13	4	114	0.1	0.05	
CW6	02201	3/4	20	6	152	0.3	0.1	
CW8	02203	<sup>15</sup> /16	25	8	203	0.5	0.2	
CW10	02205	11/8	30	10	254	0.8	0.4	
CW12	02207	1 <sup>3</sup> /8	35	12	305	1.4	0.6	
CW15	02209	1 11/16	40	15	381	2.7	1.2	
CW18	02211	2 1/16	50	18	457	4.7	2.1	
CW24	02218	2 1/2	63	24	610	7.9	3.6	

#### **BLACKENED FINISH**

Catalog	Item	Capacity		Len	igth	We	Weight		
No.	Code	in-nom.	actual O.D. mm	in	mm	lbs	kg		
CWB6	02212	3/4	20	6	152	0.3	0.1		
CWB8	02213	<sup>15</sup> /16	25	8	203	0.5	0.2		
CWB10	02214	1 <sup>1</sup> /8	30	10	254	0.8	0.4		
CWB12	02215	1 3/8	35	12	305	1.4	0.6		
CWB15	02216	1 11/16	40	15	381	2.7	1.2		
CWB18	02217	2 <sup>1</sup> /16	50	18	457	4.7	2.1		



# Comfort Grip -Adjustable Wrenches

#### **FEATURES**

- For durability and hand comfort, REED uses a thick, long-lasting comfort grip coating.
- Design angle allows for close quarter work on hex nuts.
- Precision-ground jaw slides make for the smoothest action.
- Standard thumb adjustment for tightening the jaws.
- Comfort grip provides a more secure handhold.

Catalog	Item	Capacity		Length		Weight	
No.	Code	in-nom.	actual O.D. mm	in	mm	lbs	kg
△ CW6GRIP	02906	3/4	20	6	152	0.3	0.1
△ CW8GRIP	02908	<sup>15</sup> /16	25	8	203	0.5	0.2
△ CW10GRIP	02910	1 <sup>1</sup> /8	30	10	254	1.0	0.5
△ CW12GRIP	02912	1 3/8	35	12	305	1.5	0.7

These are comfort grips only, they are not made for electrical insulation.

# **Torque Wrenches** for Cast Iron Soil Pipe

# **FEATURES**

- Ratcheting action is fast and maximum torque is preset.
- Sturdy zinc body with steel components.
- Guaranteed accurate to ±10%.

Catalog	Catalog Item Hex		Toı	rque	Lei	ıgth	Weight	
No.	Code	Size	inch pounds	Newton meter	in	mm	lbs	kg
△ TW516	02298	5/16"	60	6.8	6	152	0.9	0.4
△ TW38	02300	3/8"	80	9.0	5.8	148	0.9	0.4



# **Square Drive Ratchet Wrenches**

# **FEATURES**


- Made to fit only one size of square part/bolt.
- Wrench both ratchets and reverses.
- Great for ratcheting line-up clamps for welding steel pipe and for other process piping needs.

#### **HEAVY-DUTY**

Catalog	Item		Handle	Handle	Length	Weight		
No.	Code	Śize	панине	in	mm	lbs	kg	
△ L16-1	02291	1"	Cast	16.4	420	4.4	2.0	
<sup>△</sup> L16-7/8	02292	7/8"	Cast	16.4	420	4.3	2.0	
△ RWR13/16	40383	<sup>13</sup> /16"	Cast	19.5	495	5.2	2.4	

# **VALUE LINE**

Catalog	Item		Handla	Handle	Length	Weight		
No.	Code	Śize	панине	in	mm	lbs	kg	
<sup>△</sup> L104-7/8	02671	7/8"	Stamped	16.4	420	2.5	1.1	
△ L104-1	02672	1"	Stamped	16.4	420	2.4	1.1	







# **Thru-Bolt™ Utility Socket Sets**

#### **FEATURES**

- Sets include a variety of standard hex sockets, one handle and a metal toolbox.
- Heavy-duty, cast handle with Quick Release™ feature.
- · Work fast for tightening or loosening nuts.

#### **STANDARD**

Catalog	Item	Handle	Sockets	We	ight
No.	Code	Hanute	Sucrets	lbs	kg
△ L511	02284	L500	<sup>7</sup> /8", <sup>15</sup> /16", 1 <sup>1</sup> /8", 1 <sup>1</sup> /4" and L25 corp stop key socket	6.8	3.1
△ L515	02285	L500	<sup>3</sup> / <sub>4</sub> ", <sup>7</sup> / <sub>8</sub> ", <sup>15</sup> / <sub>16</sub> ", 1 <sup>1</sup> / <sub>16</sub> ", 1 <sup>1</sup> / <sub>8</sub> ", 1 <sup>1</sup> / <sub>4</sub> " and L25 corp stop key socket	8.9	4.0
△ L514	02286	L564	<sup>3</sup> / <sub>4</sub> ", <sup>7</sup> / <sub>8</sub> ", <sup>15</sup> / <sub>16</sub> ", <sup>1 1</sup> / <sub>16</sub> ", <sup>1 1</sup> / <sub>8</sub> ", <sup>1 1</sup> / <sub>4</sub> " with adjustable angle handle	9.5	4.3

#### **METRIC**

Catalog	Item	Handle	Cankata	Weight		
No.	Code	панине	Sockets		kg	
△ L514M	02245	L564	19mm, 22mm, 24mm, 27mm, 30mm, 32mm with adjustable angle handle	9.5	4.3	
△ L515M	02246	L500	17mm, 19mm, 22mm, 24mm, 27mm, 30mm, 32mm	8.9	4.0	



# **INDIVIDUAL HEX SOCKETS - INCHES**

Catalog No.	△ L10	△ L12	△ L14	△ L15	△ L16	△ L17	△ L18	△ L20	△ L23	△ L24	△ L26
Item Code	02264	02265	02266	02267	02268	02269	02270	02271	02280	02282	02284
Hex Size	5/8"	3/4"	7/8"	<sup>15</sup> /16"	1"	1 <sup>1</sup> /6"	1 <sup>1</sup> /8"	1 <sup>1</sup> /4"	1 <sup>7</sup> /16"	1 <sup>1</sup> /2"	1 <sup>5</sup> /8"

# L564 features a Quick Release™ button along with an adjustable handle for hard-to-reach spots. L152 with L26 Directional Pawl

L500 and L17 on Service Saddle

METRIC

# **INDIVIDUAL HEX SOCKETS - METRIC**

Catalog No.	△ M17	△ M19	△ M22	△ M24	△ M27	△ M30	△ M32
Item Code	02274	02275	02276	02277	02278	02279	02280
Hex Size	17 mm	19 mm	22 mm	24 mm	27 mm	30 mm	32 mm

# **RATCHET WRENCH HANDLES (STANDARD AND METRIC)**

- Choose from malleable iron cast handles or lower cost, steel stamped handles.
- Quick Release<sup>TM</sup> socket retention permits fast socket changes.
- L564 features an adjustable handle for hard-to-reach spots.

Catalog	ltem		Socket	Handle	Length	Weight		
No.	Code	Handle	Retention	in	mm	lbs	kg	
△ L50	02258	Cast	Retaining Ring	11	280	1.5	0.7	
△ L51	02259	Cast	Retaining Ring	13	330	1.7	0.8	
△ L500	02260	Cast	Quick Release <sup>TM</sup>	13	330	1.7	0.8	
△ L150	02261	Stamped	Retaining Ring	11	280	1.4	0.6	
△ L151	02262	Stamped	Retaining Ring	13	330	1.7	0.8	
△ L564	02263	Cast & Adjustable	Quick Release <sup>TM</sup>	16	420	3.5	1.6	
△ L152	02670	Stamped	Retaining Ring	17	432	2.5	1.1	







REED Thru-Bolt™ ratchet handles and sockets substantially reduce the time required to tighten or remove nuts so assembly time and cost are cut considerably.

# **Extended Sockets**

#### **FEATURES**

- Extended length, impact grade sockets.
- Kits includes all socket sizes in a heavy-duty case.
- Zinc and black chromate finish holds up to heavy work.
- Six-point sockets for maximum contact area.

Catalog	Item	W 6: / )		Weight		
No.	Code	Hex Size(s)	Length	lbs	kg	
EDS12	02622	3/4"	6 <sup>1</sup> /2"	1.5	0.7	
EDS14	02624	7/8"	6 <sup>1</sup> /2"	1.6	0.7	
EDS15	02625	<sup>15</sup> / <sub>16</sub> "	6 <sup>1</sup> /2"	1.6	0.7	
EDS17	02626	1 <sup>1</sup> /16"	6"	1.5	0.7	
EDS18	02628	1 <sup>1</sup> /8"	6"	1.5	0.7	
EDS20	02630	1 <sup>1</sup> /4"	6"	1.5	0.7	
EDSK6	02645	<sup>3</sup> /4", <sup>7</sup> /8", <sup>15</sup> /16", 1 <sup>1</sup> /16", 1 <sup>1</sup> /8" and 1 <sup>1</sup> /4"	See Chart	9.7	4.4	

## **ACCESSORY**

Catalog No.	Item Code	Description	Handle Length		Overall Length		Weight					
	Code		in	mm	in	mm	lbs	kg				
SCFR	40208	<sup>1</sup> /2" male square drive wrench	13	330	15	381	1.9	0.86				



Directional

Pawls

L4N1XP

# Thru-Bolt™ 4-in-1 Ratchet Wrenches

#### **FEATURES**

- Carry one wrench for all your jobs with four sockets on one wrench.
- Length and shape of handle yield maximum leverage.
- · Sockets are permanently mounted on the handle, meaning no loose sockets.
- Rugged grip handle construction for a secure hold.
- Sealed ratchets on workhorse L4N1XP provide best performance and extra protection for jobsite conditions.

Catalog	Item	Sockets	Application	Handle Length		Weight									
No.	No. Code Suckets		прризация	in	mm	lbs	kg								
		1 1/4" & 1 1/16"	Mechanical joints and restraints, repair clamps, service saddles		432	2.5	1.1								
∆ L4N1	02690	1 1/8" & 1 1/16"	Gas and water industry couplings, repair clamps, service saddles, flange bolts	17											
		1 <sup>1</sup> /8" & <sup>15</sup> /16"	Flange bolts, friction clamps, hydrant break flange and some bonnet bolts												
										1 1/4" & 1 1/16"	Mechanical joints and restraints, repair clamps, service saddles				
△ L4N1XP	02692	1 1/8" & 1 1/16"	Gas and water industry couplings, repair clamps, service saddles, flange bolts	17	432	2.1	1.0								
		1 <sup>1</sup> /8" & <sup>15</sup> /16"	Flange bolts, friction clamps, hydrant break flange and some bonnet bolts												











L4N1

LESS DIRT MORE WORK

Sealed Ratchet Area

Directional



# Thru-Bolt<sup>™</sup> 2-in-1 **Adjustable Ratchet Wrenches**

# **FEATURES**

- · Reversible, adjustable head with easy-to-use wing nut for positioning.
- Two socket sizes back-to-back give double use to the wrench.
- Head pivots and locks in 30 degree intervals.
- Adjustable head allows easy access to MJ bolts on the bottom of the pipe.

Catalog	Item Code	Sockets	Application	Handle Length		Weight	
No.		000010		in	mm	lbs	kg
△ L2N1ADJ	02695	11/4" & 11/16"	Mechanical joints and restraints, repair clamps, service saddles	17	432	2.3	1.1

# Thru-Bolt™ 2-in-1 Dual Socket Wrenches

# **FEATURES**

- Combines two popular socket sizes into one dual-head tool.
- Rugged construction of handle and ratchet mechanism.
- Thru-Bolt™ design works on nuts on any threaded length.
- Value line wrenches have colored-coded handles for quick recognition of wrench.

# **HEAVY-DUTY**

Catalog	Item	Sockets	Application		ıdle ıgth	We	ight
No.	Code	Cookoto	71,550,000,000	in	mm	lbs	kg
△ LHM2275	02225	<sup>3</sup> / <sub>4</sub> " & <sup>7</sup> / <sub>8</sub> " 19mm & 22mm	Hymax™ Reducer Couplings	13	330	2.2	1.0
△ L2017	02251	1 1/4" & 1 1/16"	Mechanical joints and restraints, repair clamps, service saddles	13	330	2.45	1.1
△ L1817	02252	1 <sup>1</sup> /8" & 1 <sup>1</sup> /16"	Gas and water industry couplings, repair clamps, service saddles, flange bolts	13	330	2.4	1.1
△ L1815	02253	1 <sup>1</sup> /8" & <sup>15</sup> /16"	Flange bolts, friction clamps, hydrant break flange and some bonnet bolts	13	330	2.3	1.0

#### **VALUE LINE**

	TALUL LIII	_						
Catalog		Item	Sockets	Application		ıdle ıgth	We	ight
	No.	Code	le Suckets Application		in	mm	lbs	kg
	△ LVDSSET	02930	LV1815, LV2017, LVHM2275	Kit contains LV1815, LV2017 & LVHM2275	-	-	8.9	4.0
	△ LV2017	02950	1 1/4" & 1 1/16"	Mechanical joints and restraints, repair clamps, service saddles - BLUE handle	13	330	2.4	1.1
	△ LV1815	02952	1 <sup>1</sup> /8" & <sup>15</sup> /16"	Flange bolts, friction clamps, hydrant break flange and some bonnet bolts - GREEN handle	13	330	2.5	1.1
	△ LVHM2275	02954	<sup>3</sup> / <sub>4</sub> " & <sup>7</sup> / <sub>8</sub> " 19mm & 22mm	HYMAX® Reducer Couplings - YELLOW handle	13	330	2.3	1.0





# **Basin Wrench**

#### **FEATURES**

- · Forged jaws are spring-loaded for one-hand ratcheting.
- Telescoping body extends for extra reach.

Catalog	Item	Pipe Capacity		Le	ngth	Weight		
No.	Code	in-nom.	actual O.D. mm	in	mm	lbs	kg	
BW125	11601	3/8 - 1 1/4	10 - 30	10 - 17	250 - 425	1.8	0.8	



# **One Hand Wrenches**

#### **FEATURES**

- The original and still the best for working in tight places.
- Spring-loaded jaws quickly grip many shapes.
- · Saves time loosening nut due to ratchet action jaws; unlike a pipe wrench which cannot ratchet on a fitting.
- Ratchets for easy, one-hand operation.

Catalog	Item	Capacity-Fittings		Pipe Ca	Pipe Capacity		Length		ight
No.	Code	in	mm	in-nom.	actual O.D. mm	in	mm	lbs	kg
MW1 1/4*	02281	3/8 - 1 1/4	27 - 48	3/4 - 1 1/2	27 - 48	16	394	3.1	1.4
MW 3/4*	02289	1/8 - 3/4	17 - 33	3/8 - 1	17 - 33	11	267	1.2	0.5

<sup>\*</sup>EXCLUSIVE SIZES



# **Comfort Grip - One Hand Wrench**

#### **FEATURES**

- Special hand grip provides ergonomic advantages of higher torque and less hand fatigue.
- Saves time loosening nut due to ratchet action jaws; unlike a pipe wrench which cannot ratchet on a fitting.
- · Works like a pipe wrench and provides better grip than pliers due to the jaws and tooth direction.
- This REED wrench invention features strong, forged steel, one-piece handle.

Catalog	Item	Capacity-Fittings		Pipe Capacity		Length		Weight	
No.	Code	in	mm	in-nom.	actual O.D. mm	in	mm	lbs	kg
△ MW1 1/4GRIP*	02386	<sup>3</sup> /8 - 1 <sup>1</sup> / <sub>4</sub>	27 - 48	3/4 - 1 1/2	27 - 48	16	394	3.3	1.5

\*EXCLUSIVE SIZE

NOTE: These are comfort grips only. These grips are not made for electrical insulation.





EXCLUSIVE

VWALP1

A8V0

# **Operator's Wrench**

#### **FEATURES**

- Two tools in one: serves as a pipe wrench and a valve wheel wrench.
- Lightest operator's wrench available carry it all day long.
- Valve wheel wrench use protects hands from sharp burrs on valve wheels.

Catalog	Item	Pipe Ca	Pipe Capacity		Hook Opening		igth	Weight	
No.	Code	in-nom.	actual O.D. mm	in	mm	in	mm	lbs	kg
RF10	02121	<sup>1</sup> /8 - 1	10 - 33	5/8	16	10	254	1.2	0.5

# **Valve Packing Wrenches**

#### **FEATURES**

- Combination tool helps maintain valves without stripping the nuts or gouging the wheel rims.
- One end is an adjustable wrench while the other end provides leverage to turn valve wheels with up to 5/8" thick rims.
- Hook end fits O style valve wheels.
- Adjustable wrench end is great for hex nuts, including packing nuts on valve stems.

Catalog	Item	Pipe Capacity		Pipe Capacity Hook Opening		Length		Weight	
No.	Code	in-nom.	actual O.D. mm	in	mm	in	mm	lbs	kg
A8VO*	02808	<sup>15</sup> /16	25	5/8	16	8.4	213	0.6	0.3
A10VO*	02810	1 <sup>1</sup> /8	30	5/8	16	11	267	0.9	0.4
A12VO *	02812	1 3/8	35	5/8	16	12.4	315	1.5	0.7

\*EXCLUSIVE TOOL

in use

# **Valve Wheel Wrenches**

# **FEATURES**

- Valve wheel wrenches are the solution for handling hard-to-open valves.
- Protect valve wheels from damage and burrs by choosing an appropriate hook.
- Designed to apply torque needed for valve-turning, over long periods of time.
- VWALP1 and VWALP2 are made of low sparking aluminum.
- REED designs are safer for heavy use—bending gives warning of overload.

Catalog	Item	Style	Material	Hook Op	Ler	igth	Weight		
No.	Code	Style	Waterial	in	mm	in	mm	lbs	kg
VW0	02830	Double-end	Forged steel	1/2 & 21/32	13 & 17	8	203	1.0	0.5
VW1	02831	Single-end	Forged steel	1	25	15	381	2.4	1.1
VW2	02832	Single-end	Forged steel	1 5/16	33	22	559	4.8	2.2
VW3	02833	Single-end	Forged steel	2	51	27	686	11.4	5.2
VW10	02834	Double-end	Forged steel	11/16 & 1	18 & 25	10	254	1.6	0.7
VWALP1	02851	Single-end	Aluminum	1 3/8	35	14	356	2.2	1.0
VWALP2	02852	Single-end	Aluminum	1 <sup>3</sup> / <sub>4</sub>	44	18	457	4.0	1.8

**SECTION 7** / WRENCHES & SOCKETS

# **Smooth Jaw Wrenches**

#### **FEATURES**

- · Large capacity wrenches that will not mar chrome, brass or other fittings.
- · Smooth jaws are gentle on finished and visible surfaces.
- RCORP and RCORP3 are strong with forged steel construction.

Catalog	Item	Maximum Ac	tual Opening	Len	gth	Weight		
No.	Code	in	mm	in	mm	lbs	kg	
RCORP3	02117	4 1/2	114	18.6	473	5.0	2.3	
R110HEX	02111	2 <sup>5</sup> /8	67	10	254	1.6	0.7	
RSPUD	02112	2 <sup>5</sup> /8	67	11	279	2.6	1.2	
RCORP	02114	4 1/2	114	18	457	4.4	2.0	



# **Hydrant Wrenches**

#### **FEATURES**

- HW and HWB feature spanners for pin or lug style hose couplings up to 6 in..
- HWS45 hydrant wrench offers a spanner for the Storz® fitting and an integrated, adjustable pentagon socket for turning operating nuts.
- Forged steel HW head reduces weight yet keeps overall strength.

Catalog Item		Penta	Pentagon		Square			Weight	
No.	Code	in-nom.	actual O.D. mm	in-nom.	actual O.D. mm	in	mm	lbs	kg
HWB	02283	1 3/4	45	1 <sup>1</sup> /4	31	20	500	4.5	2.0
HW	02295	1 3/4	45	1 1/4	31	20	500	4.0	1.8
△ HWS45	02390	1 3/4	45	1 <sup>1</sup> /4	31	20.5	517	4.9	2.2



Solid bar stock handle on HW and HWB is both strong and knurled for more secure gripping for critical field applications.



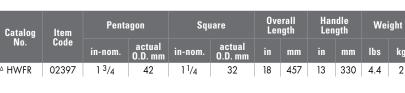
# **FEATURES**

- · Save valuable time with wrench's ratchet action and quick-adjusting socket.
- Adjustable, snug-fitting socket for tackling pentagon or square nuts.
- Socket adjusts quickly with the thumb screw feature.
- Heavy-duty construction.

Catalog	Item	Penta	Pentagon Square		Overall Length		Handle Length		Weight		
No.	Code	in-nom.	actual O.D. mm	in-nom.	actual O.D. mm	in	mm	in	mm	lbs	kg
△ HWFR	02397	1 3/4	42	1 <sup>1</sup> /4	32	18	457	13	330	4.4	2



Thumb





**HWFR** 

# INDUSTRIES SERVED



# FIRE & FABRICATION

State-of-the-art fire sprinkler tools and pipe fabrication products for the fire safety industry for industrial or commercial jobs.



# **GAS DISTRIBUTION**

Ideal for construction, maintenance, utility services or installation of pipe for transmission, distribution and service lines.



# **INDUSTRIAL / CONSTRUCTION**

Broad line of plumbing tools and specialty wrenches plus large diameter, proprietary pipe tools and vises for mechanical, electrical and general contractors.



# **OIL / GAS DRILLING & PIPELINE**

Large diameter, durable REED pipe tools are the perfect tool solutions for users in the oil and gas drilling and pipeline sectors.



# **PLUMBING / HVAC**

Full array of installation and repair tools for the professional plumbing industry for both commercial and residential projects.



# **PVF / INDUSTRIAL PROCESS PIPING**

Professional grade REED tools are on the forefront of pipe tools used for industrial process piping, with many unique solutions for those markets.



# **WATER / WASTEWATER**

REED has the waterworks tools that utility contractors, municipalities, water authorities and wastewater plants need to build and maintain efficient operations.









# Pump Stick® **Cordless Water Transfer Pump**

# **FEATURES**

- Battery operated pump transfers water at 15 gal. (57 lt.) per minute.
- Compatible with different battery brands by changing the battery adapter plate.
- Adapter plates fit 18V-20V lithium ion, slide style batteries for some popular brands.
- Rugged, contractor grade, impact-resistant glass filled polycarbonate parts and aluminum body for durability and strength.
- Water-resistant, sealed power switch for safety.
- Secure, magnetic hose connection provides fast, reliable link.
- · Quick change motor to lessen downtime.
- Multiple screen/filter options to suit the job.
- Ships with 6 inch, comfort grip handle.

Catalog	Item					
No.	Code			kg		
△CP15-38B	08140	CP15 Pump with 2 ft. Hose and CP15CRSCRN Coarse Screen, Base Model – add a Battery Adapter Plate to fit Operator's Battery	4.5	2.0		
△ CP15-38 *	08141	CP15 Pump Complete with 2 ft. Hose, 18V 4Ah Bosch* Battery & Charger in Case	12.0	5.5		
△CP15-38E	08144	CP15 Pump - Export Only	6.3	2.9		

<sup>\*</sup>Sold only in US and Canada, due to battery and charger.

#### **BATTERY ADAPTER PLATES**

Catalog No.	Item Code	Description
△ CPAPDEW	98140	Fits most DeWalt® 18V-20V slide style batteries
△ CPAPMIL	98141	Fits most Milwaukee® 18V slide style batteries
<sup>△</sup> CPAPMAK	98149	Fits most Makita® 18V slide style batteries
△ CPAPBOSCH	98139	Fits most Bosch® 18V slide style batteries

# **HOSES**

Catalog No.	Item Code	Description
CPHOSE2FT	98143	2 ft. (0.6 m) with magnetic connection
CPHOSE4FT	98144	4 ft. (1.2 m) with magnetic connection
CPHOSE7FT	98145	7 ft. (2.1 m) with magnetic connection
CP15COUP	98147	Hose Coupling with magnetic connection

# **SCREENS, STRAINERS & FILTERS**

Catalog No.	Item Code	Description	Contents
CP15MEDSCRN	98166	Medium Screen	3
CP15FINESCRN	98167	Fine Screen	3
CP15CRSCRN	98198	Coarse Screen	3
CP15FILTER	98168	Felt Filter, 100 Micron	2
CP15SCRFLTR	98190	Screen/Filter Assortment	Fine screen (1), medium screen (1), felt filter (1)
CPMSTR	98188	Marine Strainer, Stainless Steel	1
CPRCSTR	98189	Strainer with Domed Center	1

#### **ACCESSORIES**

Catalog	Item	Description	We	ight
No.	Code	Description		kg
CP15CASE	98193	CP15 Standard Case, Red	4.7	2.1
△ CP15LCASE	98194	CP15 Large Case, Red	9.0	4.1
△CP24HDLGRIP	98184	24" Handle with Grip	0.9	0.4
R5GBUCKET	01240	5-Gallon Bucket	2.1	1.0
△ CPSTAND	08145	Heavy-duty Stand for Hands-free Use	1.2	0.5

# **Mechanical Hot Tapping Machines**

#### **FEATURES**

- · Hot tap steel, copper, brass or aluminum pipe for installing branch connections from 3/4" to 4" valves.
- Pressure rated 300 psi for ambient temperatures or 15 psi for steam systems.
- · Eliminates the need to shut down, drain, cut, refit and refill piping systems.
- Watertight seal to allow drilling under pressure.
- Commercial and industrial applications.

Catalog	Item	Danninsia.	Value Ciae	Wei	ght
No.	Code	Description	Valve Size	lbs	kg
△ DM3MECH	08350	Kit for NPT with hole saws and arbor in storage case	3/4" - 4"	12.0	5.5
△ DM3MECHB	08351	Base model for NPT in storage case, no hole saws or arbor	3/4" - 4"	10.0	4.5
△ DM3MECHBSPT	08354	Kit for BSPT with hole saws, arbor in storage case	3/4" - 4"	12.0	5.5
△ DM3MECHBSPTB	08355	Base model for BSPT in storage case, no hole saws or arbor	3/4" - 4"	10.0	4.5

#### **DRILL BITS**

Catalog	Item	Docarintian	Ler	igth
No.	Code	Description	in	mm
HSPD	04561	1/4" Pilot Drill Bit	4.375	111.1
CRPD25	99129	<sup>1</sup> /4" Carbide-tipped Coupon Retaining Pilot Drill Bit	4.5	114.3

#### **BI-METAL HOLE SAW**

Catalog No.	Item Code	Description			
△ BMHS10	43500	<sup>5</sup> /8" diameter Hole Saw			
△ BMHS14	43501	<sup>7</sup> /8" diameter Hole Saw			
△ BMHS18	43502	1 <sup>1</sup> /8" diameter Hole Saw			
△ BMHS22	43503	1 <sup>3</sup> /8" diameter Hole Saw			
△ BMHS28	43504	1 <sup>3</sup> / <sub>4</sub> " diameter Hole Saw			
△ BMHS36	43505	2 <sup>1</sup> /4" diameter Hole Saw			
△ BMHS52	43506	3 <sup>1</sup> /4" diameter Hole Saw			

# DM3MECH tapping machine that is priced well for the market. Pipe fittings and valves not included.

# **Tubing Benders**

## **FEATURES**

- Used for bending steel, stainless steel, copper, aluminum and other metal tubing of bending temper.
- TB3456 covers four sizes with one tool.

Catalog	Item	Tube Cap		Weight		
No.	Code	Actual O.D. in	mm	Bend Radius	lbs	kg
△ TB3456 **	02742	<sup>3</sup> / <sub>16</sub> , <sup>1</sup> / <sub>4</sub> , <sup>5</sup> / <sub>16</sub> , <sup>3</sup> / <sub>8</sub>	5, 6.5, 7.9, 9.5	<sup>15</sup> /16	1.9	0.9
△ TB04	02745	1/4	-	9/16	1.0	0.5
△ TB06	02746	3/8	-	15/16	2.0	0.9
△ TB08	02747	1/2	-	1 <sup>1</sup> /2	3.5	1.6

<sup>\*1/4&</sup>quot; = 1/8" nominal, 3/8" = 1/4" nominal, 1/2" = 3/8" nominal



BMHS36

BMHS52

<sup>\*\*</sup> For annealed tubing



# **Stud Punch**

# **FEATURES**

- Gives fast punches for running wires or lines through metal studs without pre-drilling.
- Punches 20 gauge steel and thinner steel.
- · Aluminum head makes for lightweight tool.
- Handle design allows maximum leverage.

Catalog	Item	Punch	Size	Len	ıgth	We	ight
No.	Code	in	mm	in	mm	lbs	kg
△ STP710	06465	1 11/32	34.1	21	533.4	6.6	3.0

#### **PLASTIC GROMMETS**

Catalog	Item	Punch Size		Length		Weight	
No.	Code	in	mm	in	mm	lbs	kg
△ GR1.3	06475	1 11/32	34.1	1.8	44	0.9	0.4



# **Multi-Purpose Pipe Joiner**

#### **FEATURES**

- Join gasketed pipe up to 14" nominal diameter.
- · Works for PVC, ductile iron, clay tile, cast iron soil pipe and concrete pipe.

Catalog	Item	Сар	acity	We	ight
No.	Code	in-nom.	actual O.D. mm	lbs	kg
PJ414	08080	4 - 14	102 - 355	34.0	15.5

NOTE: Not for use with solvent cement joining of plastic pipe. Double wrap chain around PVC for best grip.

# **Torpedo Levels**

#### **FEATURES**

- Levels with pitch, level and plumb measurements.
- Magnetic base to sit flat and secure during leveling work.
- Choose model based on intended use.

Catalog			Description	We	ight	
No.	Code	Material	3126	Description	lbs	kg
LV9PLB	06213	Aluminum	0.7" x 1.3" x 9"	Plumbing Use	0.5	0.2
LV6WW	06214	Aluminum	0.7" x 1.25" x 6.5"	Waterworks Use	0.3	0.1



LV9PLB

# **Hack Saw & Blades**

#### **FEATURES**

- Bi-metal blades provide best performance on steel pipe.
- Tensioning knob for adjustments and quick blade changes.
- $\bullet$  Four permanent mounting pins permit both straight cutting and  $45^{\circ}$ angle for flush cutting.
- Room to store spares blades in frame.

Catalog	Catalog Item Description		Di. J.	Throat	Weight	
No.	Code	Description	Blade	Depth	lbs	kg
△ HK1228	04489	High Tension Hack Saw	Bi-Metal Blade	3 3/4	1.2	0.5

#### **BI-METAL BLADES**

Catalog	Item	Length/Width/Thickness		Teeth	Standard	Weight	
No.	Code	in-nom.	mm	per Inch	Pack	lbs	kg
△ BH18	04491	12 x <sup>1</sup> / <sub>2</sub> x 0.025	300 x 13 x 0.6	18	10	0.5	0.2
△ BH24	04492	$12 \times \frac{1}{2} \times 0.025$	300 x 13 x 0.6	24	10	0.5	0.2
△ BH32	04493	$12 \times \frac{1}{2} \times 0.025$	300 x 13 x 0.6	32	10	0.5	0.2

NOTE: Coarse teeth (less teeth per inch) are to be used for softer materials like aluminum, brass or low carbon steels. The larger spaces between teeth keep them from clogging with metal fragments. Finer teeth are to be used on tougher or slightly harder materials like alloy, tool steels and some stainless steels.



# **Water Pump Pliers**

## **FEATURES**

- Designed for one-hand operation.
- Built-in stop prevents hand injuries.
- Angle nose, slip-joint plier style with parallel handles.
- With parallel handles.
- Zinc plating inhibits corrosion.

Catalog No.	Item Code	Pipe Capacity		Length		Weight	
		in-nom.	actual O.D. mm	in	mm	lbs	kg
△ WPP10	02650	2" pipe, 1 <sup>1</sup> /2" slip nuts	63	10	255	0.9	0.4



BH18

# **Positive Grip Pliers**

#### **FEATURES**

- Offset head design reaches into tight areas and allows for better leverage.
- Top and bottom jaw "v" shape permits pliers to grip a wide variety of shapes.
- · Superior fastener surpasses traditional nut and bolt tightness issues.
- Pliers offer seven groove positions.

Catalog No.	Item Code	Pipe Capacity		Length		Weight	
		in-nom.	actual O.D. mm	in	mm	lbs	kg
△ PGP10	02655	1	35	9.5	245	0.7	0.3
△ PGP12	02656	2	63	12	300	1.5	0.7





# **Threaded Rod Cutters**

#### **FEATURES**

- Mounting holes/slots in lower handle provide a permanent mounting option.
- Heat-treated dies for durability.
- Fit the most common threaded rods found in the United States which are  $\frac{1}{4}$  - 20 UNC,  $\frac{5}{16}$  - 18 UNC,  $\frac{3}{8}$  - 16 UNC,  $\frac{1}{2}$  - 13 UNC.
- Comfort grip on upper handle.

Catalog	Item	Burning	Weight	
No. Code		Description		kg
△ TRC1S	04760	Ships with $^{3}/_{8}$ " dies; purchase other dies to cut $^{5}/_{16}$ " or $^{1}/_{4}$ " threaded rod also	9	4.1
△ TRC2D	04761	Ships with dies for $1/2$ " and $3/8$ " threaded rod	16	7.3

	Item	Description		Weight	
	Code			kg	
TRCD1/4	04765	<sup>1</sup> /4" die set	0.2	0.1	
TRCD3/8	04767	<sup>3</sup> /8" die set	0.2	0.1	
TRCD1/2	04768	<sup>1</sup> /2" die set (fits TRC2D only)	0.3	0.1	





PIPE TOOLS & VISES SINCE 1896

# **DISTRIBUTION**

REED sells to the professional trades only through traditional distributors as good distributors add value in these important ways:



Local stock can save the day and REED's extensive distributor network supplies tools where and when contractors need them.



Distributors provide problem-solving efforts such as product recommendations, order expediting and replacement part identification.



Distributors also can arrange site visits by REED representatives for tool demonstrations and jobsite solutions.



Even REED online retailers have brick & mortar stores and are authorized REED distributors. All REED products are marketed through traditional distributors.

A REED tool sale isn't successfully concluded unless the transaction is smooth and the customer is completely satisfied. Contact us to find distributors in your area.



# REQUEST A TOOL DEMONSTRATION OR CONSULTATION

Email: reedsales@reedmfgco.com

Phone: 800.666.3691 or +1 814.452.3691


Online: click on SALES CONTACTS at www.reedmfgco.com











# TRADITIONAL VALUES, CUTTING EDGE SOLUTIONS

1425 West 8th Street Erie, Pennsylvania 16502 USA reedsales@reedmfgco.com • Phone: 800.666.3691 or +1 814.452.3691